



Q1/2014 Results

Analyst and Investor Conference Call

Highlights Q1/2014 Results Presentation

- Q1/2014 saw an improvement of business activity in Xetra and Clearstream as well as continued growth in new products with dividend and KOSPI derivatives hitting record levels
- Net revenue increased 6 percent to €514.2 million driven by improvement of business activity and full consolidation of EEX as per 1 January 2014; net revenue increase w/o consolidation: +2%
- Adjusted EBIT increased 5 percent to €271.6 million and adjusted EPS is up 9 percent to €1.00; adjusted earnings exclude one-off gain of €62.7 million from Direct Edge/BATS merger
- Continued strong cash flow generation allows for attractive distribution: stable dividend of €2.10 per share for 2013 proposed to AGM on 15 May 2014
- Deutsche Börse is uniquely positioned to benefit from customer focus on risk, collateral and liquidity management; business model is serving as the global role model
- Significant progress has been made with regards to infrastructure (e.g. derivatives trading and clearing) and structural growth initiatives (e.g. OTC clearing, collateral management, Asia)

Q1/2014 – Development Of Group And Segmental Financials

Group

Net revenue

€514.2 million (+6%)

Net interest income

€8.4 million (+2%)

Operating costs¹

€243.4 million (+6%)

EBIT^{1,2}

€271.6 million (+5%)

Tax rate^{1,2}

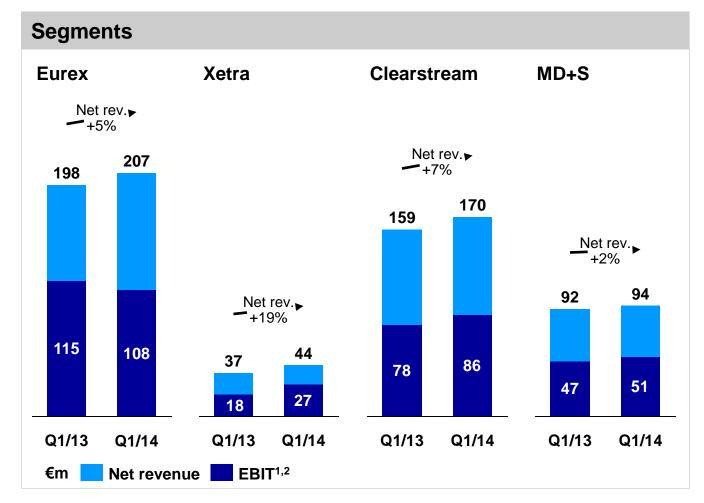
26% (stable)

Net income^{1,2}

€184.7 million (+9%)

Earnings per share^{1,2}

€1.00 (+9%)

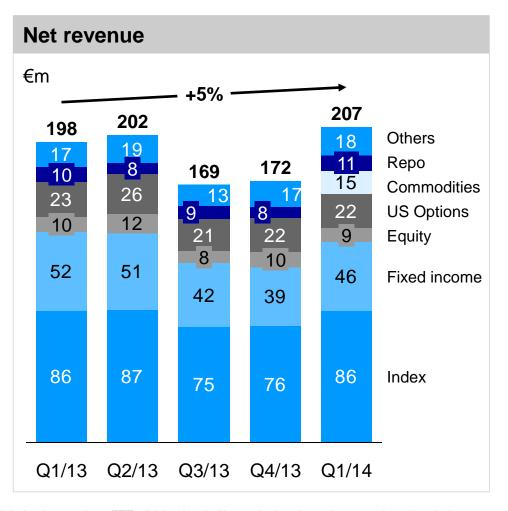


¹⁾ Adjusted for costs for efficiency programs and merger related costs (Q1/2013: €65.8m; Q1/2014: 4.4)

²⁾ Adjusted for one-off gain of €62.7m relating to Direct Edge and BATS merger booked in the result from equity investments in the Eurex segment

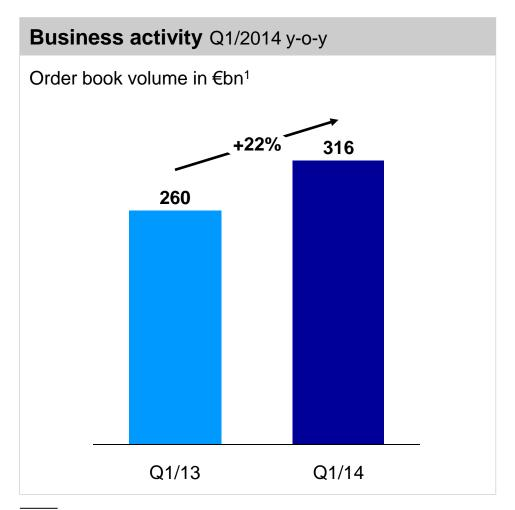
Q1/2014 – Eurex

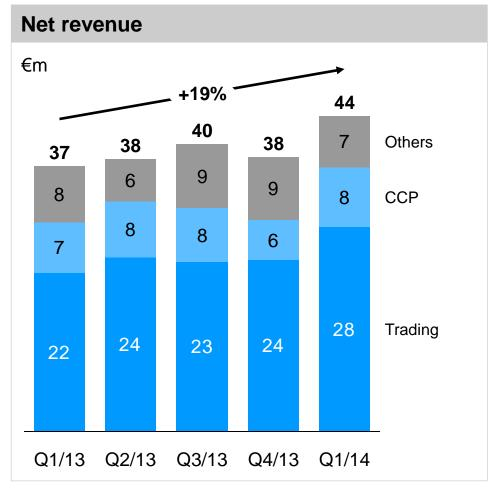
Business activity Q1/2014 y-o-y							
Financial derivatives (traded contracts in m)							
US Options	162.5	3%					
Equity	67.7	-18%					
Fixed income	127.0	-12%					
Index	178.5	5%					
Total ¹	541.1	-3%					
Commodities (volum	ne in TWh/ tC	CO2)					
Power	350.3	5%					
Gas	121.7	1179	%				
Emissions	223.6	14%					
Repo (outstandings in € bn)							
Total volume	216.7	5%					



¹⁾ The total shown does not equal the sum of the individual figures as it includes other traded derivatives such as ETF, dividend, volatility, agricultural, precious metals and emission derivatives

Q1/2014 - Xetra

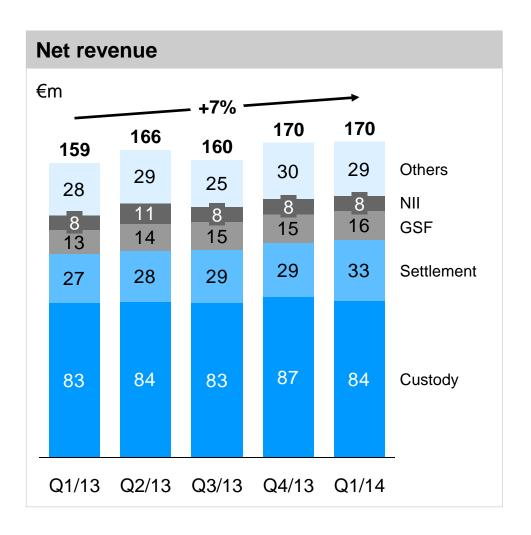




¹⁾ Electronic Xetra trading

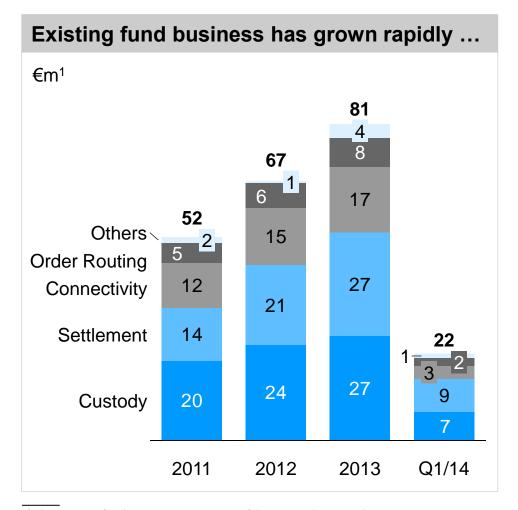
Q1/2014 - Clearstream


Business activity Q1/2014 y-o-y					
€12.0tr	6%				
33.1m	9%				
€580.0bn	3%				
€10.0bn	5%				
	€12.0tr 33.1m €580.0bn				



¹⁾ Adjusted for balances restricted by relevant EU and US sanction programs

Clearstream – Citco Transaction Extends Clearstream's Fund Offering Significantly And Creates Leading Fund Infrastructure





6

- Clearstream plans to acquire Citco's hedge fund custody infrastructure based in Ireland for a middouble-digit million Euro amount
- With the transaction Clearstream benefits immediately from Citco's hedge fund industry knowledge and related IT capabilities
- Single and standardised entry point for all fund transactions to be introduced in under two years
- Transaction is expected to close in H2/2014; one-off costs of around €10 million in 2014 expected; additional net revenue of around €25 million per annum based on 2013 numbers

¹⁾ Investment fund net revenue are part of the respective reporting category

Q1/2014 - Market Data + Services

Business activity Q1/2014 y-o-y

Trading signals

Distribution of derivatives and cash real-time data:

Data subscriptions

~408.000

-1%

Indices

Calculation/ distribution of indices through STOXX:

ETF AuM on DAX and STOXX

~€80bn

13%

Connectivity

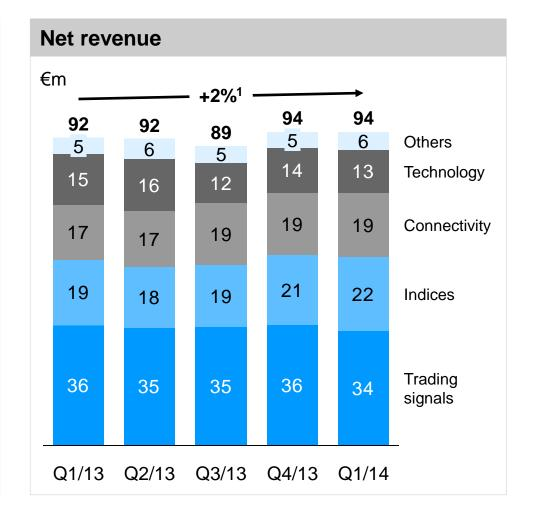
Connectivity of participants (Eurex, Xetra, EEX)

Technology

 Development and operation of IT infrastructure for external customers (e.g. Vienna, Dublin, DWP)

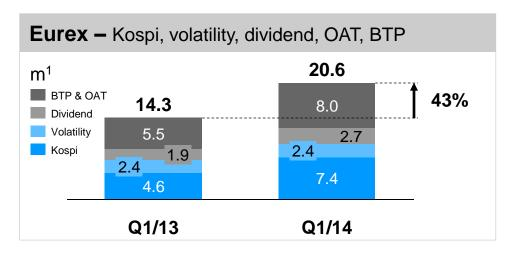
Others

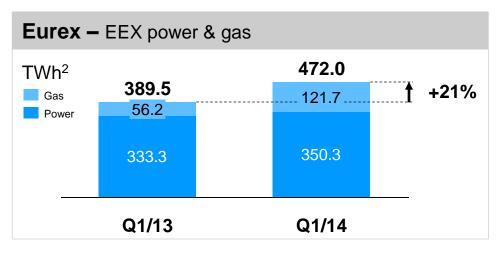
• E.g. back office data distribution

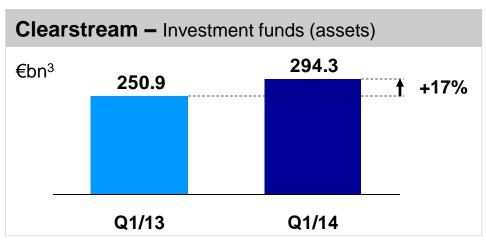


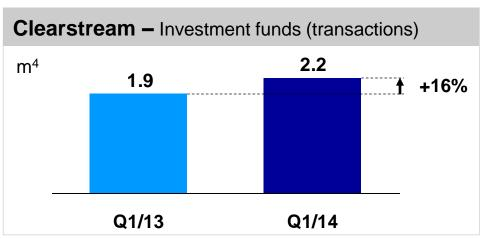
¹⁾ Not adjusted for consolidation effects

Q1/2014 – Product Initiatives Continue To Build Traction









¹⁾ Traded contracts

Power derivatives traded on European Energy Exchange (EEX), gas traded on PEGAS (joint venture of EEX and Powernext)

³⁾ Assets under custody in investment funds (part of total reported assets)

⁴⁾ Settlement transactions in investment funds (part of total reported transactions)

Overview Management Priorities

Growth strategy

- **Extend products and services to unregulated/ unsecured markets**
 - Expand Eurex's clearing/ risk management capabilities
 - Global roll-out of collateral and liquidity management services

2 Expand technological leadership

- Foster product, process and system innovation
- Combine market data and IT in one segment
- 3 Increase reach in new customer groups and growth regions
 - Expand customer reach
 - Partnerships and M&A

Effective cost management

- Cost discipline remains key priority
- Further efficiency gains targeted

Commitment to capital management

- Maintain strong credit rating profile
- Continue attractive capital management

Growth – EurexOTC Clear Service Offering Addresses Client Needs In New Regulatory Environment

Value proposition

Integrated full asset class offering

Best-in-class risk management

3 Portfolio risk management

Collateral management

Client asset protection

Description

Only fully integrated cross-asset class clearing house in Europe: market leadership in listed derivatives (equity & fixed income), attractive OTC offering and unique products like Euro GC Pooling under a single legal framework

Proven risk management based on leading risk model and real-time capabilities increase safety for clients

Unparalleled capital efficiencies through portfolio risk management, allowing cross-margining between listed and OTC products (netting efficiency of up to 70-80%)

Accepting a broad range of collateral allows for flexibility to manage and re-use collateral including access to central bank accounts and liquidity

Unique individual clearing model addresses buy-side requirements and provides for segregation, asset protection and portability of client positions and collateral Unique position to be successful in OTC clearing confirmed by strong support of selland buy-side firms:

- 32 clearing members including all major global sell-side banks connected
- 120 buy-side firms signed up for onboarding
- Open interest is starting to build
- EMIR authorization received in April 2014

Growth – Expansion Of Successful Collateral Management Services Under Global Liquidity Hub Initiatives



clearstream DEUTSCHE BÖRSE GROUP

Liquidity Hub GO

(Global Outsourcing)
Clearstream's strategic partnerships with
global infrastructure providers supporting
the identification, optimisation, and allocation
of domestic and international collateral

Liquidity Hub Connect

Clearstream's strategic partnerships with global custodians and agent banks supporting the identification, optimisation, and allocation of collateral

Liquidity Hub Select

Catering for the demand of buy side clients (in cooperation with Eurex)

Liquidity Hub Collect

Cooperation's with trading venues and electronic platforms

Exposure locations

- Automated CCP and OTC trade repository exposure management
- Automated markets exposure management
- Automated central bank money access

Value proposition:

Global Liquidity Hub initiatives address client needs in new regulatory environment (Basel III, Dodd Franck, EMIR):

- Estimated shortfall of bank funding of ~€3 trillion in Europe alone¹
- €2-5 trillion global shortfall in collateral due to OTC clearing requirement²
- Inefficiencies and fragmentation in collateral management are estimated to result in €4 billion cost for the industry³

- 1) Quantitative impact study of Basel Committee on Banking Supervision (December 2010)
- Celent study "Cracking the Trillion Dollar Collateral Optimization Question" (August 2012)
- 3) Accenture and Clearstream study "Collateral Management" (2011)

Growth – Deutsche Börse Group's Asian Growth Initiatives Are Based On Successful Expansion Of Business

	2007				
Sales revenue	<€50 million				
Staff	<30				
Representative offices	Hong Kong, Singapore, Tokyo				
Operations hub	-				
Regulatory registrations	-				
Partners	-				

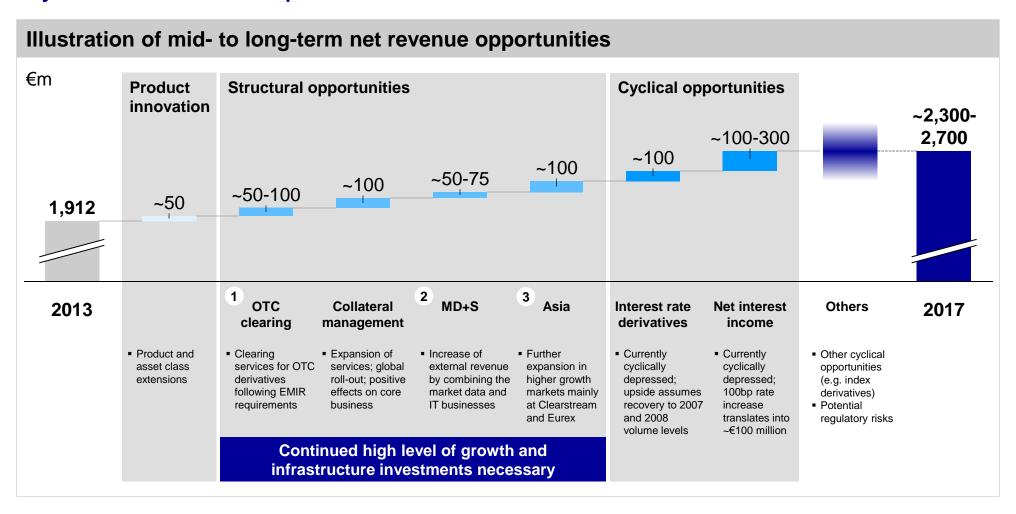
	2013					
	>€100 million					
	>110					
)	Beijing, Hong Kong, Singapore, Tokyo					
	Singapore					
	Banking license in Singapore					
	ASX, BSE, Hong Kong Monetary Authority, Korea Exchange, SGX, Standard Chartered, TAIFEX					

Current initiatives

- Build-up of clearing house for derivatives in Singapore
- Strategic cooperation with Bank of China to develop RMB market
- Cooperation with TAIFEX in derivatives strengthened by acquisition of 5% stake
- Progress in Clearstream's Liquidity Hub; ASX connected, SGX in pipeline for 2014
- Technology alliance with BSE now covers cash and derivatives
- Acquisition of majority stake in Singapore based Cleartrade to complement commodity offering
- MoU with SET to facilitate development of markets between Thailand and Germany
- Partnership with Shanghai Stock Exchange to distribute market data products in China

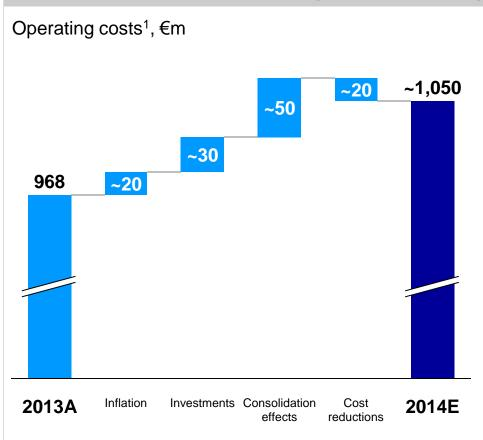
Objective: increase revenue with Asian clients or products by €100 million by 2017

Growth – Substantial Incremental Revenue From Structural And Cyclical Drivers Expected



Cost Management – Details On 2014 Operating Cost Guidance

Transition from 2013 operating costs to 2014 guidance



Cost guidance 2014

For 2014 Deutsche Börse plans with operating costs of around €1,050 million, excluding extraordinary items such as efficiency programs and merger related costs (~€30 million; up from ~€20 million due to Citco transaction announced in April 2014)

Transition 2013 to 2014

- Inflation of "business as usual" costs (staff and other expenses items): ~+€20 million
- Further increase of investments in growth and infrastructure (mainly in Asia): ~+€30 million
- Consolidation of EEX on 1 January 2014 and Scoach on 1 July 2013: ~+€50 million (against ~€55 million additional net revenue)
- Cost reductions as part of the €70 million program running from 2013 to 2016: ~-€20 million

¹⁾ Adjusted for extraordinary items

Capital Management – Strong Cash Flow Generation Allows For Strong Rating Profile <u>And</u> Attractive Distribution Policy

Strong cash flow, balance sheet and rating

Strong balance sheet

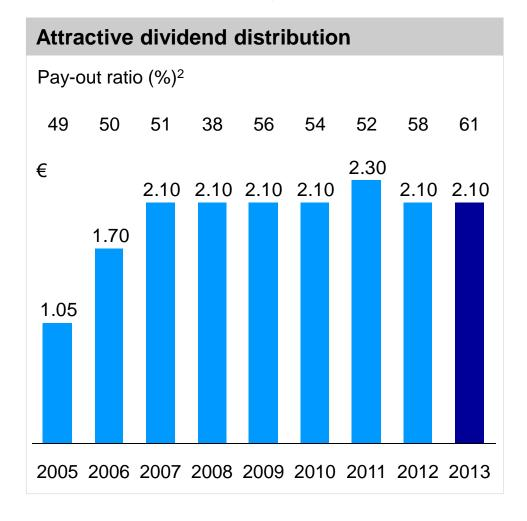
- Due to favorable refinancing interest coverage ratio has improved to 28.4 in Q1/14 (2013: 20.1)
- Gross debt to EBITDA ratio reached 1.3 in Q1/14 (2013: 1.5)
- Solvency ratios in 2013 for Clearstream 25 (2012: 23) and Eurex Clearing 26 (2012: 15)

Strong rating profile

- Clearstream: AA (stable)
- Deutsche Börse AG: AA (negative outlook)

Strong operating cash flow¹

€797 million in 2013 (2012: €726 million)



¹⁾ Adjusted for CCP positions

²⁾ Adjusted for extraordinary items

Annual General Meeting On 15 May 2014 – Agenda Items

Ag	enda item	Voting recommendation			
1	Presentation of the adopted and approved annual and consolidated annual financial statements	No resolution required			
2	Appropriation of unappropriated surplus → dividend of €2.10 per share	Yes			
3	Resolution to approve the acts of the members of the Executive Board	Yes			
4	Resolution to approve the acts of the members of the Supervisory Board	Yes			
5	Resolution on the authorisation to issue convertible bonds and/or warrant-linked bonds and to exclude pre-emptive subscription rights → introduces an additional potential financing alternative	Yes			
6	Amendment of section 9 of the Articles of Incorporation → reduction of size of Supervisory Boar from 18 to 12 members (from AGM 2015 onwards)	rd Yes			
7	Amendment of section 20 of the Articles of Incorporation → introduces potential for non-cash distributions (subject to a separate AGM decision)	Yes			
8	Appointment of the auditor and Group auditor for financial year 2014	Yes			
International proxy advisors Glass Lewis and ISS recommend to vote in favor of ALL agenda items					

Annual General Meeting On 15 May 2014 – Voting Process

Voting process

- Custodians must submit the notification to register shares for participation in the AGM to the German receiving agent (ADEUS Aktienregister-Service-GmbH) no later than Thursday, 8 May 2014. Please ensure that voting instructions are submitted to your respective custodian(s) prior to their internal cut-off date.
- The right to attend and vote is based on the shareholding evidenced by entry in the Company's share register as of the date of the AGM. This shareholding will correspond to the number of shares registered at the end of the closing date of the notification period. Therefore, the **technical record date is the end of 8 May 2014**.
- Shares are not blocked as a result of a direct entry in the share register on the technical record date. The shareholders retain unrestricted rights of disposal over their shares even during the direct entry period. The German sub-custodian banks optimized their processes to avoid any settlement conflicts and established solutions that do not require share blocking.
- The dividend entitlement date is the AGM date (15 May 2014).
- For questions on the procedures for voting at the AGM please contact:

D.F. King UK Andrea Bischoff Tel.: +44 207 920 9724 Fax: +44 207 588 7300 abischoff@dfking.com D.F. King US Gordon Algernon Tel.: +1 212 493 6933 Fax: +1 212 809 8839 galgernon@dfking.com

ADEUS Germany

Helmuth Wendel Tel.: +49-69-2562 7043; helmuth.wendel@adeus.com Sandra Scherer Tel.: +49-69-2562 70 56; sandra.scherer@adeus.com Petra Demmel: Tel.: +49-89-3800 13716; petra.demmel@adeus.com

Appendix

Income Statement – Group Level Adjusted

	Quarter ended 31 March 2014	Quarter ended 31 March 2013
Sales revenue	589.9	541.2
Net interest income from banking business	8.4	8.2
Other operating income	3.2	5.2
Total revenue	601.4	554.6
Volume-related costs	-87.2	-70.3
Net revenue (total revenue less volume-related costs)	514.2	484.3
Staff costs	-109.0	-102.5
Depreciation, amortization and impairment losses	-29.2	-27.4
Other operating expenses	-105.2	-99.6
Operating costs ¹	-243.4	-229.5
Result from equity investments ²	0.8	3.0
Earnings before interest and tax (EBIT)	271.6	257.8
Financial income	3.2	1.1
Financial expense	-14.1	-24.3
Earnings before tax (EBT)	260.7	234.6
Income tax expense	-67.7	-61.0
Net profit for the period	193.0	173.6
thereof shareholders of parent company (net income for the period)	184.7	169.9
thereof non-controlling interests	8.3	3.7
Earnings per share (basic) (€)	1.00	0.92

¹⁾ Adjusted for costs for efficiency programs and merger related costs (Q1/2013: €65.8m, Q1/2014: €4.4m)

²⁾ Adjusted for one-off gain of €62.7m relating to Direct Edge and BATS merger booked in the Eurex segment

Income Statement - Segmental Level Adjusted

	Eurex		Xetra		Clearstream		Market Data + So	ervices
	Q1/2014	Q1/2013	Q1/2014	Q1/2013	Q1/2014	Q1/2013	Q1/2014	Q1/2013
Sales revenue ¹	244.5	222.2	50.3	40.4	202.7	187.6	102.0	99.3
Net interest income from banking business	0.0	0.0	0.0	0.0	8.4	8.2	0.0	0.0
Other operating income ¹	2.6	3.3	1.9	2.4	1.1	1.8	0.8	0.9
Total revenue ¹	247.1	225.5	52.2	42.8	212.2	197.6	102.8	100.2
Volume-related costs ¹	-39.9	-28.0	-8.7	-6.2	-42.3	-38.9	-9.2	-8.7
Net revenue ¹	207.2	197.5	43.5	36.6	169.9	158.7	93.6	91.5
Operating costs ²	-100.0	-84.0	-16.7	-19.7	-83.7	-81.0	-43.0	-44.8
Result from equity investments ³	0.5	1.6	0.3	1.5	-0.1	-0.1	0.1	0.0
Earnings before interest and tax (EBIT)	107.7	115.1	27.1	18.4	86.1	77.6	50.7	46.7

¹⁾ Includes internal items

²⁾ Adjusted for costs for efficiency programs and merger related costs

³⁾ Adjusted for one-off gain of €62.7m relating to Direct Edge and BATS merger booked in the Eurex segment

Financial Calendar And Contact Details

Financial calendar

15 May 2014 Annual General Meeting

3 Jun 2014 Investor Day 2014, London

24 Jul 2014 Interim report Q2/2014

25 Jul 2014 Conference call Q2/2014

27 Oct 2014 Interim report Q3/2014

28 Oct 2014 Conference call Q3/2014

Contact details

Deutsche Börse AG

Investor Relations

Mergenthalerallee 61

65760 Eschborn

Germany

Phone: +49-(0) 69-2 11-1 24 33

Fax: +49-(0) 69-2 11-1 46 08

E-Mail: ir@deutsche-boerse.com

www.deutsche-boerse.com/ir_e



Q1/2014 Results

Disclaimer

Cautionary note with regard to forward-looking statements: This document contains forward-looking statements and statements of future expectations that reflect management's current views and assumptions with respect to future events. Such statements are subject to known and unknown risks and uncertainties that could cause actual results, performance or events to differ materially from those expressed or implied and that are beyond Deutsche Börse AG's ability to control or estimate precisely. In addition to statements which are forward-looking by reason of context, the words 'may, will, should, expects, plans, intends, anticipates, believes, estimates, predicts, potential, or continue' and similar expressions identify forward-looking statements. Actual results, performance or events may differ materially from those statements due to, without limitation, (i) general economic conditions, (ii) future performance of financial markets, (iii) interest rate levels (iv) currency exchange rates (v) the behaviour of other market participants (vi) general competitive factors (vii) changes in laws and regulations (viii) changes in the policies of central banks, governmental regulators and/or (foreign) governments (ix) the ability to successfully integrate acquired and merged businesses and achieve anticipated synergies (x) reorganization measures, in each case on a local, national, regional and/or global basis. Deutsche Börse AG does not assume any obligation and does not intend to update any forward-looking statements to reflect events or circumstances after the date of these materials.

No obligation to update information: Deutsche Börse AG does not assume any obligation and does not intend to update any information contained herein.

No investment advice: This presentation is for information only and shall not constitute investment advice. It is not intended for solicitation purposes but only for use as general information.

All descriptions, examples and calculations contained in this presentation are for illustrative purposes only.

© Deutsche Börse AG 2014. All rights reserved.