Deutsche Börse Group

# Annual report 2023

Excerpt: Combined management report

# Combined, management report

- 18 Deutsche Börse: Fundamental information about the Group
- 22 Strategy and steering parameters
- 27 Economic situation
- 44 Non-financial declaration
- 64 Risk report
- 83 Report on opportunities
- 88 Report on expected developments
- 90 Report on post-balance sheet date events
- 91 Corporate governance statement
- 115 Deutsche Börse AG
  - (notes based on HGB)
- 120 Takeover-related disclosures

#### Combined management report

Deutsche Börse:

- Fundamental information about the Group
- About this report
- Business operations and Group structure
- Management
- Organisational structure
- Corporate purpose and value creation
- process
- Strategy and steering parameters
- Economic situation
- Non-financial declaration
- Risk report
- Report on opportunities
- Report on expected developments
- Report on post-balance sheet date events
- Corporate governance statement
- Deutsche Börse AG
- (disclosures based on HGB)
- Takeover-related disclosures

#### Consolidated financial statements/notes

Remuneration report

Further information

# Deutsche Börse: Fundamental information about the Group

Deutsche Börse Group is one of the largest providers of market infrastructure in the world. We provide our clients with a broad spectrum of products and services along the value chain of financial market transactions. Securities, derivatives, commodities, currencies and digital assets are traded on our platforms.

## About this report

This combined management report covers both Deutsche Börse Group and Deutsche Börse AG. The combined management report also includes the combined non-financial declaration. It meets the requirements of HGB (German Commercial Code) and Deutscher Rechnungslegungs Standard Nr. 20 (DRS 20, German Accounting Standard No. 20). The information about our net assets, financial position and result of operations is based on the requirements of International Financial Reporting Standards (IFRS), and if applicable, German commercial law (HGB) and German Financial Reporting Standards (DRS). The contents of the combined non-financial declaration are subject to PwC's audit.

## Business operations and Group structure

Deutsche Börse AG was established in 1992 and is a global company based in Frankfurt/Main, Germany. It is the parent company of Deutsche Börse Group. Altogether we have over 14,000 employees from 131 nations working at 56 sites.

As one of the largest providers of capital market infrastructure worldwide, we offer our clients a broad range of products and services along the value chain of financial market transactions. Our offering ranges from portfolio management software, analytics solutions, the ESG business and index development, via services for trading, clearing and settling orders through to custody services

for securities and funds, and liquidity and collateral management services. We also develop and operate the IT systems and platforms that support all these processes. In addition to securities, our platforms are also used to trade derivatives, commodities, foreign exchange and digital assets.

Our business takes place in four segments: Investment Management Solutions, Trading & Clearing, Fund Services and Securities Services. This structure is used for the internal Group controlling and forms the basis for our financial reporting. The new segment Investment Management Solutions was introduced in the fourth quarter 2023 to reflect the growing importance of the buy-side as a customer group for the Group. It includes the SimCorp business, as well as the activities of ISS, STOXX and Axioma that were previously pooled in the Data & Analytics segment.

For further details we refer to the segment reporting in the section "Results of operations".

Deutsche Börse Group's full group of consolidated entities is set out in note 34 to the consolidated financial statements. You can find a complete list of our trademark rights on our homepage.

#### Combined management report

#### Deutsche Börse:

- Fundamental information about the Group About this report
- Business operations and Group structure

#### Management

Organisational structure Corporate purpose and value creation process Strategy and steering parameters Economic situation Non-financial declaration Risk report Report on opportunities Report on opportunities Report on expected developments Report on post-balance sheet date events Corporate governance statement Deutsche Börse AG (disclosures based on HGB) Takeover-related disclosures

Consolidated financial statements/notes

Remuneration report

Further information

## Management

The governing bodies of Deutsche Börse AG, which is a German stock corporation, are the Annual General Meeting, the Supervisory Board and the Executive Board, each of which has its own areas of responsibility.

The Annual General Meeting rules on the appropriation of distributable profit, appoints the shareholder representatives on the Supervisory Board and discharges the Executive Board and the Supervisory Board of liability. In addition, it rules on equity issuance and other matters governed by the Aktiengesetz (AktG, German Stock Corporation Act).

The Supervisory Board appoints, supervises, and advises the members of the Executive Board, and is involved directly in decisions of fundamental importance to the Group. Additionally, it approves the annual financial statements as well as the consolidated financial statements prepared by the Executive Board. Members of the Supervisory Board are appointed for a period of three years, although the Annual General Meeting may determine a shorter term of office when electing members. The composition of the Supervisory Board is governed by the provisions of the German Co-determination Act (Mitbestimmungsgesetz). It is made up of eight shareholder representatives and eight employee representatives. Further details are provided in the "Corporate governance statement".

The Executive Board is responsible for the management of the company, whereby the Chief Executive Officer (CEO) coordinates the activities of the Executive Board members. In the 2023 financial year, the Executive Board of Deutsche Börse AG comprised six members. The remuneration system and the remuneration paid to individual members are explained in more detail in the "Remuneration report".

Combined management report

About this report

Organisational structure

Strategy and steering parameters

Report on expected developments Report on post-balance sheet date events

Corporate governance statement

(disclosures based on HGB) Takeover-related disclosures

Management

process

Economic situation Non-financial declaration

Report on opportunities

Deutsche Börse AG

Risk report

Fundamental information about the Group

Business operations and Group structure

Corporate purpose and value creation

Deutsche Börse:

## Organisational structure

Our organisation is divided into six Executive Board areas as follows:

## Leadership structure

| Executive Board   |   |  |  |   |  |
|---|---|--|--|---|--|
| CEO<br>Dr T. Weimer   | CFO<br>G. Pottmeyer   | Trading & Clearing<br>Dr T. Book   | Pre- & Post-Trading<br>Dr S. Leithner  | Governance,<br>People & Culture<br>H. Eckert  | CIO/COO<br>Dr C. Böhm  |
| <ul> <li>Group Strategy/Mergers &amp;<br/>Acquisitions/Chief of Staff</li> <li>Group Communications &amp;<br/>Marketing</li> <li>Group Regulatory Strategy</li> <li>Group Audit</li> <li>Group Legal</li> </ul> | <ul> <li>Financial Accounting &amp;<br/>Controlling</li> <li>Investor Relations</li> <li>Treasury</li> <li>Chief Risk Officer</li> <li>Purchasing &amp; Facility<br/>Management</li> <li>Group Tax</li> </ul> | <ul> <li>Derivatives Markets Trading</li> <li>Clearing</li> <li>Business Analytics &amp; Strategy</li> <li>FX/360T</li> <li>European Energy Exchange<br/>(EEX)</li> <li>Market Data + Services</li> <li>Cash Market</li> </ul> | <ul> <li>Clearstream Securities Services</li> <li>Clearstream Fund Services</li> <li>Investment Management<br/>Solutions</li> <li>SimCorp Axioma</li> <li>ISS STOXX</li> </ul> | <ul> <li>Chief Compliance Officer</li> <li>HR Global Business Partner</li> <li>People Strategy &amp; Initiatives</li> <li>HR Global Services</li> <li>Governance &amp; Organizational<br/>Services</li> </ul> | <ul> <li>Derivatives &amp; Cash Trading</li> <li>Clearing and Risk IT</li> <li>Group Security</li> <li>Corporate IT</li> <li>Chief Technology Officer</li> <li>Post Trade IT</li> <li>IT Strategy/Chief of Staff</li> <li>IT Governance, Risk and</li> </ul> |

#### Consolidated financial statements/notes

Remuneration report

Further information

#### Combined management report

#### Deutsche Börse:

#### Fundamental information about the Group

- About this report
- Business operations and Group structure
- Management
- Organisational structure

#### Corporate purpose and value creation

#### process

- Strategy and steering parameters
- Economic situation
- Non-financial declaration
- Risk report
- Report on opportunities
- Report on expected developments
- Report on post-balance sheet date events
- Corporate governance statement
- Deutsche Börse AG
- (disclosures based on HGB)
- Takeover-related disclosures

#### Consolidated financial statements/notes

Remuneration report

Further information

## Corporate purpose and value creation process

Our purpose is "We at Deutsche Börse create trust in the markets of today and tomorrow". Trust is essential for functioning markets and sustainable economies. We provide fair and transparent, reliable and stable infrastructures that ensure safe and efficient capital markets around the globe.

## Our value creation process





According to the terminology used by the International Integrated Reporting Council (IIRC), we essentially need four capitals (input factors) to implement our business model. We deploy these capitals within a binding regulatory framework: intellectual capital, human capital, financial capital and partnerships. They enable us to create value with our business model. The impact that we have with our business model can be thought of in the following four outcome dimensions:

**Economic situation:** As a fast-growing company we create financial value, substance and returns on which our investors, employees, customers and society can build.

**Employees:** As an employer, we take wide-ranging measures to enable our employees to fully realize their development potential. We also work to boost the satisfaction of our employees and their loyalty to our Group. All this helps to build our employer brand, which is the main reason why talented people choose us.

**Customers and markets:** Our products and services contribute to increase transparency for market participants and to enable them to price in and integrate market developments, changes and transformations. In this way we enable our customers and market participants to make better-informed decisions.

**Social environment:** Our value creation also goes far beyond the areas of direct concern to us as a company. We thus focus on the environment and human rights aspects of our supply chain and are involved in initiatives to strengthen the local financial industry.

#### Combined management report

Deutsche Börse:

Fundamental information about the Group

#### Strategy and steering parameters

- Economic situation
- Non-financial declaration
- Risk report
- Report on opportunities
- Report on expected developments
- Report on post-balance sheet date events
- Corporate governance statement
- Deutsche Börse AG
- (disclosures based on HGB)
- Takeover-related disclosures

Consolidated financial statements/notes

Remuneration report

Further information

## Strategy and steering parameters

Deutsche Börse Group has an excellent market position in Europe as an operator of market infrastructure. As a fully integrated end-to-end provider we offer our customers a broad value chain with innovative solutions.

The market environment in which we operate is very dynamic. This applies not only to the markets themselves, which we organise and operate via our platforms. Our competitive environment as a market infrastructure operator is also permanently in flux. The provider landscape has consolidated drastically in the past decades, which has strengthened the remaining operators of market infrastructure and enabled them to extend their business in various directions. New business activities and new customer groups beyond the core business have moved to the foreground. Today, market infrastructure providers not only service the sell-side, like banks and financial service providers, but rather have extended and diversified their customer target group.

We too have continued to expand our market leadership in the European Union as a fully integrated end-to-end provider in the financial markets. By this gradual expansion of our business model we are now also able to cater to the buy-side as a new customer group. Our broad value chain now includes solutions for investment management, trading and clearing through to securities services. We have achieved this by both organic growth and targeted acquisitions. We see ourselves as a hybrid of technology company and financial services provider, with a value chain that has a high degree of integration and diversification. As a result, our business model is characterised by great scalability, a low risk profile and low capital intensity, with a high affinity for technology at the same time. This is not only a unique sales proposition in international competition, but also forms the basis for attractive growth opportunities and also makes our business model more robust and resilient to market fluctuations or secular shifts. All this has enabled us to exceed the financial targets we set ourselves as part of our Strategy Compass 2023. We achieved the original guidance for 2023 back in 2022. And we revised the 2023 targets upwards several times during the course of the year.

#### Target achievement Compass 2023

| Key performance indicators  | Target Compass<br>2023 | Target achieve-<br>ment 2023 |  |
|---|------------------------|------------------------------|--|
| Net revenue   | $\sim$ €4.3 billion    | €5,076.6 million             |  |
| Earnings before interest, tax, depreciation and amortisation (EBITDA) | ~€2.5 billion          | €2,944.3 million             |  |

#### Combined management report

- Deutsche Börse: Fundamental information about the Group Strategy and steering parameters
- Economic situation Non-financial declaration Risk report Report on opportunities
- Report on expected developments
- Report on post-balance sheet date events
- Corporate governance statement
- Deutsche Börse AG
- (disclosures based on HGB)
- Takeover-related disclosures

#### Consolidated financial statements/notes

Remuneration report

Further information

Building on our successful business performance in recent years, we developed a new strategy entitled Horizon 2026 which we published on 7 November 2023. It defines the strategic direction and financial targets for the years ahead through to 2026 and thus secures our outstanding market position and continued viability. The core of Horizon 2026 is the business strategy that we have mapped out comprehensively and in detail at a Group and segment level. The relevant strategic aspects of human resources, information technology, environment, social and governance, and particularly climate action, are integral parts of our business strategy. Further information on these topics can be found in the chapter "Non-financial declaration". The relevant financial strategy for our Group is reflected in the adjusted framework for capital allocation. It backs up our business strategy and forms the basis for our further corporate growth.

In our strategy we make a fundamental distinction between organic growth, generated from existing operations, and inorganic growth by means of focused acquisitions to expand or deepen our value chain. Organic growth consists mainly of secular initiatives such as product innovation, additional market share or new customer gains, as well as cyclical growth due to interest rate effects or higher trading volumes due to market fluctuations.

Our growth course as defined in Horizon 2026 is built on three strategic pillars.

- Strong **organic growth:** As in the past, organic growth forms the foundation for Horizon 2026. We benefit from long-term industry trends in attractive markets and strive for profitable organic growth of around 7 per cent per year on average. Secular growth is intended to account for by far the largest share of this.
- Investment Management Solutions: With the acquisition of SimCorp we complement our former activities in the area of data and analytics with a holistic offering for institutional investors by pooling end-to-end solutions for investment management and high-quality data in a new segment. In addition, we expect the acquisition of SimCorp completed in 2023 to deliver an average of around 3 per cent inorganic growth per year, and so increase the share of recurring revenue.
- **Digital leadership:** We intend to keep expanding our leading role in the digitalisation of assets. With D7 we already operate in the Securities Services segment one of the leading digital infrastructures globally in the post-trade area with more than 7,000 digital issuances. Cloud technologies and artificial intelligence also help us to increase our effectiveness and efficiency, and to open up new business areas at the same time.

Deutsche Börse is aiming for overall growth in net revenue of 10 per cent p.a. on average until 2026. The reference year for this is 2022. Earnings before interest, taxes, depreciation and amortisation (EBITDA) should increase to an average of 11 per cent p.a. Earnings per share before the effects of purchase price allocations (cash EPS) should increase over the same period by an average of 11 per cent a year.

#### Combined management report

Deutsche Börse:

Fundamental information about the Group

#### Strategy and steering parameters

- Economic situation
- Non-financial declaration
- Risk report
- Report on opportunities
- Report on expected developments
- Report on post-balance sheet date events
- Corporate governance statement
- Deutsche Börse AG
- (disclosures based on HGB)
- Takeover-related disclosures

#### Consolidated financial statements/notes

Remuneration report

Further information

#### Overwiew of targets "Horizon 2026" targets

| in €  | Basis 2022  | Targets of<br>"Horizon 2026" |
|---|-------------|------------------------------|
| Net revenue   | 4.3 billion | $\sim$ 10 % CAGR             |
| Earnings before interest, tax, depreciation and amortisa- |             |                              |
| tion (EBITDA)   | 2.5 billion | $\sim$ 11 % CAGR             |
| Cash EPS  | 8.61        | $\sim$ 11 % CAGR             |

To achieve these targets, we are addressing the following market trends in our four operating segments.

 Investment Management Solutions: The increasing importance of the buyside in financial markets and the outsourcing of investment operations to central service providers, as well as higher demand for index-driven investments, ESG services and reliable data

- **Trading & Clearing:** The shift from OTC to on-exchange trading, greater use of fixed income products in response to restrictive monetary policies, increasing demand for repo products and rising demand for digital assets
- Fund Services: The trend towards outsourcing of fund distribution operations to boost efficiency and the increasing demand for fund data services and analytics
- Securities Services: The strong increase in outstanding debt and rising demand for repo products and financing solutions via the capital markets as a result of the returning strong positive interest rates

Additional cyclical growth components may include higher market volatility in the Trading & Clearing segment, as well as higher long-term interest rates in Fund Services and Securities Services. In addition, targeted acquisitions may also contribute to future growth if they are strategically and financially attractive.

#### Growth drivers "Horizon 2026"

| Combined management report               | Segment            | Growth drivers   |
|--|--------------------|--|
| Deutsche Börse:                          | nvestment Manage   | Software Solutions (SimCorp & Axioma):   |
|  | ment Solutions     | • Rising demand for holistic Software as a Service (SaaS) and Business Process as a Service (BPaaS) investment management solutions, where customers can select the services   |
| Strategy and steering parameters         |                    | they need along the investment management value chain and obtain them individually and efficiently   |
| Economic situation                       |                    | <ul> <li>Increasing importance of the buy-side in the capital markets and general growth of this customer group</li> <li>Customer desire for a neutral provider of integrated investment management software, including risk management and analytics solutions, which is also internationally compet-</li> </ul>  |
| Non-financial declaration                |                    | itive  |
| Risk report                              |                    | • Cost pressure from regulation and technological advances are leading to consolidation among providers of investment management software, and increasing demand from customers for an integrated offering   |
| Report on opportunities                  |                    | ESG & Index (ISS/STOXX):   |
| Report on expected developments          |                    | Increasing demand for an integrated offering of index and ESG products and services that is internationally competitive  |
| Report on post-balance sheet date events |                    | <ul> <li>Growing need for high-quality ESG data, research, ratings and benchmark indices due to the growing number of passively managed funds (ETFs)</li> <li>Growing need for high-quality ESG data, ratings and research on the part of active asset managers and investors as a result of increasing competitive pressure to outperform</li> </ul>  |
| Corporate governance statement           |                    | • Growing need for high-quality ESG data, ratings and research on the part of active asset managers and investors as a result of increasing competitive pressure to outpenorm lower-cost ETFs  |
| Deutsche Börse AG                        |                    | • Increasing regulation and reporting obligations for companies, investors and funds, such as CSRD and SFDR, which increase the need for market knowledge, ESG data, market analysis and research  |
| (disclosures based on HGB)               |                    | • Synergy effects from the merger with SimCorp & Axioma and ISS & STOXX by pooling competences and distribution activities across products, as well as greater business  |
| Takeover-related disclosures             |                    | expansion in North America   |
| 1  | Frading & Clearing | Financial derivatives:   |
| Consolidated financial statements/notes  |                    | • Interest rate derivatives: Innovative products, such as derivatives based on European sovereign bonds, and additional market share in the segment of short-term interest rate derivatives (STIRs)  |
| Remuneration report                      |                    | <ul> <li>OTC clearing: Additional market share due to greater efficiency in offsetting OTC and exchange-traded business (cross-margining), and an improved risk model. The current obligation being discussed by the EU supervisory authorities to use an active cross-margining account within the EU could contribute to gaining additional market share</li> <li>Repo: Higher demand for secured money market products as a result of central banks' withdrawal from the money market and higher financing costs</li> </ul> |
| Further information                      |                    | • Equities and equity index derivatives: Innovative products, such as exchange-traded derivatives on products that were traded over the counter in the past (total return futures), ESG index derivatives  |
|  |                    | Digital assets: Rising demand for digital asset classes  |
|  |                    | Commodities:   |
|  |                    | • Electricity: Higher demand for electricity derivatives, driven by (1) higher price fluctuations due to the greater share of renewable energies in the energy mix, (2) uncertainty in global electricity supply chains and thus higher need for hedging by market participants, (3) increasing trading in electricity derivatives by quant/algo traders, who are now able to trade on electricity markets as a result of their greater liquidity  |
|  |                    | FX:  |
|  |                    | New customer gains and additional market share compared with OTC trading   |
| F  | Fund Services      | <ul> <li>New outsourcing customers and service extensions (e.g. distribution and data)</li> <li>Expansion of the proposition for asset managers, with regulatory, data-based and digital services from a "one-stop shop"</li> <li>Exploit cross-selling potential in the areas of execution, distribution, data and innovation</li> </ul>  |

Report on opportunities

Deutsche Börse AG

Remuneration report

Further information

Report on expected developments

Corporate governance statement

(disclosures based on HGB)

Consolidated financial statements/notes

Takeover-related disclosures

Report on post-balance sheet date events

#### Growth drivers "Horizon 2026"

| Combined management report              | Segment             | Growth drivers  |
|---|---------------------|---|
| Deutsche Börse:                         | Securities Services | Expand global presence in fixed-income securities services  |
| Fundamental information about the Group |                     | Net interest income   |
| Strategy and steering parameters        |                     | <ul> <li>Expand scope and range of securities lending services (e.g. Al-enabled "marriage broking")</li> <li>Scaling opportunities by expanding "platforms as a service" proposition</li> </ul> |
| Economic situation                      |                     | • D7 as the first completely digital securities infrastructure – further momentum thanks to partnership with Google   |
| Non-financial declaration               |                     | Ongoing strong growth in secular fee income   |
| Risk report                             |                     |   |

We review our organic growth initiatives continuously. We capitalize particularly on the expansion in secular growth markets and asset classes. At the same time we always focus on the needs of our customers and technological advances. Key initiatives and growth drivers are also described in more detail in the "Report on opportunities" section.

The "Report on expected developments" section describes expected developments in the 2024 financial year.

Additionally, the remuneration system for the Executive Board and executive staff has also created a number of incentives for growth in the individual business divisions. The "Remuneration report" provides a detailed description of all targets.

## Financial steering parameters

The most important key performance indicators to manage of our economic situation are net revenue and EBITDA, since these are vital for the successful execution of our growth strategy and set incentives for profitable growth. The basis is net revenue as reported in the consolidated financial statements. This consists of sales revenue, plus net treasury income from banking business and similar business, plus other operating income, less volume-related costs. One of the most important pillars of the corporate strategy, in addition to absolute growth, is the profitability of this growth. EBITDA stands for earnings before interest, tax, depreciation and amortisation and as such is a gauge of our operative earning power. It is a common indicator for measuring profitability. Another key financial control criterion is earnings per share before purchase price allocations (Cash EPS), since all profit and loss effects are reflected in this indicator, and it can therefore be used to measure the successful implementation of the growth strategy.

#### Combined management report

#### Deutsche Börse:

Fundamental information about the Group Strategy and steering parameters

- Economic situation
- Leonomic situation
- Macroeconomic and sector-specific
- environment
- Business developments
- Results of operations
- Financial position
- Net assets
- Overall assessment of the economic
- position by the Executive Board
- Non-financial declaration
- Risk report
- Report on opportunities
- Report on expected developments
- Report on post-balance sheet date events
- Corporate governance statement
- Deutsche Börse AG
- (disclosures based on HGB)
- Takeover-related disclosures

Consolidated financial statements/notes

Remuneration report

Further information

# **Economic situation**

Deutsche Börse Group remains on a growth path. We increased our net revenue significantly again in 2023. We benefited from both organic growth and the acquisition of SimCorp.

In the following section we look at the macroeconomic and sector-specific environment, the course of business, our earnings, the development of profitability and other financial performance indicators.

## Macroeconomic and sector-specific environment

Secular growth factors and M&A are a core element of our strategy. We can plan them, manage them and adjust them to external circumstances. Our business performance is also influenced by macroeconomic and sector-specific factors that are beyond our direct control, however.

In 2023 these included:

- Persistently high inflation, which did fall over the course of the year, but remained significantly above the central banks' target rates
- The resulting ongoing restrictive monetary policy of central banks in the USA and Europe, and their insistence that this policy will be pursued until inflation rates approach the desired level
- The insolvency of some US banks in mid-March and the consolidation on the Swiss banking market
- Russia's ongoing war of aggression against Ukraine and the related sanctions and effects on global supply chains and energy supply
- The Hamas attack on Israel in October 2023 and the resulting new escalation in the Israeli-Palestinian conflict in the Middle East since then

In its January 2024 estimate, the International Monetary Fund (IMF) predicted slower global economic growth of 3.1 per cent for 2023 (2022: +3.5 per cent). It expects the euro area to grow by 0.5 per cent (2022: +3.5 per cent) and for the economy in Germany to even contract by 0.3 per cent (2022: +1.8 per cent).

## **Business developments**

The 2023 financial year was dominated by the activities of central banks to combat high inflation rates. Inflation declined over the course of the year in both the USA and Europe, but rates were still too high, making a looser mone-tary policy impossible.

The ECB raised its deposit rate in several stages, most recently to 4.00 per cent in September, while the Federal Reserve increased its target range for the federal funds rate to 5.25-5.50 per cent in July and has left it at this level since. Both central banks said that any change in their restrictive monetary policies depended on the future development of key economic indicators. Higher interest rates mean on the one hand that we profit from higher net interest income in the Securities Services and Fund Services segments. At the same time there were phases in which higher interest rates increased market participants' hedging requirements and led to greater trading activity in fixed income products in the Trading & Clearing business. Central banks' withdrawal from the money market also caused higher demand for repo products. In the commodities business, trading activity returned to the power markets, with

#### Combined management report

#### Deutsche Börse:

Fundamental information about the Group Strategy and steering parameters

#### Economic situation

Macroeconomic and sector-specific environment Business developments

#### Results of operations

Financial position Net assets Overall assessment of the economic position by the Executive Board Non-financial declaration Risk report Report on opportunities Report on opportunities Report on expected developments Report on post-balance sheet date events Corporate governance statement Deutsche Börse AG (disclosures based on HGB)

Takeover-related disclosures

#### Consolidated financial statements/notes

Remuneration report

Further information

new highs towards the end of the year. This was the result of lower and more stable power prices, which reduced the margin requirements.

Volatility on stock markets, as measured by the VSTOXX, was significantly lower than the previous year. Higher trading volumes were only seen briefly in March following the insolvency of several US banks and the consolidation on the Swiss banking market. The VSTOXX stood at an average of 18 points, which was 35 per cent lower than the average for the previous year. Trading activity in securities and equity index derivatives in the Trading & Clearing unit was correspondingly lower.

## Results of operations

Against this backdrop, the results of operations in financial year 2023 were affected significantly by both secular and cyclical growth factors. The biggest driver of year-on-year net revenue growth in the Group was a sharp rise in interest rates on both sides of the Atlantic, combined with only a moderate decline in cash deposits from our customers in the Securities Services and Fund Services segments, resulting in very strong growth in net interest income. Higher interest rates and a downwards trend in the money supply had a positive impact on the use of interest rate derivatives and repo products in the financial derivatives business within the Trading & Clearing segment. In this context the rise in the outstanding notional volume of centrally cleared overthe-counter (OTC) traded and euro-denominated interest rate derivatives had a positive influence on net revenue. In addition, lower margin requirements as a result of reduced volatility on power and gas markets, and new customer gains, increased trading volumes for power derivatives in the commodities business in the Trading & Clearing segment, which was in turn reflected in higher net revenue. The Investment Management Solutions segment profited from both continuous product demand in Governance Solutions, Corporate Solutions and ESG, and from contract renewals with customers in the Analytics business. The acquisition of SimCorp, which was fully consolidated into the

Group in the fourth quarter, also made a decisive contribution to M&A growth in this segment. In contrast to the previous year, which saw a positive one-off effect of  $\in$ 63 million in total in net revenue, there were no significant non-recurring effects on the revenue side in the reporting year.

Our net revenue therefore increased to €5,076.6 million in the financial year 2023 (2022: €4,337.6 million). The net revenue increase of 17 per cent consisted partly of 5 per cent secular growth, which came largely from new customer gains and gains in market share, the expansion of customer relationships and product innovations. Cyclical growth effects accounted for a further 7 per cent. The global increase in interest rates deserves particular mention. Another 5 per cent comes from M&A growth in connection with the acquisition of SimCorp.

Operating costs rose by 16 per cent to  $\notin -2,118.3$  million in financial year 2023 (2022:  $\notin -1,822.2$  million). Around 5 per cent resulted from organic cost growth, which also includes an increase in the headcount compared with the previous year, inflation effects and investments in secular growth measures. 10 per cent of the increase is due to the SimCorp acquisition effect, related transaction costs of  $\notin 22$  million and the costs of realising potential synergies in the new Investment Management Solutions segment of  $\notin 56$  million.

#### Combined management report

#### Deutsche Börse:

Fundamental information about the Group Strategy and steering parameters

#### Economic situation

Macroeconomic and sector-specific environment Business developments

#### Results of operations

- Financial position Net assets Overall assessment of the economic position by the Executive Board Non-financial declaration Risk report Report on opportunities Report on opportunities Report on expected developments Report on post-balance sheet date events Corporate governance statement Deutsche Börse AG (disclosures based on HGB)
- Takeover-related disclosures

#### Consolidated financial statements/notes

Remuneration report

Further information

This boosted our earnings before interest, tax, depreciation and amortisation (EBITDA) by 17 per cent to  $\notin 2,944.3$  million (2022:  $\notin 2,525.6$  million). The result from financial investments, which is included in EBITDA, came to  $\notin -14.0$  million (2022:  $\notin 10.2$  million). In the course of the purchase of minority interests in ISS and the bundling of expertise in our Investment Management Solutions segment, one-off adjustments to the valuation of a contingent purchase price component resulted in losses of  $\notin 9$  million. The decline was also due to valuation effects from minority interests.

Amortisation, depreciation and impairment losses came to  $\leq$ 418.4 million (2022:  $\leq$ 355.6 million). The change stems mainly from purchase price allocations for the acquisition of SimCorp in the Investment Management Solutions segment, as well as a  $\leq$ 25 million write-down on intangible assets at Crypto Finance AG in the Trading & Clearing segment.

Our Group's financial result of  $\notin$ -74.1 million (2022:  $\notin$ -63.5 million) was mainly determined by the issue of new corporate bonds with medium and long maturities, and short-term debt instruments for a total volume of  $\notin$ 4 billion to finance the acquisition of SimCorp. The Group's tax ratio of around 27 per cent was slightly higher than the previous year.

Overall, the net profit for financial year 2023 attributable to Deutsche Börse Group shareholders was  $\in 1,724.0$  million (2022:  $\in 1,494.4$  million), which represents a year-on-year increase of 15 per cent. Undiluted earnings per share were  $\in 9.35$  (2022:  $\in 8.14$ ) for an average of 185.1 million shares. Earnings per share before purchase price allocations (cash EPS) stood at  $\notin 9.98$  (2022:  $\notin 8.61$ ).

Net profit for the period attributable to non-controlling interests amounted to €72.8 million (2022: €68.8 million) and comprised mainly earnings attributable to non-controlling shareholders of EEX and ISS STOXX.

## Comparison of results of operations with the forecast for 2023

For financial year 2023 we originally forecast an increase in net revenue to within a range of  $\notin$ 4.5-4.7 billion. We increased this forecast several times over the course of the financial year, and at the time the results of the third quarter were published we were predicting net revenue, now including SimCorp, of around €5.0 billion. In line with our strategy we also anticipated an increase in secular net revenue growth of at least 5 per cent. Given the very good cyclical performance in financial year 2022, which was characterised by much higher market volatility and a global rise in interest rates, we assumed that the cyclical net revenue contribution in 2023 would be lower, or even negative. However, as inflation rates increased significantly in both the USA and Europe, the central banks moved to intervene quickly, resulting in another significant interest rate hike. Net interest income from the banking business rose accordingly in the Securities Services and Fund Services segments to a total of €702.4 million (2022: €260.0 million). In addition, the acquisition of SimCorp, which was not included in the original forecast for 2023, contributed another €198.0 million to the Group's net revenue. With net revenue of €5,076.6 million we therefore significantly exceeded our original forecast. Net revenue growth of 17 per cent includes 5 per cent secular growth. This means we also delivered on our forecast for secular net revenue growth.

#### Combined management report

#### Deutsche Börse:

- Fundamental information about the Group
- Strategy and steering parameters

#### Economic situation

- Macroeconomic and sector-specific
- environment
- Business developments

#### Results of operations

Financial position

Net assets

- Overall assessment of the economic
- position by the Executive Board

Non-financial declaration

- Risk report
- Report on opportunities
- Report on expected developments
- Report on post-balance sheet date events
- Corporate governance statement
- Deutsche Börse AG
- (disclosures based on HGB)
- Takeover-related disclosures

#### Consolidated financial statements/notes

#### Remuneration report

Further information

Furthermore, at the start of the year we predicted an increase in earnings before interest, tax, depreciation and amortisation (EBITDA) to  $\notin 2.6-2.8$  billion. Over the course of the financial year this forecast was also raised, to around  $\notin 2.9$  billion. Our operating costs were mainly affected by the acquisition of SimCorp and went up by 16 per cent. They include both transaction expenses and the costs to achieve potential synergies in the new Investment Management Solutions segment totalling  $\notin 79$  million. Despite this, EBITDA rose by 17 per cent to  $\notin 2,944.3$  million and so was at the upper end of our forecast.

#### Comparison forecast 2023 with financial year 2023

|  | Forecast 2023<br>€bn | Actual 2023<br>€m |
|--|----------------------|-------------------|
| Net revenue  | $\sim 5.0^{1}$       | 5,076.6           |
| Earnings before interest, tax, depreciation and amortisation | ~2.92                | 2,944.3           |

Originally €4.5–4.7 billion (guidance raised over the course of the financial year)
 Originally ~€2.6–2.8 billion (guidance raised over the course of the financial year)

## Comparison of financial position with the forecast for 2023

As part of the ongoing development of our capital management we adjusted the relevant rating ratios in 2023 (see "Capital management" section). As expected, our ratio of net debt to EBITDA of 2.19 at year-end was just below the new maximum figure of 2.25 for rating purposes, due to the acquisition of SimCorp. The ratio of free funds from operations to net debt of 36 per cent was slightly below the now minimum target of 40 per cent, as expected, which was also due to temporarily higher borrowing for the SimCorp transaction. The cash flow from operating activities was again significantly positive. Based on a dividend proposal to the Annual General Meeting of  $\in$ 3.80 per share, the distribution quota of 40 per cent is within the range of 30 to 40 per cent communicated as part of our redeveloped capital management. The dividend of  $\notin$ 3.60 proposed the previous year was paid as planned in May. The cash flow from operating activities was significantly positive. Investment in intangible assets and property, plant and equipment of  $\notin$ 264.0 million was not completely in line with the budget of  $\notin$ 300 million.

## Development of profitability

Deutsche Börse Group's return on shareholders' equity expresses the ratio of net income after taxes to average equity available to the Group during the course of 2023. In the reporting year, it was at 19.5 per cent (2022: 18.8 per cent).

#### Combined management report

Deutsche Börse:

Fundamental information about the Group

Strategy and steering parameters

Economic situation

Macroeconomic and sector-specific

environment

Business developments

#### Results of operations

Financial position

Net assets

Overall assessment of the economic

- position by the Executive Board
- Non-financial declaration

Risk report

- Report on opportunities
- Report on expected developments
- Report on post-balance sheet date events
- Corporate governance statement
- Deutsche Börse AG
- (disclosures based on HGB)
- Takeover-related disclosures

#### Consolidated financial statements/notes

#### Remuneration report

#### Further information

## **Investment Management Solutions segment**

#### Key indicators Investment Management Solutions segment

| in €m                  | 2023    | 2022    | Change |
|------------------------|---------|---------|--------|
| Net revenue            | 863.2   | 651.7   | 32 %   |
| Software Solutions     | 296.9   | 75.4    | 294 %  |
| On-premises            | 126.6   | 0       | n.a.   |
| SaaS (incl. Analytics) | 124.2   | 75.4    | 65 %   |
| Other                  | 46.1    | 0       | n.a.   |
| ESG & Index            | 566.3   | 576.3   | -2 %   |
| ESG                    | 242.1   | 238.6   | 1 %    |
| Index                  | 205.6   | 215.6   | -5 %   |
| Other                  | 118.6   | 122.1   | -3 %   |
| Operating costs        | - 581.1 | - 383.2 | 52 %   |
| EBITDA                 | 276.0   | 261.5   | 6 %    |

Since the fourth quarter of 2023 the Investment Management Solutions segment has consisted of the previous Data & Analytics segment and the business operations of the newly acquired SimCorp. It is divided into the Software Solutions and the ESG & Index units.

In the Software Solutions unit we report on the activities of SimCorp, which now also includes the analytics business of Axioma. SimCorp is a renowned provider of investment management software and offers a market-leading frontto-back investment management platform. As a Software-as-a-Service-(SaaS) and Business-Process-as-a-Service-(BPaaS) player for global asset owners, asset managers and asset servicers, our open platform provides both flexibility and operating efficiency for our customers in all asset classes. In today's fastmoving markets the top priority is also a comprehensive and agile approach to portfolio and risk management. For this reason we have bundled the portfolio construction and risk management solutions from Axioma (Analytics) with our investment management platform. By combining our strengths we can make more effective use of our respective assets and resources and offer our customers even more added value. Net revenue in this unit is made up of licensing, update and service revenue for on-premise and SaaS solutions, as well as revenue from the analytics business. Revenue from professional services activities is recognised under Other.

In the ESG & Index unit we report on both the ESG and Index business generated by our ISS STOXX subsidiary. Under the umbrella of ISS STOXX are the STOXX Index business (also comprising STOXX<sup>®</sup> and DAX<sup>®</sup> indices) as well as the four existing business units of ISS: ISS Governance, ISS ESG, ISS Corporate Solutions and ISS Market Intelligence. The combination of robust and diverse ESG and governance datasets from ISS with the all-round expertise of STOXX in producing benchmarks and customer-specific indices, as well as in index production and settlement, enables ISS STOXX to operate effectively on a global basis. Net revenue in this business is made up of ETF, exchange and other licence revenue. While ETF licence revenue depends on the volume invested in exchange-traded index funds (ETFs) based on STOXX<sup>®</sup> and DAX<sup>®</sup>, exchange licence revenue are derived mainly from the volume traded in index derivatives on STOXX and DAX indices on Eurex. By licensing sustainable index solutions that mirror the entire index product portfolio, we contribute to the ESG trend. Net revenue at ISS is made up of ESG revenue, which comprises corporate and governance solutions, ESG data, research and ESG ratings. Market intelligence activities are presented under Other.

In the financial year the Software Solutions unit of the segment profited particularly from higher net revenue thanks to new customer gains and contract renewals by existing customers, which are mainly linked to the timing of transactions. This relates both to the performance in the existing analytics business and to that of SimCorp. Net revenue from SimCorp was consolidated for the first time in the fourth quarter of 2023 and was somewhat above our original expectations due to a higher number of new contracts for software solutions. As a result of the acquisition, the segment costs were driven largely by the related transaction costs of  $\notin$ 22 million and the costs of  $\notin$ 56 million for realising

#### Combined management report

#### Deutsche Börse:

Fundamental information about the Group Strategy and steering parameters

#### Economic situation

Macroeconomic and sector-specific environment

## Business developments

#### Results of operations

- Financial position Net assets Overall assessment of the economic position by the Executive Board Non-financial declaration Risk report Report on opportunities Report on opportunities Report on expected developments Report on post-balance sheet date events Corporate governance statement Deutsche Börse AG (disclosures based on HGB)
- Takeover-related disclosures

#### Consolidated financial statements/notes

#### Remuneration report

Further information

potential synergies (costs to achieve) in the new Investment Management Solutions segment.

The ESG & Index unit saw sustained a stable for ESG products, which institutional investors and banks use to develop sustainable investment strategies and for ESG reporting. The corporate solutions offered by ISS for companies also continued to experience interest. Compared with the previous year, the exchange rate effects of a weaker US dollar on average had a slightly negative impact on net revenue.

In the Index business, lower trading activity in equity index derivatives on our derivatives exchange Eurex had an impact on Index net revenue. It declined year on year by 10 per cent. By contrast, the trend towards exchange-traded index funds and correspondingly higher investment volumes support business with ETF licences. It increased by 5 per cent compared with the previous year. Net revenue in the Index unit was therefore slightly up on the previous year. However, Index net revenue the previous year included a one-off, volume-based licence fee reimbursement of €19 million from the Trading & Clearing segment.

## Trading & Clearing segment

#### Key indicators Trading & Clearing segment

| in €m                 | 2023    | 2022    | Change |
|-----------------------|---------|---------|--------|
| Net revenue           | 2,262.8 | 2,187.1 | 3 %    |
| Financial derivatives | 1,264.3 | 1,234.4 | 2 %    |
| Equities              | 471.0   | 509.0   | - 7 %  |
| Interest rates        | 397.1   | 367.9   | 8 %    |
| Margin fees           | 91.0    | 117.6   | - 23 % |
| Other                 | 305.2   | 239.9   | 27 %   |
| Commodities           | 565.0   | 475.5   | 19 %   |
| Power                 | 241.5   | 183.3   | 32 %   |
| Gas                   | 101.7   | 89.2    | 14 %   |
| Other                 | 221.8   | 203.0   | 9 %    |
| Cash equities         | 293.9   | 344.4   | - 15 % |
| Trading               | 126.5   | 176.2   | - 28 % |
| Other                 | 167.4   | 168.2   | - 0 %  |
| Foreign exchange      | 139.6   | 132.8   | 5 %    |
| Operating costs       | - 914.6 | - 876.3 | 4 %    |
| EBITDA                | 1,349.4 | 1,330.8 | 1 %    |

The Trading & Clearing segment comprises four asset classes: financial derivatives, commodities, cash equities and foreign exchange. In the financial derivatives asset class, we report on the performance in the financial derivatives trading and clearing business at Eurex exchange. Performance is driven mainly by the trading activities of institutional investors and other professional market participants and depends, to a large extent, on our clients' hedging needs and market volatility. Revenue is also generated from marketing data and managing collateral.

#### Combined management report

#### Deutsche Börse:

Fundamental information about the Group Strategy and steering parameters

#### Economic situation

Macroeconomic and sector-specific environment Business developments

#### Results of operations

Financial position Net assets Overall assessment of the economic position by the Executive Board Non-financial declaration Risk report Report on opportunities Report on opportunities Report on expected developments Report on post-balance sheet date events Corporate governance statement Deutsche Börse AG (disclosures based on HGB) Takeover-related disclosures

#### Consolidated financial statements/notes

Remuneration report

Further information

In the commodities asset class, we report on trading activities on the EEX Group's platforms in Europe, Asia and North America. The EEX Group operates marketplaces and clearing houses for energy and commodity products, connecting more than 800 participants around the world. The product portfolio comprises contracts on power, environmental, freight and agricultural products. The EEX Group's most important revenue drivers are the power spot and derivatives markets, and the gas markets. These include products such as green power derivatives, emissions trading and certificates of origin.

The cash equities asset class shows the development of our trading venues in the cash market (Xetra<sup>®</sup> and the Frankfurt Stock Exchange). Besides trading and clearing services income, revenue stems from the ongoing listing of companies' securities and exchange admissions, the marketing of trading data, infrastructure services and from services provided to partner exchanges.

The segment also includes the foreign exchange asset class, which reports on business performance on the trading platforms operated by our subsidiary 360T. Net revenue is generated mainly by the trading activities of institutional investors, banks and internationally active companies.

Uncertainty among market participants declined noticeably year on year in 2023, which was reflected in lower volatility on equities and commodities markets. Market volatility on stock markets, as measured by the VSTOXX, fell by 35 per cent. Hedging requirements fell as a result, and so trading activities in equity index derivatives were down by 9 per cent in the **Financial deriva-**tives unit. It was offset by an increase of 6 per cent in trading with interest rate derivatives due to higher interest rates. Changes in the interest rate environment also had a positive impact on the outstanding notional volume of over-the-counter (OTC) and euro-denominated interest rate derivatives in central clearing, which were up year on year by 19 per cent. Combined with the central banks' more restrictive monetary policy, repo transactions in the Financial derivatives, Other unit in particular saw strong demand from market participants and contributed €86 million to net revenue (2022: €51 million).

The Russian invasion of Ukraine and the resulting uncertainty concerning the security of European gas and broader energy supplies dominated the financial year 2022, but the gas and power markets were calmer in the reporting period. Prices of the respective reference products for power and gas in the **Commodities** unit therefore fell significantly from their record highs in 2022. This reduced the margin required for trading in derivatives substantially, which had a distinctly positive effect on the futures markets. The trading volume in power derivatives climbed year on year by 38 per cent and in gas derivatives by 18 per cent. The unit also profited from new customer gains, which stemmed partly from the fact that centrally cleared offerings are highly competitive compared with the OTC market. Commodities, Other, reported a higher net revenue contribution from collateral management fees resulting from the significant increase in interest rates in both Europe and the USA.

As with our European competitors, in addition to a decline in market volatility, the high interest rate environment also weighed on equity trading in **Cash equities**. It was only towards the end of the year that key indices like the DAX picked up sharply, reaching all-time highs in some cases. This was only partly able to offset a general decline in the order book volume of 31 per cent, however. Xetra's market share as the reference market for trading in DAX shares was again over 60 per cent, as in the previous year.

In **Foreign exchange** we increased the average daily trading volume on our platform by 6 per cent in the reporting year, despite lower volatility in the EUR/USD exchange rate. Net revenue in this unit performed correspondingly well.

#### Combined management report

#### Deutsche Börse:

Fundamental information about the Group

#### Strategy and steering parameters

#### Economic situation

Macroeconomic and sector-specific

environment

Business developments

#### Results of operations

Financial position

Net assets

- Overall assessment of the economic position by the Executive Board Non-financial declaration
- Risk report
- Report on opportunities
- Report on expected developments
- Report on post-balance sheet date events
- Corporate governance statement
- Deutsche Börse AG
- (disclosures based on HGB)
- Takeover-related disclosures

#### Consolidated financial statements/notes

#### Remuneration report

#### Further information

## Fund Services segment

#### Key indicators Fund Services segment

| 2023    | 2022                                       | Change   |
|---------|--|--|
| 439.9   | 375.9                                      | 17 %   |
| 213.9   | 211.5                                      | 1 %  |
| 85.3    | 89.7                                       | - 5 %  |
| 140.7   | 74.7                                       | 88 %   |
| - 209.8 | - 171.5                                    | 22 %   |
| 226.7   | 203.8                                      | 11 %   |
|         | 439.9<br>213.9<br>85.3<br>140.7<br>- 209.8 | 439.9         375.9           213.9         211.5           85.3         89.7           140.7         74.7           - 209.8         - 171.5 |

The Fund Services segment pools order routing and settlement activity and custody volumes of mutual, exchange-traded, and alternative funds processed by Clearstream in the fund processing unit. Clients can settle and manage their entire fund portfolio across all asset classes on the Vestima® fund processing platform. The fund distribution business consists of the distribution platform at Clearstream Fund Centre. Fund Services therefore offers one of the leading fund services platforms in the European market for distribution partners, banks, asset managers and fund providers. Net revenue in this segment is largely a function of the volume and value of assets under custody and the number of orders and settlements processed. In addition, Other net revenue in the Fund Services segment includes the net interest income from the fund settlement business and net revenue from fund data management, which largely stems from the acquisition of Kneip S.A.

The financial year 2023 was challenging for the European fund industry. On the one hand, fund prices profited from higher European equities indices than in the previous year. On the other hand, higher interest rates resulted in outflows from actively managed funds. On balance, the value of assets under custody was roughly the same as the previous year. The market environment also had a slightly negative impact on the number of securities settled. Net revenue from fund settlement was therefore only slightly up on the previous year. The fund distribution business was also faced with the same market trends described above in the financial year. New customer wins and the transfer of new customer portfolios could not fully make up for a slight decline in average fund distribution assets. Net revenue in this unit fell slightly year on year as a result.

In April 2023 we announced that Clearstream Fund Centre S.A. had received its own banking licence in Luxembourg and so was independent in the market, but will remain closely linked with Clearstream's national and international central depositories (CSD, ICSD) in order to exploit synergies between the units for the benefit of our customers. Due to the increased independence of our fund services business from the securities business, the relevant portion of the net interest income from banking business of €57 million was reclassified from Securities Services to Fund Services (Other). At the same time, the separation resulted in a transfer of net revenue of €16 million from Fund Services to Securities Services (Custody, Settlement and Other).

Other net revenue also includes the fund data business of Kneip, which was consolidated in the second quarter 2022.

#### Combined management report

#### Deutsche Börse:

Fundamental information about the Group

#### Strategy and steering parameters

#### Economic situation

Macroeconomic and sector-specific

```
environment
```

Business developments

#### Results of operations

Financial position

Net assets

- Overall assessment of the economic position by the Executive Board
- Non-financial declaration
- Risk report
- Report on opportunities
- Report on expected developments
- Report on post-balance sheet date events
- Corporate governance statement
- Deutsche Börse AG
- (disclosures based on HGB)
- Takeover-related disclosures

#### Consolidated financial statements/notes

#### Remuneration report

Further information

## Securities Services segment

#### Key indicators Securities Services segment

| 2023    | 2022   | Change   |
|---------|--|--|
| 1,510.7 | 1,122.9  | 35 %   |
| 615.1   | 585.0  | 5 %  |
| 114.4   | 104.8  | 9 %  |
| 645.5   | 260.0  | 148 %  |
| 135.7   | 173.11   | - 22 %   |
| - 412.8 | - 391.2  | 6 %  |
| 1,092.2 | 729.5  | 50 %   |
|         | 1,510.7<br>615.1<br>114.4<br>645.5<br>135.7<br>- 412.8 | 1,510.7         1,122.9           615.1         585.0           114.4         104.8           645.5         260.0           135.7         173.1 <sup>1</sup> -412.8         -391.2 |

1) The deconsolidation of REGIS-TR was completed on 31 March 2022 and includes a disposal gain of  $\notin$ 50 million.

Our settlement and custody activities are reported under the Securities Services segment. In providing the post-trade infrastructure for Eurobonds and other securities markets, our subsidiary Clearstream is responsible for the issuance, settlement, management, and custody of securities from 60 domestic markets worldwide, plus the international market. Net revenue in this segment is driven mainly by the volume and value of assets under custody, which determine the custody fees. The settlement business depends primarily on the number of settlement transactions processed by Clearstream via stock exchanges as well as over-the-counter (OTC). The segment also includes net interest income from banking business, which represents a significant portion of the segment's net revenue due to the steep rise in global interest rates.

Net revenue in the Securities Services segment was affected most in 2023 by the monetary policy measures taken by central banks around the world in response to higher inflation. Net interest income from banking business, which in the Securities Services segment stems from cash deposits by our clients, profited significantly from higher base rates in both the USA and Europe. The volume of cash balances fell by 6 per cent, by contrast, which indicates more active liquidity management by our customers. Since the first quarter of 2023 around €90 million of the net interest income from banking business has been segregated as assets under sanctions held by us, of which €14 million relates to prior periods. This is therefore not shown in net revenue. When the fund business was spun out of Clearstream, the relevant portion of net interest income from banking business and other effects were reclassified from Securities Services to Fund Services (Other), as described in the Fund Services segment.

Ongoing high issuance by companies and the public sector, as well as the general increase in share prices as a result of buoyant markets, led to growth of 6 per cent in assets under custody in 2023. The principal contribution came from the year-on-year change in the volumes of debt instruments held by our national and international central securities depositories (CSD, ICSD). These also rose by 6 per cent on average. The custody unit also reports on collateral management and the securities lending business. A more restrictive monetary policy and higher interest rates caused a significant increase of 14 per cent in outstanding volume compared with the previous year. The securities settlement business also saw solid growth of 6 per cent in the financial year. The key driver in this area was an increase in the settlement of OTC securities.

Net revenue the previous year included a disposal gain of some €50 million from the sale of our stake in the European transaction register REGIS-TR. This was recognised in Other net revenue.

#### Combined management report

- Deutsche Börse:
- Fundamental information about the Group
- Strategy and steering parameters

#### **Economic situation**

Macroeconomic and sector-specific environment Business developments Results of operations

#### **Financial position**

- Net assets
- Overall assessment of the economic position by the Executive Board Non-financial declaration
- Risk report
- Report on opportunities
- Report on expected developments
- Report on post-balance sheet date events
- Corporate governance statement
- Deutsche Börse AG
- (disclosures based on HGB)
- Takeover-related disclosures

#### Consolidated financial statements/notes

#### Remuneration report

Further information

## **Financial position**

## Cash flow

#### Consolidated cash flow statement (condensed)

| in €m  | 2023      | 2022      |
|--|-----------|-----------|
| Cash flows from operating activities (excluding CCP positions) | 2,482.5   | 2,141.6   |
| Cash flows from operating activities                           | 2,549.0   | 2,483.6   |
| Cash flows from investing activities                           | - 3,997.2 | - 1,406.5 |
| Cash flows from financing activities                           | 2,293.4   | - 951.1   |
| Cash and cash equivalents at 31 December                       | 2,955.2   | 2,128.2   |
| Other cash and bank balances as at 31 December                 | 1,655.1   | 1,275.6   |

Cash and cash equivalents at Deutsche Börse Group, i.e. its liquidity, comprise cash and bank balances – to the extent that these do not result from reinvesting current liabilities from cash deposits by market participants – as well as receivables and liabilities from banking business with an original maturity of three months or less. Change in other cash and bank balances was affected by cash used for acquisitions, as well as cash outflows from operating activities.

Cash flow from operating activities was €2,482.5 million (2022:

€2,141.6 million) before changes in CCP positions on the reporting date and was made up primarily of net income for the period of €1,796.8 million (2022: €1,563.2 million) and from changes in working capital.

Cash outflows for investing activities amounted to €3,997.2 million in 2023 (2022: €1,406.5 million) and were largely driven by the acquisition of SimCorp and fluctuations between short and long-term investments of customer funds. The acquisition of SimCorp led to a cash outflow of €3,887.3 million. Capital expenditure on intangible assets and property, plant and equipment of €264.0 million (2022: €323.5 million) was slightly below the planning framework of around €300 million and related primarily to IT and growth investments.

Cash inflow from financing activities was €2,206.9 million (2022: cash outflow of €951.1 million) and in addition to the dividend payment for the 2022 financial year of €661.5 million (2022: dividend for the 2021 financial year of €587.6 million), included three bonds with a nominal volume of €3,000.0 million to finance the SimCorp acquisition.

Cash flow for 2023, which is the sum of all inflows and outflows of cash from operating, investing and financing activities, came to €845.2 million (2022: €126.0 million) and was dominated by cash flow from operating activities.

The positive cash flow from operating activities, sufficient credit lines and our flexible management and planning system meant that we were again adequately supplied with liquidity in 2023.

For further details of cash flow, see the consolidated cash flow statement and note 21 to the consolidated financial statements.

#### Combined management report

#### Deutsche Börse:

Fundamental information about the Group

## Strategy and steering parameters

#### Economic situation

Macroeconomic and sector-specific environment Business developments Results of operations

#### Financial position

Net assets Overall assessment of the economic position by the Executive Board Non-financial declaration Risk report Report on opportunities Report on opportunities Report on expected developments Report on post-balance sheet date events Corporate governance statement Deutsche Börse AG (disclosures based on HGB) Takeover-related disclosures

## Liquidity management

We mainly cover our operational liquidity needs by means of internal financing, i.e. by retaining earnings. Our aim is to hold sufficient liquidity to be able to meet all our payment obligations as they fall due. We have an intra-Group cash pool to aggregate our surplus cash as far as regulatory and legal provisions allow. Generally speaking, we invest cash on a short-term basis, in order to ensure rapid availability, and it is largely secured by liquid bonds from prime-rated issuers. Moreover, we have access to external sources of financing, such as bilateral and syndicated credit lines, as well as a commercial paper programme (see note 24 to the consolidated financial statements for details of financial risk management). In recent years, we have leveraged our access to the capital markets to issue corporate bonds in order to meet our structural financing needs.

#### Debt instruments issued by Deutsche Börse AG (outstanding as at 31 December 2023)

| Туре                                 | Issue volume | ISIN         | Term to  | Maturity             | Coupon (p.a.)             | Listing               |
|--------------------------------------|--------------|--------------|--|----------------------|---------------------------|-----------------------|
| Fixed-rate bearer bond               | €500 m       | DE000A1684V3 | 10 years   | October 2025         | 1.625%                    | Luxembourg/ Frankfurt |
| Fixed-rate bearer bond               | €500 m       | DE000A3H2457 | 5 years  | February 2026        | 0.000%                    | Luxembourg/ Frankfurt |
| Fixed-rate bearer bond               | €600 m       | DE000A2LQJ75 | 10 years   | March 2028           | 1.125%                    | Luxembourg/ Frankfurt |
| Fixed-rate bearer bond               | €600 m       | DE000A3MQXZ2 | 10 years   | April 2032           | 1.500%                    | Luxembourg/ Frankfurt |
| Fixed-rate bearer bond               | €500 m       | DE000A3H2465 | 10 years   | February 2031        | 0.125%                    | Luxembourg/ Frankfurt |
| Fixed-rate bearer bond (hybrid bond) | €600 m       | DE000A289N78 | Call date 7 years/<br>final maturity in 27 years       | June 2027/ June 2047 | 1.250 % (until call date) | Luxembourg/ Frankfurt |
| Fixed-rate bearer bond (hybrid bond) | €500 m       | DE000A3MQQV5 | Call date 6.25 years/<br>final maturity in 26.25 years | June 2028/ June 2048 | 2.000 % (until call date) | Luxembourg/ Frankfurt |
| Fixed-rate bearer bond               | €1,000 m     | DE000A351ZR8 | 3 years  | September 2026       | 3.875%                    | Luxemburg/Frankfurt   |
| Fixed-rate bearer bond               | €750 m       | DE000A351ZS6 | 6 years  | September 2029       | 3.750%                    | Luxemburg/Frankfurt   |
| Fixed-rate bearer bond               | €1,250 m     | DE000A351ZT4 | 10 years   | September 2033       | 3.875%                    | Luxemburg/Frankfurt   |
|                                      |              |              |  |                      |                           |                       |

#### Consolidated financial statements/notes

#### Remuneration report

Further information

#### Combined management report

#### Deutsche Börse:

Fundamental information about the Group Strategy and steering parameters

#### Economic situation

Macroeconomic and sector-specific environment Business developments Results of operations

#### Financial position

Net assets Overall assessment of the economic position by the Executive Board Non-financial declaration Risk report Report on opportunities Report on opportunities Report on expected developments Report on post-balance sheet date events Corporate governance statement Deutsche Börse AG (disclosures based on HGB) Takeover-related disclosures

Remuneration report

#### Further information

## Capital management

We further developed our capital management strategy in 2023. We are aiming to maintain our strong rating at Group level, which was changed to AA- after the SimCorp takeover. Furthermore, we endeavour to maintain the strong AA credit ratings of our subsidiaries Clearstream Banking S.A. and Clearstream Banking AG, in order to ensure their long-term success in securities settlement and custody. The activities of our Eurex Clearing AG subsidiary also require strong credit quality.

To keep these good credit ratings we aim for the following relevant key performance indicators going forward:

- Net debt to EBITDA ratio: no more than 2.25
- Free funds from operations (FFO) to net debt: at least 40 per cent
- Interest cover ratio: at least 14
- Tangible equity (for Clearstream Banking S.A.): at least €1,100 m

We follow the methodology of S&P Global Ratings closely when calculating these ratios.

- To determine EBITDA for rating purposes, reported EBITDA is adjusted by the result from financial investments, as well as by unfunded pension obligations. EBITDA for rating purposes in 2023 was €2,970 million.
- FFO for rating purposes is calculated by deducting interest and tax payments from EBITDA for rating purposes. FFO for rating purposes in 2023 was €2,307 million.
- The Group's net debt for rating purposes is reconciled by first deducting 50 per cent of the hybrid bond, as well as the surplus cash as at the reporting date, from gross debt (i.e. from interest-bearing liabilities). Liabilities from operating leases and unfunded pension obligations are then added. Net debt for rating purposes in 2023 was €6,493 million.

Interest expenses for rating purposes are calculated on the basis of interest expenses for financing, less interest expenses of Group entities which are also financial institutions. These include Clearstream Banking S.A., Clearstream Banking AG and Eurex Clearing AG. Interest expenses which are not related to our financing are not included in the calculation of interest expenses. Only 50 per cent of the hybrid bonds are counted towards interest expenses. Interest expenses for rating purposes in 2023 came to €86 million.

The following table "Relevant parameters" illustrates our calculation methodology and shows the values for the reporting year.

#### **Relevant parameters**

|  |    | Target figures | 2023  |
|--|----|----------------|-------|
| Net debt / EBITDA  |    | ≤ 2.25         | 2.19  |
| Free funds from operations (FFO) / net debt                            | %  | ≥ 40           | 36    |
| Interest coverage ratio  |    | ≥ 14           | 35    |
| Tangible equity of Clearstream Banking S.A. (as at the reporting date) | €m | ≥ 1,100        | 1.648 |

As expected, the acquisition of SimCorp in September 2023 meant that the target for FFO in relation to net debt was undershot slightly. Since we generate significant cash flow from our operating business, we expect to reduce debt quickly and achieve the ratings targets in 2024.

#### Combined management report

#### Deutsche Börse:

Fundamental information about the Group Strategy and steering parameters

#### Economic situation

Macroeconomic and sector-specific environment Business developments Results of operations

#### Financial position

Net assets Overall assessment of the economic position by the Executive Board Non-financial declaration Risk report Report on opportunities Report on opportunities Report on expected developments Report on post-balance sheet date events Corporate governance statement Deutsche Börse AG (disclosures based on HGB) Takeover-related disclosures

#### Consolidated financial statements/notes

#### Remuneration report

Further information

We intend not to allow tangible equity (equity less intangible assets) of Clearstream Banking S.A. to fall below €1,100 million. Clearstream Banking S.A. achieved this during the year under review, with a figure of €1,648 million.

S&P Global Ratings bases the calculation of key performance indicators on the corresponding weighted average of the reported or expected results of the previous, the current and the following reporting period. To ensure the transparency of the key performance indicators, we report them based on the current reporting period.

### Dividends and share buy-backs

We aim to distribute dividends equivalent to between 30 and 40 per cent of net profit for the period attributable to Deutsche Börse AG shareholders. Within this range, we manage the actual payout ratio mainly in relation to our business performance and based on continuity considerations. In addition, we plan to invest the remaining available funds primarily in our external development. Should the Group not be able to invest these funds, additional distributions, particularly in the form of share buy-backs, would be another possible use for them.

At the Annual General Meeting we will be proposing to pay a dividend of  $\notin 3.80$  per no-par value share for the financial year 2023 (2022:  $\notin 3.60$ ). This dividend is equivalent to a distribution ratio of 40 per cent of net profit for the period attributable our shareholders. Given 185.1 million no-par shares bearing dividend rights, this would result in a total dividend payment of  $\notin 703.4$  million (2022:  $\notin 661.6$  million). The number of shares with dividend rights is produced by deducting 4.9 million treasury shares from our ordinary share capital of 190.0 million shares.

In November 2023 we announced a share buy-back programme for 2024 on the basis of the authorisation granted by the Annual General Meeting on 8 May 2019. Company shares are to be bought back for a total cost of up to €300.0 million (without incidental expenses) in the period to 3 May 2024.

## Credit ratings

#### Credit ratings

| Long-term | Short-term |
|-----------|------------|
|           |            |
| AA-       | A-1+       |
|           |            |
| AA        | F1+        |
| AA        | A-1+       |
|           |            |
| AA        | A-1+       |
|           | AA         |

Our credit quality is reviewed regularly by S&P Global Ratings, while Clearstream Banking S.A. is rated by Fitch Ratings and S&P Global Ratings, and Clearstream Banking AG by S&P Global Ratings.

On 21 December 2023, Fitch Ratings affirmed the AA credit rating of Clearstream Banking S.A. with a stable outlook. The rating reflects Clearstream Banking's leading position in the post-trade business, its diligent liquidity management as well as its impeccable capitalisation.

#### Combined management report

- Deutsche Börse:
- Fundamental information about the Group Strategy and steering parameters

#### Economic situation

Macroeconomic and sector-specific environment Business developments Results of operations Financial position

#### Net assets

- Overall assessment of the economic position by the Executive Board Non-financial declaration Risk report Report on opportunities Report on expected developments Report on post-balance sheet date events Corporate governance statement Deutsche Börse AG (disclosures based on HGB)
- Takeover-related disclosures

Consolidated financial statements/notes

#### Remuneration report

Further information

As expected, S&P Global Ratings put its credit rating for Deutsche Börse AG on "Creditwatch Negative" on 28 April 2023 following the announcement of the SimCorp transaction. After the transaction and the related additional borrowing were completed on 20 September 2023 it then downgraded the credit rating from AA to AA-, also as expected. This did not affect the credit ratings for Clearstream Banking AG and Clearstream Banking S.A. S&P Global Ratings confirmed its AA- credit rating for Deutsche Börse AG and its AA credit rating for Clearstream Banking AG and Clearstream Banking S.A. on 29 January 2024. Deutsche Börse AG's rating reflects the assumption that the Group will continue its growth strategy. Clearstream Banking S.A.'s rating reflects its strong risk management, minimal debt levels and strong position on the international capital markets – especially through its international custody and transaction business.

## Net assets

Significant changes to net assets are described below. The full consolidated statement of financial position can be found in the consolidated financial statements.

#### Consolidated balance sheet (extract)

| in €m   | 31 Dec 2023 | 31 Dec 2022 <sup>1</sup> |
|---|-------------|--------------------------|
| ASSETS  | 237,726.9   | 268,903.5                |
| Non-current assets  | 23,416.7    | 20,758.4                 |
| thereof intangible assets   | 12,478.6    | 8,610.0                  |
| thereof goodwill  | 8,213.3     | 5,913.7                  |
| thereof other intangible assets                                   | 3,035.3     | 1,942.6                  |
| thereof financial assets  | 9,870.4     | 11,322.8                 |
| thereof financial assets measured at amortised cos                | 1,801.9     | 1,894.7                  |
| thereof financial assets measured at FVOCI                        | 222.7       | 182.8                    |
| thereof financial instruments held by central counterpar-<br>ties | 7,667.6     | 9,078.4                  |
| Current assets  | 214,310.2   | 248,145.2                |
| thereof financial instruments held by central counterpar-<br>ties | 137,904.9   | 129,932.8                |
| thereof restricted bank balances                                  | 53,669.4    | 93,538.3                 |
| thereof other cash and bank balances                              | 1,655.1     | 1,275.6                  |
| EQUITY AND LIABILITIES  | 237,726.9   | 268,903.5                |
| Equity  | 10,100.2    | 9,060.9                  |
| Liabilities   | 227,626.7   | 259,842.6                |
| thereof non-current liabilities                                   | 16,206.7    | 14,183.8                 |
| thereof financial instruments held by central counterpar-<br>ties | 7,667.6     | 9,078.4                  |
| thereof financial liabilities measured at amortised cost          | 7,484.0     | 4,535.0                  |
| thereof deferred tax liabilities                                  | 789.2       | 388.2                    |
| thereof current liabilities                                       | 211,420.0   | 245,658.8                |
| thereof financial instruments held by central counterpar-<br>ties | 137,341.9   | 129,568.8                |
| thereof financial liabilities measured at amortised cost          | 18,691.7    | 19,522.6                 |
| thereof cash deposits by market participants                      | 53,401.3    | 93,283.1                 |

1) Previous year adjusted, see note 3.

#### Combined management report

Deutsche Börse:

Fundamental information about the Group Strategy and steering parameters

#### Economic situation

Macroeconomic and sector-specific environment Business developments Results of operations Financial position

#### Net assets

Overall assessment of the economic position by the Executive Board Non-financial declaration Risk report Report on opportunities Report on expected developments Report on post-balance sheet date events Corporate governance statement Deutsche Börse AG (disclosures based on HGB) Takeover-related disclosures

#### Consolidated financial statements/notes

Remuneration report

Further information

Deutsche Börse Group's total assets fell year-on-year by 12 per cent. The increase in non-current assets resulted mainly from the SimCorp acquisition, which is reflected in higher intangible assets, and from exchange rate-related fluctuations in goodwill. The decline in current assets was particularly due to the volatility of restricted bank balances and financial instruments of the central counterparties at the reporting date.

Group equity rose by 11 per cent compared with the previous year. This was due mainly to the net profit for the reporting year 2023, less the dividend payment for the previous financial year 2022.

Deutsche Börse Group invested a total of €264.0 million in the reporting year (2022: €323.5 million) in intangible assets and property plant and equipment (capital expenditure, CapEx), mainly in connection with IT and growth investments.

## Working capital

Working capital comprises current assets less current liabilities, excluding technical closing-date items. Current assets, excluding technical closing-date items, amounted to  $\notin 2,298.9$  million (2022:  $\notin 2,588.6$  million). As Deutsche Börse Group collects fees for most of its services on a monthly basis, the trade receivables of  $\notin 1,832.2$  million included in current assets as at 31 December 2023 were relatively low compared with net revenue (31 December 2022:  $\notin 2,289.2$  million). The decline in trade receivables was particularly due to open items as at the reporting date from the market volatility of the sports markets within EEX Group, which were offset by a decline in trade payables at the same time. The current liabilities of the Group, excluding technical closing-date items, amounted to  $\notin 2,312.6$  million (2022:  $\notin 2,763.3$  million, excluding technical closing-date items). For this reason the Group had slightly negative working capital of  $\notin 13.8$  million at year-end (2022: negative working capital of  $\notin 174.7$  million).

## Technical closing-date items

The "financial instruments of the central counterparties" item relates to the function performed by Eurex Clearing AG, European Commodity Clearing AG as well as Nodal Clear, LLC. Since they act as the central counterparties for Deutsche Börse Group's various markets, their financial instruments are carried in the balance sheet at their fair value. The financial instruments of the central counterparties are described in detail in the section "Risk report" of the combined management report and in notes 12 and 24 to the consolidated financial statements.

Market participants linked to the Group's clearing houses partly provide collateral in the form of cash deposits, which are subject to daily adjustments. The cash deposits are generally invested on a secured basis overnight by the central counterparties and reported in the balance sheet under "restricted bank balances". The total value of cash deposits at the reporting dates relevant for the reporting period (31 March, 30 June, 30 September and 31 December) varied between €46.8 billion and €58.9 billion (2022: €53.4 billion and €119.5 billion).

#### Combined management report

#### Deutsche Börse:

Fundamental information about the Group Strategy and steering parameters

## Economic situation

- Macroeconomic and sector-specific environment Business developments Results of operations Financial position Net assets **Overall assessment of the economic position by the Executive Board** Non-financial declaration Risk report Report on opportunities Report on opportunities Report on expected developments Report on post-balance sheet date events Corporate governance statement Deutsche Börse AG
- (disclosures based on HGB)
- Takeover-related disclosures

#### Consolidated financial statements/notes

Remuneration report

Further information

# Overall assessment of the economic position by the Executive Board

The persistently high inflation rates in both the USA and Europe meant that there was a focus on intervention by central banks in the financial year 2023. The resulting rapid interest rate rises boosted market participants' need for hedging with interest rate derivatives, but also had a significantly positive effect on growth in net interest income from banking business in the Securities Services and Fund Services segments. Fears of recession and uncertainty concerning the future direction of interest rates subdued share trading and also led to outflows from fund assets under management. It was only as inflation rates began to recede sustainably and with the prospect of an end to further interest rate increases that equity indices picked up again strongly in the fourth quarter of 2023. Compared with the record highs in 2022, price volatility and the related volumes of capital committed to power and gas markets declined significantly. Trading activity rose accordingly, particularly in power derivatives. With net revenue of €5,076.6 million, we achieved year-on-year growth of 17 per cent for the Group, which was above our expectations. Of the total, 5 per cent is due to secular growth and 7 per cent to cyclical growth effects. The acquisition of SimCorp, which was consolidated in the Group for the first time in the fourth quarter of the financial year, contributed another 5 per cent from M&A growth. The increase in costs was also mostly related to the acquisition of SimCorp, and included extraordinary transaction expenses and the costs of realising potential synergies (costs to achieve) in the new Investment Management Solutions segment totalling €79 million. Earnings before interest, taxes,

depreciation and amortisation (EBITDA) increased year on year by 17 per cent to  $\notin$ 2,944.3 million, which was slightly higher than our expectations in view of the effects mentioned above. Additional borrowing to finance the acquisition also affected the financial result, which changed accordingly to  $\notin$ 74.0 million.

On this basis we consider that Deutsche Börse Group's financial position remained very solid during the reporting period. As in prior years we reported strong cash flow from operating activities. The ratio of net debt to EBITDA, which is important for the credit rating, came to 2.19 and was thus below the now applicable limit of 2.25.

As in recent years, we are again offering shareholders a higher dividend for the 2023 financial year. The proposed dividend is  $\in 3.80$  (2022:  $\notin 3.60$ ), representing a year-on-year increase of 6 per cent. We also decided in 2023 to carry out a share buyback programme with a volume of  $\notin 300$  million, which began on 2 January 2024 and should be completed by 3 May 2024 at the latest. The proposal on the appropriation of distributable profit reflects treasury shares held directly or indirectly by the company that do not carry dividend rights under section 71b Aktiengesetz (AktG, the German Stock Corporation Act). The number of shares carrying dividend rights can change until the Annual General Meeting through the repurchase or sale of further treasury shares. In this case, with a dividend of  $\notin 3.80$  per eligible share, an amended resolution for the appropriation of distributable profit will be proposed to the Annual General Meeting.

Combined management report Deutsche Börse:

Economic situation

environment Business developments Results of operations Financial position Net assets

Non-financial declaration

Report on opportunities

Deutsche Börse AG

Remuneration report

Further information

Report on expected developments Report on post-balance sheet date events

Corporate governance statement

(disclosures based on HGB) Takeover-related disclosures

Consolidated financial statements/notes

Risk report

Strategy and steering parameters

Fundamental information about the Group

Macroeconomic and sector-specific

Overall assessment of the economic position by the Executive Board

#### Deutsche Börse Group: five-year overview

|  |     | 2019      | 2020      | 2021      | 2022      | 20    |
|--|-----|-----------|-----------|-----------|-----------|-------|
| Consolidated income statement  |     |           |           |           |           |       |
| Net revenue  | €m  | 2,936.0   | 3,213.8   | 3,509.5   | 4,337.6   | 5,0   |
| thereof treasury result from banking and similar business                    | €m  | 247.7     | 196.6     | 142.7     | 532.2     | 9     |
| Operating costs (excluding depreciation, amortisation and impairment losses) | €m  | - 1,264.5 | - 1,368.7 | - 1,551.6 | - 1,822.2 | - 2,1 |
| Earnings before interest, tax, depreciation and amortisation (EBITDA)        | €m  | 1,678.2   | 1,869.4   | 2,043.7   | 2,525.6   | 2,9   |
| Depreciation, amortisation and impairment losses                             | €m  | - 226.2   | - 264.3   | - 293.7   | - 355.6   | - 4   |
| Net profit for the period attributable to Deutsche Börse AG shareholders     | €m  | 1,003.9   | 1,079.9   | 1,209.7   | 1,494.4   | 1,7   |
| Earnings per share (basic)   | €   | 5.47      | 5.89      | 6.59      | 8.14      |       |
| Consolidated cash flow statement   |     |           |           |           |           |       |
| Cash flows from operating activities   | €m  | 926.1     | 1,412.0   | 908.9     | 2,483.6   | 2,    |
| Consolidated balance sheet   |     |           |           |           |           |       |
| Non-current assets   | €m  | 11,706.9  | 14,570.5  | 20,462.4  | 20,758.4  | 23,4  |
| Equity   | €m  | 6,110.6   | 6,556.1   | 7,742.4   | 9,060.9   | 10,1  |
| Non-current interest-bearing liabilities <sup>1</sup>                        | €m  | 2,286.2   | 2,637.1   | 3,037.3   | 4,123.4   | 7,0   |
| Performance indicators   |     |           |           |           |           |       |
| Dividend per share   | €   | 2.90      | 3.00      | 3.20      | 3.60      | 3     |
| Dividend payout ratio <sup>3</sup>   | %   | 53        | 51        | 49        | 44        |       |
| Employees (average annual FTEs)  |     | 5,835     | 6,528     | 8,855     | 10,143    | 11    |
| Deutsche Börse shares  |     |           |           |           |           |       |
| Year-end closing price   | €   | 140.15    | 139.25    | 147.1     | 161.40    | 18    |
| Average market capitalisation  | €bn | 24.0      | 27.7      | 27        | 30.9      |       |
| Rating key figures   |     |           |           |           |           |       |
| Net debt / EBITDA  |     | 1.0       | 1.0       | 2.0       | 1.2       |       |
| Free Funds from Operations (FFO) / net debt                                  | %   | 79        | 76        | 38        | 68        |       |

Bonds that will mature in the following year are reported under "other current liabilities"
 Proposal to the Annual General Meeting 2024.
 The ratios for the years 2019–2020 have been adjusted. The dividend payout ratio is determined using reported net profit.
 Amount based on the proposal to the Annual General Meeting 2024.

#### Combined management report

#### Deutsche Börse:

Fundamental information about the Group Strategy and steering parameters Economic situation

#### Non-financial declaration

#### **ESG** governance

- ESG targets Employees Customers and markets Social environment EU Taxonomy Risk report Report on opportunities Report on expected developments Report on post-balance sheet date events Corporate governance statement
- Deutsche Börse AG
- (disclosures based on HGB)

Takeover-related disclosures

Consolidated financial statements/notes

Remuneration report

Further information

# Non-financial declaration

We refine the ESG activities for Deutsche Börse Group in a process of continuous dialogue with our stakeholders. We report on the core aspects of our value creation process on the basis of our comprehensive materiality analysis.

The combined non-financial declaration for Deutsche Börse Group and the parent Deutsche Börse AG meets the requirements of sections 289b-e and 315b-c HGB and Regulation (EU) 2020/852 of the European Parliament and the European Council of 18 June 2020 on the establishment of a framework to facilitate sustainable investment and amending Regulation (EU) 2019/2088 (in the following EU Taxonomy). For the mandatory disclosure on our business model and the involvement of company management we refer to the chapters "Deutsche Börse: Fundamental information about the Group" and "Strategy and steering parameters".

In terms of the materiality analysis, description of management approaches and selected KPI the combined non-financial declaration follows the GRI (2021) standards. A detailed overview of all GRI indicators (GRI index) is available on our homepage. Further detailed information that is referenced in this report does not form part of the combined management report itself unless explicitly stated. To the extent that no explicit statements are made for the parent company, qualitative information within the meaning of the combined management report applies equally to Deutsche Börse Group and the parent company Deutsche Börse AG. In some cases, quantitative details concerning the parent entity and subsidiaries consolidated for the first time are disclosed separately.

In the course of our materiality analysis we continuously determine and evaluate the expectations and requirements of relevant internal and external

stakeholders. In the year 2023 we surveyed several internal stakeholders in order to validate the results from 2021. This did not give rise to any changes.

## **ESG** governance

Sustainability is of significant importance for the corporate strategy of Deutsche Börse Group. It is therefore an essential element of corporate governance at the level of both the Executive Board and the Supervisory Board. The Executive Board of Deutsche Börse AG takes all strategic decisions concerning sustainability matters at Deutsche Börse Group. It was supported in the reporting year by the interdisciplinary Group Sustainability Board, which is chaired by the CFO. The Group Sustainability Board is the central management board for sustainability topics in Deutsche Börse Group. It deals with company initiatives relating to environmental, social and governance topics (ESG). This includes advising on and monitoring the integration of sustainability into corporate planning and controlling. The Group Sustainability Board has been replaced by the Group Sustainability Committee as of 1 January 2024. The Group Sustainability Committee is the new central management unit for sustainability topics in Deutsche Börse Group. It is chaired by the Chief Sustainability Officer and supports and advises the Executive Board on all aspects of sustainability. The Group Sustainability Committee is intended to ensure the implementation of effective ESG practices in accordance with applicable policies and guidelines.

#### Combined management report

#### Deutsche Börse:

Fundamental information about the Group Strategy and steering parameters Economic situation

#### Non-financial declaration

ESG governance

#### ESG targets

- Employees
- Customers and markets
- Social environment
- EU Taxonomy
- Risk report
- Report on opportunities
- Report on expected developments
- Report on post-balance sheet date events
- Corporate governance statement
- Deutsche Börse AG
- (disclosures based on HGB)
- Takeover-related disclosures

Consolidated financial statements/notes

Remuneration report

Further information

The Group ESG Strategy department, which reports to the CEO, primarily provides support by continuously monitoring the ESG profile and climate strategy of Deutsche Börse Group. Responsibility for ESG reporting was transferred from Group ESG Strategy to the section Sustainability Reporting, which is part of the CFO function, on 1 October 2023.

At the Supervisory Board level, the Strategy and Sustainability Committee has dealt, in particular, with sustainable corporate governance and activities in the field of ESG at Deutsche Börse Group since 2021. In addition to embedding ESG in the work of the Supervisory Board in this way, it is particularly important for the board as a whole and in the other Supervisory Board committees, especially the Audit Committee, the Risk Committee and the Nomination Committee. Current, relevant sustainability aspects also form part of the training programme for the Executive Board and Supervisory Board and are dealt with in workshops and seminars.

## **ESG** targets

The following non-financial performance indicators have been identified as relevant for management and are divided according to the outcome dimensions of our value creation process, **employees**, **customers and markets and social environment** (see Corporate purpose and value creation process):

#### Non-financial key performance indicators

| Key performance indicators                          | Targets          | Actuals 2023    |  |  |
|---|------------------|-----------------|--|--|
| Employees   |                  |                 |  |  |
| Employee satisfaction <sup>1</sup>                  | >71.5%           | 73%             |  |  |
| Share of women in leadership positions <sup>2</sup> | >23%             | 23%             |  |  |
| Customer and markets                                |                  |                 |  |  |
| System availability (customer-facing IT)            | >99.5%           | >99.9%          |  |  |
| Social environment                                  |                  |                 |  |  |
| ESG ratings   | >90th percentile | 98th percentile |  |  |

1) Result without SimCorp

2) Group target for senior management

**Employees:** We use two key performance indicators for measuring employeerelated factors: The first indicator is used to measure employee satisfaction on an annual basis and to take action based on the results. The second indicator is used to calculate the percentage of women in leadership positions on an annual basis.

In terms of employee satisfaction, we have defined a result of more than 71.5 per cent approval in the annual People Survey as the target. With regard to the proportion of women in management positions, the Executive Board has set itself the target of achieving a proportion of over 23 per cent in upper management at global Group level by the end of 2023 as part of a voluntary commitment (see "Employees").

**Customers and markets:** As a provider of market infrastructure we maintain impartial, transparent and secure marketplaces. In this context we use our systems availability as a key performance indicator. A value of more than 99.5 per cent is the target for our systems availability (see section "System stability and availability").

#### Combined management report

Deutsche Börse:

Fundamental information about the Group Strategy and steering parameters Economic situation

#### Non-financial declaration

ESG governance

ESG targets

#### Employees

- Customers and markets
- Social environment
- EU Taxonomy
- Risk report
- Report on opportunities
- Report on expected developments
- Report on post-balance sheet date events
- Corporate governance statement
- Deutsche Börse AG
- (disclosures based on HGB)
- Takeover-related disclosures

Consolidated financial statements/notes

Remuneration report

Further information

**Social environment:** In terms of ESG ratings, our aim is to achieve a place in the 90th percentile in three leading independent ESG ratings (S&P, Sustainalytics, MSCI). (see section "ESG ratings").

Deutsche Börse Group updated its climate strategy and the relevant ESG targets in the financial year 2023 as part of the further development of its strategy "Horizon 2026" (see "Social environment"). For this reason, the nonfinancial performance indicators described the previous year, ESG net revenue growth and CO<sub>2</sub> emissions per workspace, are no longer considered by the Executive Board as relevant for management as of financial year 2023.

For other sustainability indicators that are not explicit ESG targets as defined in our Horizon 2026 growth strategy, such as our emissions of greenhouse gases and ESG products, we also refer to our GRI Index on our homepage.

The ESG risks are integrated into our Group-wide risk management approach. (see chapter "Risk report").

## Employees

The commitment and skills of our employees are a vital cornerstone for Deutsche Börse Group. Together with our core corporate values of performance, reliability, integrity, openness and responsibility they define our corporate culture. At the same time they form the basis of our commercial success. For this reason we have an active People strategy, promote diversity, equity and inclusion, and systematically measure how attractive we are as an employer.

## People strategy

Working in its four strategic dimensions (Attract, Develop, Engage, Lead), our People strategy aims to attract the best talents, to develop them, to enable them to engage effectively and to continue their personal and professional development. These four dimensions form the foundation for four multi-year initiatives. With these initiatives we want to create a flexible, sustainable working environment that offers our employees excellent working conditions.

We successfully put our hybrid working model into practice in the framework of Trust@Work. With this hybrid working model that spans teams and projects we create the conditions for effective cooperation and focus particularly on important moments at work, mental health and well-being. This process is backed up by DigitizeHR, an initiative to fully digitise our operating HR processes and provide actionable analytics. MissionGrow! is our initiative for improving development opportunities for our employees. We have revised our career model to increase transparency, offer equality of opportunity and create a culture of continuous feedback. Based on the results of our People Survey 2021 and 2022, the first improvements have been implemented and additional focus areas for the WorkFlows initiative defined, in order to make Groupwide corporate processes more efficient and user-friendly as well as to implement dedicated measures based on notable results. The initiatives were launched in 2020 for a period of three years. Most of the milestones have been reached, and the remaining topics were transferred to the line organisation as part of continuous improvement.

#### Combined management report

Deutsche Börse:

Fundamental information about the Group Strategy and steering parameters Economic situation

#### Non-financial declaration

- ESG governance
- ESG targets

#### Employees

- Customers and markets Social environment EU Taxonomy Risk report Report on opportunities Report on opportunities Report on expected developments Report on post-balance sheet date events Corporate governance statement Deutsche Börse AG
- (disclosures based on HGB)
- Takeover-related disclosures

Consolidated financial statements/notes

Remuneration report

Further information

## **Employer attractiveness**

We can only achieve lasting success if we attract and retain both new talents as well as specialized, experienced and engaged employees to Deutsche Börse Group and ensure they are enthusiastic about working for us as their employer of choice. In this spirit, we are continuously working on the implementation of our talent attraction strategy by considering the market situation and adjust it accordingly. Our strategy conveys the message that with us new talents become part of an international team that drives positive change and is characterised by curiosity and an open mind. We welcome people from all different origins, age groups and personal backgrounds, and want to give them the opportunity to grow with us. We achieve this via a number of employee development programmes. Internal training courses – on cloud technology, digital infrastructure and agile development methods, for example - are the logical continuation of these programmes and form the basis for structured retraining and further training. They are supplemented by mentoring programmes and personality-related training courses; on communication, taking responsibility or becoming a team player, for instance.

We expanded our existing range of development programmes in 2023. In particular we introduced activities for a structured programme intended to increase mobility between countries, locations and legal entities. In addition, we continued the LightUp! events for managers that were launched the previous year, which focus on refreshing competences and on expectations of modern managers. Taken as a whole, these formats strengthen our people development offering. Further information about participation by employees and managers in training and development measures can be found in the table "Key data on Deutsche Börse Group's workforce as of 31 December 2023".

In our annual staff survey, the People Survey, which also deals with subjects such as pervading strategy and teamwork, we got very satisfying marks for our attractiveness as an employer (82 per cent approval). The largely positive feedback underlines how Deutsche Börse Group stands for a working environment which makes it easy for staff to reconcile their career and their private life, with flexible models for working hours, allowances for childcare, part-time degree courses and part-time work. We also measure the average value of the two topics Strategic Alignment & Organisational Framework and Team Effectiveness & Collaboration annually. Our goal is to achieve an average value of more than 71.5 per cent in both topics. In 2023 we achieved a value of 73.0 per cent (without SimCorp). The following graph "Results of our annual People Survey 2023" shows what employees think about the subjects of understanding strategy and teamwork.

#### Combined management report

Deutsche Börse:

- Fundamental information about the Group
- Strategy and steering parameters
- Economic situation

#### Non-financial declaration

ESG governance

ESG targets

#### Employees

Customers and markets

Social environment

EU Taxonomy

Risk report

- Report on opportunities
- Report on expected developments
- Report on post-balance sheet date events
- Corporate governance statement
- Deutsche Börse AG
- (disclosures based on HGB)

Takeover-related disclosures

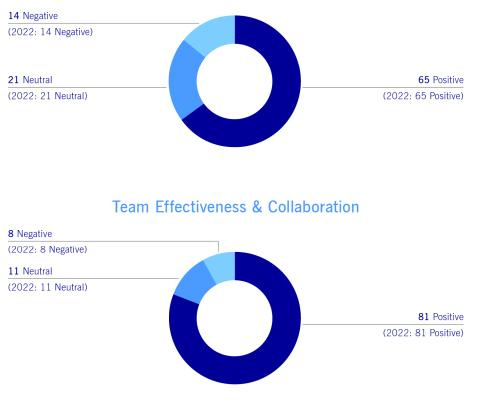
Consolidated financial statements/notes

Remuneration report

Further information



Strategic Alignment & Organisational Framework



## Promotion of diversity and inclusion

Deutsche Börse Group operates around the world. At our 56 locations around the world we have over 14,000 employees from the most diverse cultural backgrounds. Our diversity is not only apparent in the origins of our employees, however, but also in the breadth of professional expertise and the many other differences that make up each individual personality in our team.

We are convinced that this diversity is decisive for our global success. We see the wealth of individual characteristics and strengths as the key to fulfilling our corporate purpose. For this reason, we strive to create an inclusive working environment in which everyone feels welcome and where they feel comfortable about contributing their ideas.

We are a signatory of the "Diversity Charter" and "Women's Empowerment Principles (WEPs)" and acknowledge our corporate social responsibility as expressed in the Code of Conduct that applies throughout the Group. A public Diversity, Equity & Inclusion statement, in which we express our appreciation of all present and future employees and a Diversity, Equity & Inclusion policy constitute further elements of our diverse and inclusive working environment. We were also certified as a Fair Pay Analyst in 2023 for our successful endeavours to pay our staff regardless of their gender.

We do not tolerate any discrimination, whether on the grounds of age, gender, physical or health disability, sexual orientation and identity, ethnic origin or belief and irrespective of whether behaviour among employees or the placing of orders with third parties is concerned. We have therefore implemented processes designed to take equal treatment into consideration in the selection of staff and enable the Group to take prompt action whenever discrimination is suspected. Relevant cases were reported in 2023 either by our whistleblower system, to the respective Line Management or directly to the local Human Resources Department. All relevant cases requiring further remedial actions have

#### Combined management report

Deutsche Börse:

Fundamental information about the Group Strategy and steering parameters Economic situation

#### Non-financial declaration

ESG governance

ESG targets

#### Employees

Customers and markets Social environment EU Taxonomy Risk report Report on opportunities Report on expected developments Report on post-balance sheet date events Corporate governance statement Deutsche Börse AG (disclosures based on HGB) Takeover-related disclosures

Consolidated financial statements/notes

#### Remuneration report

Further information

been dealt in a fully compliant manner ensuring a high level of dignity, and closed.

Furthermore, we deliberately decided against the centralised management of our diversity, equity and inclusion programmes. The members of our Diversity, Equity & Inclusion council represent our global workforce and our different minorities; they inform and advise the Executive Board on initiatives and act as trusted third parties and personal contacts for the employees. The council strives to ensure that our everyday workspace continues to be a place where everyone feels appreciated and gets the opportunities they deserve. We also introduced the function of Chief Sustainability and Chief Diversity Officer in our Group in 2023, who is responsible for our diversity, equity and inclusion endeavours. The responsibilities of this dual role complement one another and underline the priority that we at Deutsche Börse Group give to all dimensions of environmental, social and governance policy. It remains a particular aspiration for us to increase the proportion of women at the management level. Our various programmes for promoting talent, and so also for qualifying women for management positions, contribute to the long-term advancement of women. In addition to our programmes, other measures include focused succession planning, as well as internal and external mentoring and training programmes. Exchanges among female colleagues are encouraged by an internal women's network. We provided special support for applicants and our employees directly and indirectly affected by the military conflict in Ukraine. We are also committed to providing better opportunities for underprivileged people through dedicated programmes. For details regarding targets for female quotas, please refer to the section entitled "Corporate governance statement – target figures for the proportion of female executives beneath the Executive Board" and the "Comparison with the forecast for 2023".

The results of our staff survey on diversity, equity and inclusion confirm that our employees feel that they are welcome here with us (90 per cent positive)

and that they are treated fairly and respectfully by their managers (94 per cent positive), regardless of their ethnic origins, their gender or their cultural background. This positive feedback reaffirms our intention to keep expanding our programme for diversity, equity and inclusion, in the spirit of creating a fully inclusive working environment.

## Staff developments

As at 31 December 2023, Deutsche Börse Group employed a total of 14,502 staff (women: 5,836; men: 8,643; other: 23; 31 December 2022: 11,078), drawn from 131 nationalities at 56 locations worldwide. The average number of employees in the reporting period was 12,187 (2022: 10,675). At Group level, this corresponds to an increase of around 14.2 per cent compared with the previous year.

Our fluctuation rate was 10.9 per cent (31 December 2022: 14.8 per cent). At the end of the year under review, the average length of service for the company was 6.7 years (2022: 6.8 years).

The number of Deutsche Börse AG's employees rose by 885 during the year under review to 2,657 as at 31 December 2023 (comprising 980 women and 1,677 men; 31 December 2022: 1,772). The average number of employees at Deutsche Börse AG in the 2023 financial year was 2,219 (2022: 1,752). On 31 December 2023, employees of Deutsche Börse AG worked at 8 locations.

For more details, please refer to the table entitled "Key data on Deutsche Börse Group's workforce as at 31 December 2023".



Remuneration report

Further information

## Key data on Deutsche Börse Group's workforce as of 31 December 2023 (part 1)

| Combined management report   |                                    | Deutsche Börse AG |        | Deutsche Börse Group |        |                |        |            |        |
|--|------------------------------------|-------------------|--------|----------------------|--------|----------------|--------|------------|--------|
| Deutsche Börse:  |                                    |                   |        |                      |        |                |        |            |        |
| Fundamental information about the Group                                    |                                    | All locations     |        | Germany              |        | Czech Republic |        | Luxembourg |        |
| Strategy and steering parameters   |                                    |                   |        | ·                    |        |                |        |            |        |
| Economic situation   |                                    | Male              | Female | Male                 | Female | Male           | Female | Male       | Female |
| Non-financial declaration  | Employees (Headcount) <sup>1</sup> | 1,677             | 980    | 2,350                | 1,608  | 847            | 559    | 794        | 509    |
| ESG governance   | 50 years and older                 | 454               | 171    | 696                  | 330    | 55             | 18     | 285        | 133    |
| ESG targets  | 40-49 years                        | 471               | 223    | 628                  | 401    | 281            | 140    | 232        | 148    |
| Employees  | 30–39 years                        | 554               | 410    | 779                  | 645    | 354            | 241    | 190        | 159    |
| Customers and markets  | Under 30 years                     | 198               | 176    | 247                  | 232    | 157            | 160    | 87         | 69     |
| Social environment   | Average age                        | 42                | 39     | 43                   | 40     | 37             | 35     | 44         | 41     |
| EU Taxonomy  | Employee classification            |                   |        |                      |        |                |        |            |        |
| Risk report  | Full-time employees                | 1,632             | 792    | 2,237                | 1,180  | 834            | 498    | 759        | 386    |
| Report on opportunities  | Part-time employees                | 45                | 188    | 113                  | 428    | 13             | 61     | 35         | 123    |
| Report on expected developments  | Length of service                  |                   |        |                      |        | ·              |        | ·          |        |
| Report on post-balance sheet date events<br>Corporate governance statement | Under 5 years (%)                  | 45                | 49     | 42                   | 46     | 53             | 58     | 38         | 39     |
|  | 5–15 years (%)                     |                   | 34     | 34                   | 33     | 43             | 41     | 26         | 26     |
| Deutsche Börse AG  | Over 15 years (%)                  | 20                | 17     | 24                   | 21     | 4              | 1      | 36         | 35     |
| (disclosures based on HGB)   | Staff turnover                     |                   |        |                      |        | ·              |        |            |        |
| Takeover-related disclosures   | Joiners                            | 199               | 137    | 274                  | 219    | 210            | 155    | 81         | 70     |
| Consolidated financial statements/notes                                    |                                    | 91                | 50     | 164                  | 109    | 81             | 38     | 52         | 42     |
|  | Training                           |                   |        |                      | 100    |                |        |            |        |
| Remuneration report  | Training days per employee (FTEs)  | 6.2               | 6.5    | 4.8                  | 5.5    | 5.4            | 5.9    | 5.7        | 4.4    |

1) Due to missing information (e.g. gender), headcounts of subcategories do not always add up to the total.

Further information

# Key data on Deutsche Börse Group's workforce as of 31 December 2023 (part 2)

| Combined management report               |                                    | Deutsche Börse Grou | 0        |        |        |      |        |                 |        |                |
|--|------------------------------------|---------------------|----------|--------|--------|------|--------|-----------------|--------|----------------|
| Deutsche Börse:                          |                                    |                     |          |        |        |      |        |                 |        |                |
| Fundamental information about the Group  |                                    | United Kingdom      | l.       | reland |        | USA  |        | Other locations |        |                |
| Strategy and steering parameters         |                                    |                     | <u> </u> |        |        |      |        |                 |        |                |
| Economic situation                       |                                    | Male                | Female   | Male   | Female | Male | Female | Male            | Female | Total          |
| Non-financial declaration                |                                    |                     |          |        |        |      |        |                 |        | (part 1 and 2) |
| ESG governance                           | Employees (Headcount) <sup>1</sup> | 496                 | 220      | 266    | 286    | 878  | 442    | 3,012           | 2,212  | 14,502         |
| ESG targets                              | 50 years and older                 | 140                 | 27       | 24     | 18     | 207  | 118    | 360             | 164    | 2,580          |
| Employees                                | 40-49 years                        | 149                 | 62       | 75     | 107    | 231  | 100    | 669             | 374    | 3,599          |
| Customers and markets                    | 30–39 years                        | 140                 | 88       | 79     | 98     | 260  | 114    | 1,061           | 772    | 4,989          |
| Social environment                       | Under 30 years                     | 67                  | 43       | 88     | 63     | 180  | 110    | 922             | 902    | 3,334          |
| EU Taxonomy                              | Average age                        | 42                  | 38       | 36     | 37     | 40   | 40     | 36              | 34     | 39             |
| Risk report                              | Employee classification            |                     |          |        |        |      |        |                 |        |                |
| Report on opportunities                  | Full-time employees                | 487                 | 209      | 265    | 252    | 875  | 433    | 2,964           | 2,120  | 13,522         |
| Report on expected developments          | Part-time employees                | 9                   | 11       | 1      | 34     | 3    | 9      | 48              | 92     | 980            |
| Report on post-balance sheet date events | Length of service                  |                     |          |        |        |      |        |                 |        |                |
| Corporate governance statement           | Under 5 years (%)                  | 55                  | 53       | 61     | 42     | 54   | 56     | 69              | 71     | 55             |
| Deutsche Börse AG                        | 5–15 years (%)                     | 37                  | 38       | 19     | 27     | 36   | 30     | 23              | 22     | 30             |
| (disclosures based on HGB)               | Over 15 years (%)                  | 8                   | 9        | 20     | 31     | 10   | 14     | 8               | 7      | 15             |
| Takeover-related disclosures             | Staff turnover                     |                     |          |        |        |      |        |                 |        |                |
|  | Joiners                            | 72                  | 38       | 42     | 47     | 119  | 53     | 473             | 371    | 2,225          |
| Consolidated financial statements/notes  | Leavers                            | 49                  | 27       | 53     | 18     | 108  | 49     | 295             | 241    | 1,330          |
|  | Training                           |                     |          |        |        |      |        |                 |        |                |
| Remuneration report                      | Training days per employee (FTEs)  | 1.4                 | 1.4      | 3.0    | 4.3    | 0.7  | 1.0    | 1.5             | 1.2    | 3.3            |

Further information

1) Due to missing information (e.g. gender), headcounts of subcategories do not always add up to the total.

## Combined management report

Deutsche Börse:

Fundamental information about the Group Strategy and steering parameters Economic situation

## Non-financial declaration

ESG governance ESG targets Employees

#### Customers and markets

- Social environment
- EU Taxonomy
- Risk report
- Report on opportunities
- Report on expected developments
- Report on post-balance sheet date events
- Corporate governance statement
- Deutsche Börse AG
- (disclosures based on HGB)
- Takeover-related disclosures

Consolidated financial statements/notes

Remuneration report

Further information

# **Customers and markets**

Regarding the value creation for our customers and our market, we have identified, in addition to the measurable performance indicator of system availability (see section "Strategy and steering parameters"), two other important qualitative parameters as part of our materiality analysis: information security and corporate responsibility. Our products and services contribute to increase transparency for market participants and to enable them to price in and integrate market developments, changes and transformations. In this way, we enable our customers and market participants to make better-informed decisions.

# System stability and availability

The availability of our customer-facing trading systems is an important indicator of the overall quality that we achieve when developing and operating our systems. Deutsche Börse AG operates its trading systems for the cash and derivatives markets as redundant server installations, distributed across two geographically separated, secure data centres. Should a trading system fail, it would be operated from the second data centre. Together with clients, Deutsche Börse successfully simulated this scenario again in 2023 – as well as the impact of local disruptions – within the scope of the FIA Test (the annual disaster recovery exercise conducted by the Futures Industry Association). This kind of disaster recovery test was also carried out after every larger software release. Other disruptions, such as technology malfunctions at individual workstations or personnel failures, were also tested. Our multiple testing of software, its verified roll-out and the seamless monitoring of servers, networks and applications has brought availability up to over 99.9 per cent in the reporting year. The plan is to introduce further technical measures to gain greater independence from providers of critical infrastructure technologies.

# Information security

Security in all its facets has a high priority and is a strong focus of our Group. This does not just involve ensuring the availability of all services, but also the confidentiality of all information and the integrity of data. The range of threats increased again in 2023, not least due to geopolitical challenges and additional conflicts. Deutsche Börse Group is faced with the reality that cyber threats continuously adopt the latest technologies and so develop at high speed, and we adapt our systems and processes accordingly. Global regulation also continues to develop in order to meet the challenges. Deutsche Börse Group uses an extensive framework of policies and processes, supplemented by specific controls and technical abilities based on the international security standard ISO/IEC 27001.

Deutsche Börse Group invests continuously in new security solutions, processes and projects, in order to address effectively the growing number of threats with state-of-the-art security technologies. Security measures are implemented at several levels (defence-in-depth), to reduce the risk of security incidents from individual error sources. To strengthen abilities to defend and protect against cyber-attacks, regular improvements are made to cyber-analysis, cyber-security automation, identification and prevention of attacks, vulnerability management, penetration testing and professional "white hat" attacks on the Group's own IT.

## Combined management report

#### Deutsche Börse:

Fundamental information about the Group Strategy and steering parameters Economic situation

## Non-financial declaration

ESG governance ESG targets Employees

## Customers and markets

- Social environment EU Taxonomy
- Risk report
- Report on opportunities
- Report on expected developments
- Report on post-balance sheet date events
- Corporate governance statement
- Deutsche Börse AG
- (disclosures based on HGB)
- Takeover-related disclosures

## Consolidated financial statements/notes

Remuneration report

Further information

In addition, the overarching security governance processes are optimised continuously in order to identify risks to IT systems and applications at an early stage and mitigate them. A key building block is the networking and reconnaissance of attack vectors in order to counter them without delay. This takes place via both digital interfaces and intensive exchanges as a member of national associations (Cyber Security Sharing and Analytics, CSSA), trade associations (World Federation of Exchanges, GLEX) and international networks (Financial Services Information Sharing and Analysis Center, FS-ISAC and the Cyber Information and Intelligence Sharing Initiative, CIISI-EU) which contribute significantly towards a forward-looking stance vis-à-vis cyber threats, and the development of strategies to fend off such threats. Furthermore, we are a member of the ECB's Euro Cyber Resilience Board for pan-European financial infrastructures (ECRB) and are in close contact with the DAX40 CERT/CISO working group and the Federal Office for Information Security (BSI).

The information security function checks that the information security and information security risk management requirements are adhered to; it also monitors the systemic integration of, and compliance with, security policies in the context of product and application development. We operate a situation centre (Cyber Emergency Response Team, CERT) to detect and assess threats from cybercrime at an early stage, and coordinate risk mitigation measures in cooperation with the business units. The security of Deutsche Börse Group is also defined via its ecosystem of suppliers and outsourcing partners, which are integrated into the security concept. These partners are also benchmarked against Group requirements and integrated into the risk assessment.

The effectiveness of physical security is also permanently reviewed, with similar assessments and measures. A new security system was implemented in the offices at the individual locations around the world in 2023.

For a description of the risks in connection with information security we refer to the section in the chapter "Risk report".

# ESG products

The Deutsche Börse Group can increase its information transparency for investors, founders, asset managers and market participants, but also for external observers, by including ESG aspects in its product portfolio – be it by integrating ESG ratings, data and/or analysis, or by reporting data on trading volumes for securities, derivatives, renewable energies and/or commodities. For an overview of our ESG products, we refer to the GRI index.

# Compliance

Responsible business operations imply adherence to laws and regulations; they are also based on the principle of integrity and ethically irreproachable conduct at all times. We have implemented a compliance management system (CMS), which aims to prevent misconduct and avoid liability and reputational risks for the Deutsche Börse Group, its legal representatives, executives and staff. Beyond business-related and regulatory compliance requirements, the focus is on continuously strengthening compliance awareness throughout the Group.

## Combined management report

Deutsche Börse:

Fundamental information about the Group Strategy and steering parameters Economic situation

## Non-financial declaration

ESG governance ESG targets Employees

#### Customers and markets

- Social environment
- EU Taxonomy
- Risk report
- Report on opportunities
- Report on expected developments
- Report on post-balance sheet date events
- Corporate governance statement
- Deutsche Börse AG
- (disclosures based on HGB)
- Takeover-related disclosures

## Consolidated financial statements/notes

## Remuneration report

## Further information

# Code of business conduct

Our Group's code of business conduct summarises the most important aspects with regard to corporate ethics and compliance as well as appropriate conduct. It is communicated to all employees in the Group and is available on the internet and intranet sites. Our code of business conduct summarises our core values and principles, which are intended to act as support for decision-making and enforce market integrity, transparency, efficiency and security. As a member of the AG Global Compact, Deutsche Börse AG is also committed to its principles, notably to support human and labour rights, to protect the environment and to work against corruption in all its forms, which includes extortion and bribery.

Objectivity and integrity are the guiding principles for employees of Deutsche Börse Group. Our management is fully aware of their function as role models and the importance of the "tone from the top", which makes it possible to draw the attention of every individual employee towards managing compliance risks, both within the Group and among market participants. In order to sustainably anchor these guiding principles, and to prevent the Group and its staff from legal sanctions and reputational damage, Group Compliance has implemented risk-based compliance and preventive measures.

# Compliance management system

An effective compliance management system (CMS) constitutes an indispensable element of good corporate governance. The Group Compliance function manages the CMS as a second line of defence function and ensures compliance with legislation, regulations and internal rules, and promotes best practice within the Group. In addition, the Group Compliance function monitors, controls and implements risk-based measures to mitigate risks with negative impacts (e.g. direct or indirect financial losses, regulatory penalties or reputational damage). On this basis the CMS provides the foundation for sustainable risk transparency; specifically, it facilitates the reduction of compliance risks in the areas of money laundering/terrorism financing, criminal offences, data protection, corruption, market manipulation, conflicts of interest and insider trading, as well as monitoring of requirements concerning financial sanctions and embargoes.

The appropriateness and effectiveness of the CMS are evaluated at least once a year on the basis of the individual CMS elements. The results are then presented to the Audit Committee of the Supervisory Board of Deutsche Börse AG. The CMS elements particularly comprise:

- Compliance risk analyses Identified and assessed risks provide the basis for determining the scope and focus of compliance activities and the management of the compliance risk profile.
- **Policies** Compliance requirements that are regularly updated in accordance with applicable legislation, regulations and defined compliance targets.
- Controls Regular and ad hoc controls are carried out to detect any compliance deficits.
- **Training** Creation of a compliance mindset and appreciation by means of compliance training.
- Reporting Regular and ad hoc reporting to the relevant stakeholders.
- Internal & external audits Independent and objective review of the CMS in terms of its suitability and effectiveness, and identification of improvement potential.
- Ongoing development of the CMS Projects and internal initiatives for the continuous development of the CMS.

## Combined management report

#### Deutsche Börse:

Fundamental information about the Group Strategy and steering parameters Economic situation

## Non-financial declaration

- ESG governance ESG targets
- Employees

## Customers and markets

Social environment

EU Taxonomy

Risk report

Report on opportunities

Report on expected developments

- Report on post-balance sheet date events
- Corporate governance statement
- Deutsche Börse AG
- (disclosures based on HGB)
- Takeover-related disclosures

Consolidated financial statements/notes

## Remuneration report

Further information

To ensure that the CMS is suitable and effective, and to reflect increasing complexity and growing regulatory demands, the CMS is regularly enhanced and improved. When determining the focus and improvements of the CMS, we are guided by applicable prudential legislation and regulatory requirements, as well as by the recommendations of internationally accepted standards. Based on these standards, Group Compliance identifies fields of action and measures to continuously adapt the CMS to changing requirements.

# Compliance organisational structure

The Group Chief Compliance Officer reports directly to the Executive Board of Deutsche Börse AG. Compliance reporting comprises the relevant compliance risks in the context of the compliance mandate, as well as other compliancerelevant information and activities.

The Group Compliance Committee is an interdisciplinary committee at management level that aims to support and advise the respective Executive Boards and Compliance functions within Deutsche Börse Group on compliance topics. Committee members are the senior managers of the business units, the Chief Compliance Officers and representatives of the relevant control functions for the Group as a whole.

In the context of the current geopolitical events and the resulting potential economic and political consequences, Deutsche Börse continues to analyse which risks could have an impact in the individual business areas and which measures need to be taken and implemented.

# Data protection/protection of personal data

Data protection serves to protect the personal data of individuals. It aims to protect the privacy of employees and customers, but also of third parties, such as service providers. To guarantee data protection, personal data may only be processed on the basis of a corresponding justification and in compliance with the principles of data protection.

We again took steps to comply with data protection legislation in 2023, particularly in terms of appropriate and transparent processing of personal data, and continuously developed our processes. The Executive Board appointed a data protection officer years ago and established the Group data protection function, which helps to ensure compliance with the data protection framework, itself based on the EU General Data Protection Regulation. It also drives the sustained development of a data protection culture in Deutsche Börse Group, which takes current commercial requirements and legislative changes into account by means of training courses and awareness activities.

The Group data protection function assumes the role of data protection officer for Group companies, insofar as this is required by law and it has been given the mandate as a central function. In this regard, the data protection function in-forms and advises the individual legal entities on data protection requirements. The data protection function also serves as a contact for data protection authorities, and supports the business units in their assessments of the data protection risks.

The data protection function's framework, as a second line of defence, is incorporated into the structure of our compliance safeguards. The data protection officers inform the respective Executive Boards annually and in an eventrelated manner on the status of data protection within the company and the measures to expand the data protection framework.

#### Combined management report

Deutsche Börse:

Fundamental information about the Group Strategy and steering parameters

Economic situation

## Non-financial declaration

ESG governance

ESG targets

Employees

Customers and markets

## Social environment

EU Taxonomy

Risk report

- Report on opportunities
- Report on expected developments
- Report on post-balance sheet date events
- Corporate governance statement
- Deutsche Börse AG
- (disclosures based on HGB)
- Takeover-related disclosures

Consolidated financial statements/notes

Remuneration report

## Further information

## Key figures: corruption and data protection

|   |   | 2023  | 2022  |
|---|---|-------|-------|
| Corruption  |   |       |       |
| Prosecuted corruption cases   |   | 0     | 0     |
| Percentage of business units for which measures have been taken to address corruption risks           | % | 100   | 100   |
| Number of employees who were trained in ABC measures (anti-<br>bribery and corruption) <sup>1,2</sup> |   | 8,181 | 1,563 |
| Data protection   |   |       |       |
| Number of justified customer complaints relating to data protec-<br>tion                              |   | 0     | 0     |

Employees of Deutsche Börse Group must repeat the web-based ABC training every two years. The training was revised in 2023, which is why the number of participants is significantly higher than in 2022.
 The information is based on the employees that are connected to the central HR system. Group companies that are not connected to the HR system carry out compliance training on their own responsibility and not via the Group function.

# Social environment

Our value creation also goes far beyond the areas of direct concern to us as a company. Accordingly, for example, the environment, human rights issues in the supply chain or participation in financial centre initiatives fall within our focus.

# Environment

We endeavour to contribute to the Paris Climate Agreement with our business activities. In 2023, we have adapted our climate targets in line with current market standards towards a long-term climate strategy. This comprises near-term targets by 2030 and a net-zero target by 2045:

# Near-term targets:

- Scope 1 & 2: Deutsche Börse aims to reduce absolute scope 1 and 2 emissions by 42% by 2030 from a 2022 base year
- Scope 3: Deutsche Börse targets to reduce absolute scope 3 emissions from fuel and energy-related activities, business travel and employee commuting by 42% by 2030 from a 2022 base year
- Scope 3 Supplier Engagement: Deutsche Börse aims that 87% of its suppliers, as measured by its emissions of purchased goods and services and capital goods, will have science-based targets by 2028

# Net-zero target:

• Scope 1, 2 & 3: Deutsche Börse strives to reduce its absolute Scope 1, 2 and 3 emissions by 90% by 2045, from a 2022 base year

These targets are to be validated by the Science-Based Targets Initiative in the first quarter of 2024. To achieve our targets, we will develop a transition plan in 2024, which will contain dedicated emission reduction measures.

We provide our stakeholders with transparent information about our environmental performance in our annual GRI Index. Last year we also published a progress report on the basis of the TCFD recommendations. This report summarises the information about how we deal with climate risks and opportunities and our science-based targets. Further information can be found on our homepage.

## Combined management report

- Deutsche Börse:
- Fundamental information about the Group Strategy and steering parameters Economic situation

## Non-financial declaration

- ESG governance ESG targets Employees
- Customers and markets

# Social environment

EU Taxonomy

Risk report

- Report on opportunities
- Report on expected developments
- Report on post-balance sheet date events
- Corporate governance statement
- Deutsche Börse AG
- (disclosures based on HGB)
- Takeover-related disclosures

Consolidated financial statements/notes

Remuneration report

Further information

# Stakeholder engagement

We continuously review the regulatory requirements and the demands made of us by rating agencies and (voluntary) market standards and initiatives. At the same time, we permanently and systematically seek dialogue with our internal and external stakeholders and thus determine the focus topics of our work. To do so we use investor days, employee and customer surveys, discussions with rating agencies and society at large, involvement in various initiatives and our regular materiality analysis, in which we ask our stakeholders about our company and our impact on society and the economy. Regarding the initiatives that we support, we refer to our homepage.

# **ESG** ratings

We use this external validation of our own ESG efforts through ESG ratings to continuously improve and sharpen our ESG profile. Insights from the ESG rating processes were also factored into our materiality analysis. The following rating agencies measure the sustainability performance of Deutsche Börse AG every year and play a particularly important role for us:

## ESG Ratings

|                | Rat  | ing  |
|----------------|------|------|
| Rating agency  | 2023 | 2022 |
| S&P            | 70   | 79   |
| Sustainalytics | 83   | 82   |
| MSCI           | AAA  | AAA  |

- --

# Human rights

Our management approach for a Group-wide commitment to sustainability includes respect for human rights both in the supply chain and within the company. We have therefore published a Deutsche Börse Group Statement on Human Rights. It relates to Deutsche Börse AG and its subsidiaries and covers our relationships with employees, suppliers and customers. For this purpose, Deutsche Börse AG and centrally-serviced Group companies require their suppliers to comply with ethical standards of conduct in their dealings with employees, suppliers, customer and other third parties. This takes place in accordance with our Code of conduct for suppliers, the Code of business conduct and the policy statement on the human rights strategy of Deutsche Börse AG in accordance with section 6 (2) Supply Chain Due Diligence Act (LkSG).

## Combined management report

Deutsche Börse:

Fundamental information about the Group Strategy and steering parameters Economic situation

## Non-financial declaration

- ESG governance
- ESG targets
- Employees
- Customers and markets
- Social environment

## EU Taxonomy

- Risk report
- Report on opportunities
- Report on expected developments
- Report on post-balance sheet date events
- Corporate governance statement
- Deutsche Börse AG
- (disclosures based on HGB)
- Takeover-related disclosures

Consolidated financial statements/notes

## Remuneration report

## Further information

# EU Taxonomy

The EU Taxonomy is a key EU measure to implement the European Green Deal and the Sustainable Finance action plan which are intended to achieve climate-neutrality by 2050. The EU Taxonomy is a classification system that categorises economic activities as environmentally sustainable in terms of the following six environmental objectives:

- Climate change mitigation
- Climate change adaptation
- Sustainable use and protection of water and marine resources
- Transition to a circular economy
- Pollution prevention and control
- Protection and restoration of biodiversity and ecosystems

Article 8 of the EU Taxonomy defines the disclosure requirements for the proportion of turnover, capital and operating expenditure derived from and related to environmentally sustainable economic activities as well as energy production from nuclear energy and fossil gas.

# Principles for determining the proportion of Taxonomy-eligible environmentally sustainable economic activities

## Turnover

The Taxonomy-eligible turnover is divided by the Group's total turnover to determine the proportion of Taxonomy-eligible turnover. The denominator is based on sales in accordance with IAS 1.82(a) as presented in the consolidated statement of comprehensive income. For further details, please refer to note 4, table "Composition of our net revenues" (Part 1-2)"), column "Net revenues 2023"). For financial year 2023 we have not identified any Taxonomy-eligible turnover within the scope of application of the delegated acts.

# Capital and operating expenditure

The proportion of Taxonomy-eligible capital expenditure (CapEx) is determined by dividing the Taxonomy-eligible capital expenditure by total additions to intangible and tangible assets. For further details, see note 10, table "Intangible assets" and note 11, table "Property, plant and equipment (incl. right-of-use assets)", lines "Additions".

Likewise, to determine the proportion of Taxonomy-eligible operating expenditure (OpEx), the Taxonomy-eligible operating expenditure is divided by the Group's total operating expenditure. For further details, see note 6, table "Composition of other operating expenses".

For financial year 2023 we have not identified any Taxonomy-eligible capital or operating expenditure within the scope of application of the delegated acts.

Energy production from nuclear energy and fossil gas

For financial year 2023 we have not identified any economic activities at Deutsche Börse Group involving energy production from nuclear energy and fossil gas.

The following tables provide an overview of the proportion of Taxonomy-eligible environmentally sustainable economic activities for the 2023 financial year:

| Combined management report               | Turnover   |          |          |       |                |          |          |          |                 |          |            |            |            |          |          |        |           |         |             |              |               |           |         |
|--|--|----------|----------|-------|----------------|----------|----------|----------|-----------------|----------|------------|------------|------------|----------|----------|--------|-----------|---------|-------------|--------------|---------------|-----------|---------|
| Deutsche Börse:                          |  |          |          |       | Subs           | stantia  | l contri | bution   | criteria        | 1        |            | l criter   | ia ("Do    | oes No   | ot Sig   | nifica | ntly      |         |             |              |               |           |         |
| Fundamental information about the Group  |  |          |          |       |                |          |          |          |                 |          | Harm       | ")         |            |          |          |        |           |         |             |              |               |           |         |
| Strategy and steering parameters         |  |          |          | 33    |                |          |          |          |                 |          |            |            |            |          |          |        |           |         |             |              |               |           |         |
| Economic situation                       |  |          |          | 2023  |                |          |          |          |                 |          |            |            |            |          |          |        |           |         |             |              |               |           |         |
| Non-financial declaration                |  |          |          | year  | uo             | ion      |          |          |                 |          | ы          | tion       |            |          |          |        |           |         |             |              |               |           |         |
| ESG governance                           |  |          |          | /er,  | Mitigation     | daptatio |          |          |                 |          | Mitigation | aptatio    |            |          |          |        |           | s       | Proport     | ion of       |               |           |         |
| ESG targets                              |  |          |          | ILINO | Mit            | Ada      |          |          | ≥               |          | Mit        | Ada        |            |          | ≥        |        |           | uarc    |             | nomy         |               |           |         |
| Employees                                |  |          |          | of T  | ange           | ange     |          |          | nond            |          | ange       | ange       |            |          | nond     |        |           | afeg    | aligned     | (A.1.)<br>or |               |           |         |
| Customers and markets                    |  |          | л.       | ion   | Ğ              | Ğ        |          | E        | EC              | rsity    | ç          | Ğ          |            | E        | r Eco    | 1 1    | (1) I I I | E S     | -eligible ( |              | Category      | Categ     | ory     |
| Social environment                       | Economic Activities  | Code     | rnov     | oport | Climate        | Climate  | Nater    | ollution | Circular        | Biodiver | Climate    | Climate    | Vater      | ollution | Circular |        |           | Minimum | turnover    |              | enabling      | transitio |         |
| EU Taxonomy                              |  | ပိ       | <b>P</b> | Å.    | 0              | -        | _        | <u> </u> | -               |          |            | -          | _          | Δ.       |          |        |           |         |             | 2022         | activity<br>- | activ     | ity<br> |
| Risk report                              |  |          | in €m    | 1     | % Y; N<br>N/EI |          |          |          | I; Y;N<br>LN/EI |          | Y/IN       | Y/N        | Y/N        | Y/N      | N Y      | /N     | Y/N       | Y/N     |             | %            | E             |           | I       |
| Report on opportunities                  | A. TAXONOMY-ELIGIBLE ACTIVITIES  | <u> </u> |          |       |                |          |          |          |                 |          | •          |            |            |          |          |        |           |         |             |              |               |           | -       |
| Report on expected developments          | A.1. Environmentally sustainable activities (Taxonomy-aligned)   |          |          |       |                |          |          |          |                 |          |            |            |            |          |          |        |           |         |             |              |               |           |         |
| Report on post-balance sheet date events | Turnover of environmentally sustainable activities (Taxonomy-  |          |          |       |                |          |          |          |                 |          |            |            |            |          |          |        |           |         |             |              |               |           |         |
| Corporate governance statement           | aligned) (A.1)   |          |          | _     | 0%             |          |          |          |                 |          |            |            |            |          |          |        |           |         |             | 0%           |               |           |         |
| Deutsche Börse AG                        | Of which enabling  |          |          |       | 0%             |          | 6 0%     | 6 0%     | % 0%            | 6 0%     |            | . <u> </u> | . <u> </u> |          |          |        |           |         |             | 0%           |               |           |         |
| (disclosures based on HGB)               | Of which transitional  |          |          |       | 0%             | <u></u>  |          |          |                 |          |            |            |            |          |          |        |           |         |             | 0%           |               |           |         |
| Takeover-related disclosures             | A.2 Taxonomy-eligible but not environmentally sustainable activi-<br>ties (not Taxonomy-aligned activities)          |          |          |       |                |          |          |          |                 |          |            |            |            |          |          |        |           |         |             |              |               |           |         |
| Consolidated financial statements/notes  |  |          |          |       |                |          |          |          | .; EL<br>L N/EI |          |            |            |            |          |          |        |           |         |             |              |               |           |         |
|  | Turnover of Taxonomy-eligible but not environmentally sustainable activities (not Taxonomy-aligned activities) (A.2) |          |          |       | 0% 0%          | 6 0%     | % 0%     | 6 0%     | % 0%            | 6 0%     |            |            |            |          |          |        |           |         |             | 0%           |               |           |         |
| Remuneration report                      | A. Turnover of Taxonomy-eligible activities (A.1+A.2)  |          |          |       | 0% 0%          | 6 0%     | 6 0%     | 6 0%     | % 0%            | 6 0%     |            |            |            |          |          |        |           |         |             | 0%           |               |           | _       |
|  | B. TAXONOMY-NON-ELIGIBLE ACTIVITIES  |          |          |       |                | _        |          |          |                 |          |            |            |            | _        |          |        |           |         |             |              |               |           | _       |
| Further information                      | Turnover of Taxonomy-non-eligible activities   |          | 5,133.2  | 2 10  | 0%             |          |          |          |                 |          |            |            |            |          |          |        |           |         |             |              |               |           | _       |
|  | TOTAL  |          | 5,133.2  | 2 10  | 0%             |          |          |          |                 |          |            |            |            |          |          |        |           |         |             |              |               |           | _       |

Capital expenditures (CapEx)

| Combined management report               |  |      |       |       | Subs       | tantial | contrib | ution c  | riteria |          | DNSH<br>Harm" |         | a ("Doe | es Not    | Signifi  | cantly  |         |                        |          |              |
|--|--|------|-------|-------|------------|---------|---------|----------|---------|----------|---------------|---------|---------|-----------|----------|---------|---------|------------------------|----------|--------------|
| Deutsche Börse:                          |  |      |       |       |            |         |         |          |         |          |               | ,       |         |           |          |         |         |                        |          |              |
| Fundamental information about the Group  |  |      |       | 023   |            |         |         |          |         |          |               |         |         |           |          |         |         |                        |          |              |
| Strategy and steering parameters         |  |      |       | 50    | <b>_</b>   | 5       |         |          |         |          | <b>_</b>      | 5       |         |           |          |         |         |                        |          |              |
| Economic situation                       |  |      |       | year  | Mitigation | aptatio |         |          |         |          | tigation      | aptatio |         |           |          |         |         | Proportion of          |          |              |
| Non-financial declaration                |  |      |       | ĔX,   | Mitig      | Adap    |         |          | >       |          | Mitig         | Adap    |         |           | >        |         | ards    | Taxonomy               |          |              |
| ESG governance                           |  |      |       | f Cal | nge        | nge     |         |          | mor     |          | nge           | nge     |         |           | imor     |         | ifegu   | aligned (A.1.)         |          |              |
| ESG targets                              |  |      |       | on of | Cha        | Cha     |         | _        | Ecol    | sity     | Chai          | Cha     |         | _         | Ecol     | sity    | n Sa    | or<br>-eligible (A.2.) | Category | Category     |
| Employees                                | Economic Activities  | Ð    | ы     | onti  | ıate       | Climate | er      | ollutior | ular    | Biodiver | Climate       | Climate | er      | Pollution | Circular | diver   | Minimur | CapEx, year            | enabling | transitional |
| Customers and markets                    |  | Code | CapEx | Prop  | Clim       | Clin    | Water   | Poll     | Circula | Biod     | Clin          | Clin    | Water   | Poll      | Circ     | Biodive | Min     | 2022                   | activity | activity     |
| Social environment                       |  |      | in €n | ı     | % Y; N;    |         |         |          |         |          | Y/N           | Y/N     | Y/N     | Y/N       | Y/N      | Y/N     | Y/N     | %                      | E        | т            |
| EU Taxonomy                              |  |      |       | -     | N/EL       | N/EL    | N/EL    | N/EL     | N/EL    | N/EL     |               |         |         |           |          |         |         |                        |          |              |
| Risk report                              | A. TAXONOMY-ELIGIBLE ACTIVITIES  |      |       |       |            |         |         |          |         |          |               |         |         |           |          |         |         |                        |          |              |
| Report on opportunities                  | A.1. Environmentally sustainable activities (Taxonomy-aligned)   |      |       |       |            |         |         |          |         |          |               |         |         |           |          |         |         |                        |          |              |
| Report on expected developments          | CapEx of environmentally sustainable activities (Taxonomy-aligned)<br>(A.1)  |      |       | C     | 0% 0%      | 0%      | 0%      | 0%       | 0%      | 0%       |               |         |         |           |          |         |         | 0%                     |          |              |
| Report on post-balance sheet date events | Of which enabling  |      |       | C     | 0%         | 0%      | 0%      | 0%       | 0%      | 0%       |               |         |         |           |          |         |         | 0%                     |          |              |
| Corporate governance statement           | Of which transitional  |      |       | C     | 0% 0%      |         |         |          |         |          |               |         |         |           |          |         |         | 0%                     |          |              |
| Deutsche Börse AG                        | A.2 Taxonomy-eligible but not environmentally sustainable activi-<br>ties (not Taxonomy-aligned activities)            |      |       |       |            |         |         |          |         |          |               |         |         |           |          |         |         |                        |          |              |
| (disclosures based on HGB)               |  |      |       |       |            |         |         |          | EL;     |          |               |         |         |           |          |         |         |                        |          |              |
| Takeover-related disclosures             |  |      |       |       | N/EL       | N/EL    | N/EL    | N/EL     | N/EL    | N/EL     |               |         |         |           |          |         |         |                        |          |              |
| Consolidated financial statements/notes  | CapEx of Taxonomy-eligible but not environmentally sustainable ac-<br>tivities (not Taxonomy-aligned activities) (A.2) |      |       | 0     | 0% 0%      | 0%      | 0%      | 0%       | 0%      | 0%       |               |         |         |           |          |         |         | 0%                     |          |              |
| consolidated infancial statements/hotes  | A. CapEx of Taxonomy-eligible activities (A.1+A.2)   |      |       | (     | 0% 0%      | 0%      | 0%      | 0%       | 0%      | 0%       |               |         |         |           |          |         |         | 0%                     |          |              |
|  | B. TAXONOMY-NON-ELIGIBLE ACTIVITIES  |      |       |       |            | _       |         |          |         |          |               |         |         |           |          |         |         |                        |          |              |
| Remuneration report                      | CapEx of Taxonomy-non-eligible activities  |      | 301.2 | 100   | )%         |         |         |          |         |          |               |         |         |           |          |         |         |                        |          |              |
|  | TOTAL  |      | 301.2 | 100   |            |         |         |          |         |          |               |         |         |           |          |         |         |                        |          |              |

Further information

Operating expenditures (OpEx)

| Combined management report               |   |      |       |        | Subst      | antial   | contrib | oution c | riteria |         | DNSH<br>Harm'     |          | ia ("Doe | es Not  | Signific | cantly    |         |                           |          |              |
|--|---|------|-------|--------|------------|----------|---------|----------|---------|---------|-------------------|----------|----------|---------|----------|-----------|---------|---------------------------|----------|--------------|
| Deutsche Börse:                          |   |      |       |        |            |          |         |          |         |         | Tiaim             | ,        |          |         |          |           |         |                           |          |              |
| Fundamental information about the Group  |   |      |       | m      |            |          |         |          |         |         |                   |          |          |         |          |           |         |                           |          |              |
| Strategy and steering parameters         |   |      |       | 2023   | _          | Ę        |         |          |         |         | _                 | Ę        |          |         |          |           |         |                           |          |              |
| Economic situation                       |   |      |       | ear    | ation      | aptation |         |          |         |         | ation             | aptation |          |         |          |           |         |                           |          |              |
| Non-financial declaration                |   |      |       | Ϋ́, Υ  | Mitigation | Adap     |         |          | _       |         | <b>Mitigation</b> | Adap     |          |         |          |           | ards    | Proportion of<br>Taxonomy |          |              |
| ESG governance                           |   |      |       | opi    | nge I      |          |         |          | Clinot  |         | l ag              | lge /    |          |         | lom      |           | fegu    | aligned (A.1.)            |          |              |
| ESG targets                              |   |      |       | on of  | Char       | Change   |         | _        | Ecor    | sity    | Char              | Char     |          | _       | Ecor     | sity      | n Sa    | or<br>-eligible (A.2.)    | Category | Category     |
| Employees                                | Economic Activities   | a)   | ×     | portic | mate       | Climate  | er      | ollution | ular    | 5       | Climate           | mate     | ater     | Ilution | Circular | 3iodiver: | Minimur | OpEx, year                | enabling | transitional |
| Customers and markets                    |   | Code | OpEX  | Prop   | Clin       | Clin     | Water   | Poll     | Circula | Biodive | Clir              | Clin     | Wat      | Poll    | Circ     | Bioc      | Min     | 2022                      | activity | activity     |
| Social environment                       |   |      | in €m | %      | 6 Y; N;    |          |         |          |         |         | Y/N               | Y/N      | Y/N      | Y/N     | Y/N      | Y/N       | Y/N     | %                         | E        | т            |
| EU Taxonomy                              |   |      |       |        | N/EL       | N/EL     | N/EL    | N/EL     | N/EL    | N/EL    | ·                 |          | ·        |         |          |           |         |                           |          |              |
| Risk report                              | A. TAXONOMY-ELIGIBLE ACTIVITIES   |      |       |        |            |          |         |          |         |         |                   |          |          |         |          |           |         |                           |          |              |
| Report on opportunities                  | A.1. Environmentally sustainable activities (Taxonomy-aligned)  |      |       |        |            |          |         |          |         |         |                   |          |          |         |          |           |         |                           |          |              |
| Report on expected developments          | OpEx of environmentally sustainable activities (Taxonomy-aligned)<br>(A.1)  |      |       | 0%     | 6 0%       | 0%       | 0%      | 0%       | 0%      | 0%      |                   |          |          |         |          |           |         | 0%                        |          |              |
| Report on post-balance sheet date events | Of which enabling   |      |       | 0%     | 6 0%       | 0%       | 0%      | 0%       | 0%      | 0%      | ·                 |          |          |         |          |           |         | 0%                        | · · · ·  |              |
| Corporate governance statement           | Of which transitional   |      |       | 0%     | 6 0%       |          |         |          |         |         |                   |          |          |         |          |           |         | 0%                        |          |              |
| Deutsche Börse AG                        | A.2 Taxonomy-eligible but not environmentally sustainable activi-   |      |       |        |            |          |         |          |         |         |                   |          |          |         |          |           |         |                           |          |              |
| (disclosures based on HGB)               | ties (not Taxonomy-aligned activities)  |      |       |        | EL.        | EL.      | EL.     | EL;      | EL.     | EL.     |                   |          |          |         |          |           |         |                           |          |              |
| Takeover-related disclosures             |   |      |       |        |            |          |         | N/EL     |         |         |                   |          |          |         |          |           |         |                           |          |              |
| Consolidated financial statements/notes  | OpEx of Taxonomy-eligible but not environmentally sustainable activ-<br>ities (not Taxonomy-aligned activities) (A.2) |      |       | 0%     | 6 0%       | 0%       | 0%      | 0%       | 0%      | 0%      |                   |          |          |         |          |           |         | 0%                        |          |              |
| Consolidated infancial statements/holes  | A. OpEx of Taxonomy-eligible activities (A.1+A.2)   |      |       | 0%     | 6 0%       | 0%       | 0%      | 0%       | 0%      | 0%      |                   |          |          |         |          |           |         | 0%                        |          |              |
| Remuneration report                      | B. TAXONOMY-NON-ELIGIBLE ACTIVITIES   |      |       |        |            |          |         |          |         |         |                   |          |          |         |          |           |         |                           |          |              |
|  | OpEx of Taxonomy-non-eligible activities  |      | 695.8 | 100%   | 6          |          |         |          |         |         |                   |          |          |         |          |           |         |                           |          |              |
| Further information                      | TOTAL   |      | 695.8 | 100%   | 6          |          |         |          |         |         |                   |          |          |         |          |           |         |                           |          |              |

# Nuclear and fossil gas related activities

| Combined management report                                 | Row | Nuclear energy-related activities   |    |
|--|-----|---|----|
| Deutsche Börse:<br>Fundamental information about the Group | 1.  | The undertaking carries out, funds or has exposures to research, development, demonstration and deployment of innovative electricity generation facilities that produce energy from nuclear pro-<br>cesses with minimal waste from the fuel cycle.  | No |
| Strategy and steering parameters<br>Economic situation     | 2.  | The undertaking carries out, funds or has exposures to construction and safe operation of new nuclear installations to produce electricity or process heat, including for the purposes of district heat-<br>ing or industrial processes such as hydrogen production, as well as their safety upgrades, using best available technologies. | No |
| Non-financial declaration                                  | 3.  | The undertaking carries out, funds or has exposures to safe operation of existing nuclear installations that produce electricity or process heat, including for the purposes of district heating or indus-<br>trial processes such as hydrogen production from nuclear energy, as well as their safety upgrades.                          | No |
| ESG governance   |     | Fossil-gas-related activities   |    |
| ESG targets  | 4.  | The undertaking carries out, funds or has exposures to construction or operation of electricity generation facilities that produce electricity using fossil gaseous fuels.  | No |
| Employees  | 5.  | The undertaking carries out, funds or has exposures to construction, refurbishment, and operation of combined heat/cool and power generation facilities using fossil gaseous fuels.   | No |
| Customers and markets<br>Social environment                | 6.  | The undertaking carries out, funds or has exposures to construction, refurbishment and operation of heat generation facilities that produce heat/cool using fossil gaseous fuels.   | No |

# EU Taxonomy

Risk report

Report on opportunities

Report on expected developments

Report on post-balance sheet date events

Corporate governance statement

Deutsche Börse AG

(disclosures based on HGB)

Takeover-related disclosures

# Consolidated financial statements/notes

Remuneration report

Further information

## Combined management report

Deutsche Börse:

- Fundamental information about the Group
- Strategy and steering parameters
- Economic situation
- Non-financial declaration

#### Risk report

## Risk profile Deutsche Börse Group

Regulatory classification
Goals and principles of risk management
Risk management approach
Economic and normative perspective
Risk-bearing capacity from an economic perspective
Organisational structure and reporting lines for risk management
Centrally coordinated risk management process
Overall assessment of the risk situation by the Executive Board

Report on opportunities

Report on expected developments

Report on post-balance sheet date events

Corporate governance statement

Deutsche Börse AG

(disclosures based on HGB) Takeover-related disclosures

## Consolidated financial statements/notes

## Remuneration report

Further information

# Risk report

We provide the infrastructure for dependable and secure capital markets and contribute constructively to its regulation. A responsible approach to risk management forms an integral part of our business model and our corporate strategy.

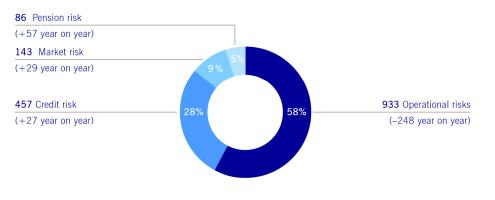
# Risk profile Deutsche Börse Group

# Overview of the risk profile and material changes compared with the previous year

DBAG is the Group parent company and thus the parent of all the companies that form part of Deutsche Börse Group. In key aspects its risk profile therefore represents risks at the level of its subsidiaries, which include providers of strictly regulated financial market infrastructure. Risk at Deutsche Börse Group is expressed in terms of required economic capital (REC), which is calculated on the basis of assumptions. Required economic capital as at 31 December 2023 amounted to  $\notin$ 1,619 million (2022:  $\notin$ 1,754 million). It is covered by a risk-bearing capacity, derived from shareholders' equity, of  $\notin$ 8,898 million (2022:  $\notin$ 7,742 million). The risks of Deutsche Börse Group are therefore covered by its risk-bearing capacity. Looking at the Group companies it can be said that DBG has a conservative risk profile and that it monitors and limits risks closely.

The required economic capital is made up of operational risks, financial risks (including credit and market risks), business risks and pension risks. The following chart shows the specific breakdown of risks as at 31 December 2023:

# Deutsche Börse Group's risk profile based on required economic capital in €m



There have been no material changes in the DBG risk profile compared to the previous year. The reduction of the required economic capital is partly due to a revision of scenarios at Clearstream Securities Services (€-81 million) and for non-banks. Including Crypto Finance in full caused credit risk to increase by €27 million and market price risk by €10 million. Methodological changes resulted in an increase of €57 million in the pension risk.

## Combined management report

- Deutsche Börse:
- Fundamental information about the Group
- Strategy and steering parameters
- Economic situation
- Non-financial declaration

## Risk report

Risk profile Deutsche Börse Group

## Regulatory classification

- Goals and principles of risk management Risk management approach Economic and normative perspective Risk-bearing capacity from an economic perspective Organisational structure and reporting lines for risk management Centrally coordinated risk management process Overall assessment of the risk situation by the Executive Board Report on opportunities Report on expected developments Report on post-balance sheet date events Corporate governance statement
- Deutsche Börse AG
- (disclosures based on HGB)
- Takeover-related disclosures

Consolidated financial statements/notes

## Remuneration report

Further information

In addition to the economic capital, which is measured by means of internal risk models, the normative perspective (regulatory capital requirements) is determined for the regulated companies.

# **Regulatory classification**

Within Deutsche Börse Group it is mainly the subsidiaries of Deutsche Börse AG (DBAG) that are subject to strict regulatory requirements. DBAG itself is not a bank and has not been classified as a financial holding company by the Bundesanstalt für Finanzdienstleistungsaufsicht, so it is not itself subject to supervision as a bank. DBAG aligns its risk management with the standards for companies, and parts of the standards for banks are applied if they are appropriate. In view of their economic importance we particularly discuss the banks in our Group, namely Clearstream Banking S.A., Clearstream Banking AG, Clearstream Fund Centre S.A. and Eurex Clearing AG. Further details are also provided for European Commodity Clearing AG as a central counterparty (CCP) according to the European Market Infrastructure Regulation (EMIR).

# Material developments compared with the previous year

Clearstream Fund Centre S.A., a separate legal entity, was established at the beginning of 2023 for the fund business of Clearstream Banking S.A. and Clearstream Banking AG. This is a subsidiary of DBAG. Business activities in the fund business are reported in the Fund Services segment. Clearstream Fund Centre S.A. is a bank and must meet CRR requirements in this respect. It is also regulated under MiFID, and one of its main purposes is to support customers to meet their regulatory fund requirements in accordance with MiFID.

DBAG acquired 100 per cent of the shares in SimCorp A/S in late October after a public takeover offer. The risks related to the acquisition of SimCorp have been examined and as at 31 December 2023 it was found that it does not materially change the overall risk profile of Deutsche Börse Group. The current integration of Axioma with SimCorp entails an increased operational risk in connection with the successful completion of the integration project.

Clearstream Banking AG and Clearstream Banking S.A. have to meet combined capital requirements (Complementary Approach Ratio) as from April 2023. These result from the capital requirements of the Central Securities Depositories Regulation (CSDR) and the Capital Requirements Regulation (CRR, for details see "Regulatory capital requirements and regulatory capital ratios").

Clearstream Banking S.A. remained affected in 2023 by Russia's large-scale invasion of Ukraine, which required a considerable amount of management attention. Developments continue to be monitored closely in order to analyse the various impacts of the Russia-Ukraine war. The main focus was on adapting processes and controls to the countermeasures that Russia has taken in response to western sanctions. Clearstream Banking S.A. started to reduce its customer relations to Russian state actors massively following the first invasion of Ukraine in 2014.

## Combined management report

#### Deutsche Börse:

- Fundamental information about the Group
- Strategy and steering parameters
- Economic situation
- Non-financial declaration

## Risk report

Risk profile Deutsche Börse Group

## Regulatory classification

- Goals and principles of risk management Risk management approach Economic and normative perspective Risk-bearing capacity from an economic perspective Organisational structure and reporting lines for risk management Centrally coordinated risk management process Overall assessment of the risk situation by the Executive Board Report on opportunities
- Report on expected developments
- Report on post-balance sheet date events
- Corporate governance statement
- Deutsche Börse AG
- (disclosures based on HGB) Takeover-related disclosures
- Consolidated financial statements/notes

#### Remuneration report

Further information

In terms of the Middle East conflict that broke out in October 2023, an analysis carried out across the Group did not determine any material impact on the overall risk profile.

Notes on material changes in substantial litigations as well as tax risks are described in more detail in note 25 "Financial liabilities and other risks" in the consolidated financial statements and are an integral part of this combined management report.

# **Relevant regulations**

Our banks follow international standards and comply with the minimum capital requirements set by the CRR. In addition, they rely on the banking processes to ensure the adequacy of capital and liquidity (Internal Capital Adequacy Assessment Process, ICAAP, and Internal Liquidity Adequacy Assessment Process, ILAAP), which comprise internal stress tests and constitute a core component of the risk management approach.

Our banks Clearstream Banking AG, Clearstream Banking S.A., Clearstream Fund Centre S.A. and Eurex Clearing AG calculate their regulatory capital requirements in line with the applicable CRR, which conforms to the first pillar of the Basel Standard for Bank Supervision. Eurex Clearing AG and European Commodity Clearing AG meet the CRR requirements and also the capital requirements of European Market Infrastructure Regulation (EMIR). Clearstream companies must also comply with the Minimum Requirements for Own Funds and Eligible Liabilities (MREL). The central securities depositories Clearstream Banking AG and Clearstream Banking S.A. are also subject to the Central Securities Depository Regulation (CSDR). For details see the section "Regulatory capital requirements and regulatory capital ratios". Eurex Clearing AG and European Commodity Clearing AG are authorised as central coun-terparties (CCPs) and are subject to the requirements of EMIR and the Recovery and Resolution of Central Counterparties (CCP RR) regime. By contrast, recovery and resolution plans for the Clearstream companies and Clearstream Fund Centre S.A. are ensured by their compliance with the EU Banking Recovery and Resolution Directive (BRRD).

In addition to the European requirements, there are national requirements of the Minimum Requirements for Risk Management (MaRisk) issued by the Federal Financial Supervisory Authority (Bundesanstalt für Finanzdienstleistungsaufsicht, BaFin), requirements of the German Banking Act as well as the circular 12/552 issued by the Financial Supervisory Authority of Luxembourg (Commission de Surveillance du Secteur Financier, CSSF) to be mentioned.

Other subsidiaries have different licences to provide services in the financial industry, which means they too are governed by extensive statutory requirements, including for risk management. Clearstream Banking AG maintains a central register within the meaning of the Electronic Securities Act (eWPG), for example. Eurex Repo GmbH and 360 Treasury Systems AG are also subject to specific provisions applicable to investment firms. Nodal Clear, LLC is a Derivatives Clearing Organisation (DCO) subject to regulation by the US Commodity Futures Trading Commission (CFTC). Crypto Finance AG is authorised to operate a securities business under Article 41 of the Swiss Financial Institution Act (FINIG), whereas Crypto Finance (Asset Management) AG is authorised as an asset manager for collective investment schemes under the Swiss Collective Investment Scheme Act (KAG). Both are subject to supervision by the Swiss Financial Market Supervisory Authority (FINMA). Our recently acquired subsidiary SimCorp is basically a non-regulated company. It was subject to the Danish Financial Supervisory Authority (DFSA) only because it was listed on the stock exchange. It was delisted from Nasdag Copenhagen on 30 October 2023 following the takeover by Deutsche Börse AG. With the delisting SimCorp is no longer subject to the Danish Financial Supervisory Authority

#### Combined management report

#### Deutsche Börse:

- Fundamental information about the Group Strategy and steering parameters Economic situation
- Non-financial declaration

#### Risk report

Risk profile Deutsche Börse Group Regulatory classification

## Goals and principles of risk management

Risk management approach Economic and normative perspective Risk-bearing capacity from an economic perspective Organisational structure and reporting lines for risk management Centrally coordinated risk management process Overall assessment of the risk situation by the Executive Board Report on opportunities Report on expected developments Report on post-balance sheet date events Corporate governance statement Deutsche Börse AG (disclosures based on HGB) Takeover-related disclosures

## Consolidated financial statements/notes

## Remuneration report

## Further information

(DFSA) and Nasdaq Copenhagen. For further details, see the section "Regulatory capital requirements and regulatory capital ratios".

The Bundesanstalt für Finanzdienstleistungsaufsicht (BaFin) and Bundesbank supervise our banks, Clearstream Banking AG, Eurex Clearing AG and Clearstream Holding AG. The CSSF and Banque Centrale du Luxembourg (BCL) supervise Clearstream Banking S.A. and Clearstream Fund Centre S.A. The public exchanges are the Frankfurter Wertpapierbörse (FWB) and Eurex Deutschland (futures exchange) (ED). Deutsche Börse AG is responsible for the operation of the Frankfurter Wertpapierbörse (Frankfurt Stock Exchange). Eurex Deutschland is operated by Eurex Frankfurt AG. The exchanges are supervised by the Hesse Exchange Supervisory Authority. The Hesse Exchange Supervisory Authority is responsible for operating and legal supervision. It is part of the Hesse Ministry for the Economy, Energy, Transport and Housing.

# Goals and principles of risk management

Deutsche Börse Group strives for a leading role in all our business areas. We provide the infrastructure for dependable and secure capital markets and are involved constructively in its regulation. We align our risk management approach with our business model and our corporate strategy.

Our risk management approach is based on the following principles: risk limitation, implementation of the business strategy in line with the risk appetite, and a reasonable relationship between risk and return.

In the course of growth by the business segments (e.g. organic growth, M&A activities, extension of the leading position in digital platforms for existing and new asset classes), risk management supports implementation of the strategy in line with the risk appetite by identifying risks, communicating clearly, limiting risks and monitoring. The aim is make well-founded strategic decisions within the boundaries of the defined risk appetite. Embedded cross-cutting risks such as ESG risks are also considered.

We aim to achieve an appropriate balance between risk and return. Internal risk management is based on the Group-wide detection and management of risk, see the chart "Interlocking business strategy and risk management strategy".

#### Combined management report

Deutsche Börse:

- Fundamental information about the Group
- Strategy and steering parameters
- Economic situation

Non-financial declaration

## Risk report

Risk profile Deutsche Börse Group Regulatory classification Goals and principles of risk management **Risk management approach** 

Economic and normative perspective Risk-bearing capacity from an economic perspective Organisational structure and reporting

- lines for risk management
- Centrally coordinated risk management process

proces

- Overall assessment of the risk situation
- by the Executive Board

Report on opportunities

- Report on expected developments
- Report on post-balance sheet date events

Corporate governance statement

Deutsche Börse AG

(disclosures based on HGB)


Takeover-related disclosures

```
Consolidated financial statements/notes
```

## Remuneration report

Further information

# Interlocking business strategy and risk management approach



# Risk management approach

# **Risk analysis**

We primarily adopt an economic perspective to quantify and aggregate risks. For the banks that are the focus of the following comments – particularly including Clearstream Holding AG, Clearstream Banking S.A. Clearstream Banking AG, Clearstream Fund Centre S.A. and Eurex Clearing AG - and the securities firms - in the Group, this is supplemented by the normative perspective, which is discussed in more detail in the section "Regulatory capital requirements and regulatory capital ratios (normative perspective)". The value at risk (VaR) model is the main tool for quantifying risks. The purpose of the VaR model is to determine the amount of economic capital – given a confidence interval of 99.9 per cent defined ex ante – required to cover very unlikely but possible losses incurred within twelve months. Moreover, we carry out stress tests in order to simulate extreme, yet plausible, events and their impact upon the Group's risk-bearing capacity. Complementary risk metrics have been established as an additional approach to risk monitoring, which serve as an early warning system for in-house risks. These risk metrics are based on operational risks (including IT and security risks, potential losses), credit, liquidity and business risks, as well as the indicators defined for recovery plans.

Stress tests are carried out in order to simulate separately and in aggregate extreme but plausible events for all material types of risk. They simulate the occurrence of extreme losses or the accumulation of large losses within a single year. Both hypothetical and historical scenarios are used and calculated for the banks and securities firms in the Group. Reverse stress tests are also carried out. They calculate which loss scenarios or liquidity squeezes would have to materialise for the risk-bearing capacity to be exceeded from a capital or liquidity perspective. Additional adverse scenarios are simulated for the relevant supervisory perspective (normative perspective) by the banks and securities firms. The recovery plans for the banks include additional recovery stress tests.

## Combined management report

- Deutsche Börse:
- Fundamental information about the Group
- Strategy and steering parameters
- Economic situation
- Non-financial declaration

## Risk report

Risk profile Deutsche Börse Group Regulatory classification Goals and principles of risk management Risk management approach

# Economic and normative perspective

Risk-bearing capacity from an economic perspective Organisational structure and reporting lines for risk management Centrally coordinated risk management process Overall assessment of the risk situation by the Executive Board Report on opportunities Report on opportunities Report on expected developments Report on post-balance sheet date events Corporate governance statement Deutsche Börse AG (disclosures based on HGB) Takeover-related disclosures

## Consolidated financial statements/notes

## Remuneration report

Further information

# **Risk mitigation**

The steps to mitigate material risks are described in detail in the sections "Operational risks", "Credit risk" and "Structure of the internal control system".

# Risk monitoring

We use quantitative and qualitative approaches and methods for risk monitoring, with the objective of providing as complete a picture as possible of our risk situation. To this end, the Group continuously reviews internal events with regard to their risk properties, whilst also considering regional as well as global developments. We are thus able to recognise and analyse existing risks; at the same time, it is able to swiftly and adequately respond to emerging risks, as well as to changes in the market or in the business environment.

Risk metrics are used to quantify the most important internal risks against set limits. These supplement the risk quantification from the economic perspective and serve to monitor management indicators other than the capital requirement, and non-quantifiable risks. Any under- or overshoot of the defined limits serves as an early warning signal, which is reported to the Executive Board on a monthly basis. Furthermore, any such breach immediately triggers the necessary analysis and risk mitigation processes.

Our risk management approach also includes a sustainable, long-term component. In addition to the current existing risks, additional risks are also considered over a horizon of twelve months. For this purpose, we have developed socalled risk maps tailored specifically for expected or upcoming regulatory requirements and IT and information security risks. In addition, other operational, business and financial risks are also assessed beyond a twelve-month period. The risk maps categorise risks according to their probability of occurrence, and their potential financial impact, and show how the results relate to environmental, social and governance (ESG) aspects.

# Economic and normative perspective

The economic perspective assesses risk positions arising from business operations. The normative perspective includes inputs from regulatory models. The economic perspective is used to derive the minimum required economic capital (REC), so that our risk-bearing capacity based on the statistical model applied is not exhausted more than once in 1,000 years.

From a normative perspective, regulatory capital requirements are the relevant management metrics. This means that risk management aims to meet the regulatory capital requirements for the banks and regulated securities companies in the Group. The economic and normative perspectives are used for risk management. The aim is therefore not only to meet the regulatory capital requirements, but also to ensure financial stability by means of the additional economic approach.

## Combined management report

#### Deutsche Börse:

- Fundamental information about the Group Strategy and steering parameters
- Economic situation
- Non-financial declaration

## Risk report

Risk profile Deutsche Börse Group Regulatory classification Goals and principles of risk management Risk management approach Economic and normative perspective **Risk-bearing capacity from an economic** 

# perspective

- Organisational structure and reporting lines for risk management Centrally coordinated risk management process Overall assessment of the risk situation by the Executive Board Report on opportunities
- Report on expected developments
- Report on post-balance sheet date events
- Corporate governance statement
- Deutsche Börse AG

(disclosures based on HGB) Takeover-related disclosures

## Consolidated financial statements/notes

## Remuneration report

## Further information

# Risk-bearing capacity from an economic perspective

At Group level we determine our risk-bearing capacity on the basis of reported equity in accordance with International Financial Reporting Standards (IFRSs). By contrast, Clearstream Holding AG, Clearstream Banking S.A., Clearstream Banking AG, Clearstream Fund Centre S.A., Eurex Clearing AG and European Commodity Clearing AG determine their economic risk-bearing capacity on the basis of their regulatory capital (for details, see the section "Regulatory capital requirements and regulatory capital ratios").

The risk management function measures the amount of economic capital regularly and compares this with the risk-bearing capacity to produce a management indicator. The regulated entities also use the normative perspective. The economic capital for the banks includes Clearstream Banking S.A., Clearstream Banking AG, Clearstream Fund Centre S.A. and Eurex Clearing AG. The following entities in particular are not banks: Deutsche Börse AG, Eurex Frankfurt AG (including Eurex Repo GmbH), European Energy Exchange AG (including ECC and Nodal), 360T Group, the entities in the Investment Management segment (Qontigo, Institutional Shareholder Services (ISS), Axioma) and Crypto Finance AG. The intention is to include SimCorp completely in 2024.

#### Composition of required economic capital

|                          | Deutsche B  | örse Group  | Credit ins  | stitutions  | Non-credit institutions |             |  |  |  |
|--------------------------|-------------|-------------|-------------|-------------|-------------------------|-------------|--|--|--|
| €m                       | 31 Dec 2023 | 31 Dec 2022 | 31 Dec 2023 | 31 Dec 2022 | 31 Dec 2023             | 31 Dec 2022 |  |  |  |
| Operational risks        | 933         | 1,181       | 529         | 551         | 404                     | 630         |  |  |  |
| Credit risk <sup>1</sup> | 457         | 430         | 326         | 369         | 100                     | 50          |  |  |  |
| Market risk              | 143         | 114         | 99          | 109         | 44                      | 5           |  |  |  |
| Pension risk             | 86          | 29          | 17          | 29          | 69                      | 0           |  |  |  |
| Business risk            | 0           | 0           | 0           | 0           | 0                       | 0           |  |  |  |
| Economic capital         | 1,619       | 1,754       | 971         | 1,058       | 617                     | 685         |  |  |  |
| Risk-bearing capacity    | 8,898       | 7,742       | 2,463       | 2,502       | 6,426                   | 5,224       |  |  |  |

1) Consolidation effect at Group level due to intercompany exposures versus DBAG.

The ratio of required risk capital to risk-bearing capacity remained below the defined maximum throughout the reporting period.

# Operational risks

Most of the risks in the Deutsche Börse Group are operational in nature. Operational risks comprise the unavailability of systems, service deficiency, damage to physical assets as well as legal offences and business practices (see the chart below: "Operational risk at Deutsche Börse Group"). Operational risks are measured using scenarios.

#### Combined management report

Deutsche Börse:

Fundamental information about the Group

Strategy and steering parameters

Economic situation

Non-financial declaration

## Risk report

Risk profile Deutsche Börse Group Regulatory classification Goals and principles of risk management

Risk management approach

Economic and normative perspective

# Risk-bearing capacity from an economic

## perspective

Organisational structure and reporting lines for risk management

Centrally coordinated risk management process

Overall assessment of the risk situation

by the Executive Board

Report on opportunities

Report on expected developments

Report on post-balance sheet date events

Corporate governance statement

Deutsche Börse AG

(disclosures based on HGB)

Takeover-related disclosures

## Consolidated financial statements/notes

## Remuneration report

## Further information

# Operational risk at Deutsche Börse Group

**Operational risk** 

|   | Ev  | vents   |   |
|---|---|---|---|
| Unavailability of<br>systems  | Service deficiency  | Damage to physical assets   | Legal disputes and business practice  |
| <ul><li>Trading</li><li>Clearing</li><li>Settlement</li></ul>   | <ul><li>Deficiency of trading-<br/>related services</li><li>Loss of customer cash</li></ul>     | <ul> <li>Damages to or<br/>destruction of<br/>buildings</li> <li>Damages to or<br/>destruction of data<br/>centres</li> </ul> | <ul> <li>Losses from ongoing<br/>legal conflicts</li> <li>Tax risks</li> <li>Theft of customer cash</li> <li>Employment practices</li> <li>Contract risks</li> <li>Breach of sanctions<br/>provisionsn</li> </ul> |
| $\uparrow \_ \uparrow$  | $\uparrow \_ \_ \uparrow$   | $\uparrow$  | $\uparrow \_ \uparrow$  |
|   | Possible  | root causes   |   |
| <ul> <li>Software flaws</li> <li>IT hardware flaws</li> <li>Inadequate<br/>information security</li> <li>Cyber crime</li> </ul> | <ul> <li>Human errors</li> <li>Flawed internal processes</li> <li>Flawed data supply</li> </ul> | <ul><li>Force majeure</li><li>Weather catastrophes</li><li>Terror</li></ul>   | <ul> <li>Legal violations</li> <li>Internal fraud</li> <li>External fraud</li> </ul>  |

In the context of implementing ESG rules into non-financial risk management, the relevant scenarios required to show the operational risk of subsidiaries are marked ESG. Existing risks have been classified. ESG risks have been analysed and quantified in this context as far as possible. In the course of this analysis the effects of ES-G risks were classified as immaterial and no new risks were identified.

We measure the availability of the systems as an important risk indicator. As an international exchange operator and innovative provider of market infrastructure, state-of-the-art IT is of the utmost importance for the Group to ensure that it can deliver its services smoothly and continuously. Special IT risk indicators for system availability have been defined in accordance with a defined risk appetite, to monitor the uptime and performance of the main IT systems in all units and business segments and to ensure that they remain within the defined parameters. Yellow and red limits are defined for this purpose, to enable the timely and transparent escalation and reporting of breaches to senior management. Since availability risk is the biggest operational risk for the Group, it is the subject of regular testing. This simulates the impact of a failure of our own systems or those of suppliers.

Risks can also arise if a service provided to a customer is inadequate and leads to complaints or legal disputes. For example, errors in the settlement of securities transactions due to product or process deficiencies or faulty manual input. The related processes are tested at least annually. Other sources of errors may lie with suppliers or defective products. We register complaints and formal objections as a key indicator of deficient processing risk.

## Combined management report

## Deutsche Börse:

Fundamental information about the Group Strategy and steering parameters Economic situation

Non-financial declaration

# Risk report

Risk profile Deutsche Börse Group Regulatory classification Goals and principles of risk management Risk management approach Economic and normative perspective

# Risk-bearing capacity from an economic perspective

Organisational structure and reporting lines for risk management Centrally coordinated risk management process Overall assessment of the risk situation

by the Executive Board

Report on opportunities

Report on expected developments

Report on post-balance sheet date events

Corporate governance statement

Deutsche Börse AG

(disclosures based on HGB) Takeover-related disclosures

## Consolidated financial statements/notes

Remuneration report

Further information

Natural disasters, accidents, terrorism or sabotage are other operational risks that could, for example, cause damage or destruction of a data centre. Business continuity processes are intended to avert significant financial losses.

Losses can also result from ongoing legal proceedings. These can occur if Deutsche Börse Group breaches laws or other stipulations, enters into inadequate contractual agreements or fails to monitor and observe the case law to a sufficient degree. Legal risks also include losses due to fraud and labour law issues.

Furthermore, losses resulting from insufficient anti-money-laundering controls, violations of competition law or of banking secrecy are included. Such risks can also arise if government sanctions are not observed, e.g. in case of conflicting requirements of different states, or in the event of breaches of other national or international regulations.

We take specific organisational measures to mitigate operational risks. Among them are emergency plans, measures to ensure information security and the physical safety of employees and buildings, insurance coverage, as well as compliance regulations and procedures. Comments on compliance requirements can be found in the section "Compliance".

# Contingency plans

It is vital for our Group to be able to provide our products and services with the greatest possible reliability, in order to retain the trust of customers and markets, and to meet our contractual obligations. We have to maintain our business operations and take precautions against failures. If our core processes and resources are not available, this represents not only a substantial risk for the entire Group but also even a potential systemic risk for the financial markets in general. A system of contingency plans has therefore been established throughout the Group (Business Continuity Management System, BCMS). This

covers all processes designed to ensure continuity of operations in the event of an emergency and reduces unavailability risk. Measures include precautions relating to all material resources (staff, systems, workspace, suppliers), including the redundant design of essential IT systems and the technical infrastructure, as well as emergency measures designed to mitigate the unavailability of staff or workspaces in core functions.

Our Group has introduced and tested a management process for emergencies that enables us to respond quickly and in a coordinated manner. This is intended to minimise the effects on business processes and on the market and to enable a quick return to regular operations. All business units have appointed emergency managers to act as central contacts and take responsibility during emergencies. The emergency managers inform the Executive Board or raise the alarm with them in the case of severe incidents. If the incident escalates, the Executive Board member responsible acts as the crisis manager or delegates this role. Our emergency plans are tested regularly by rehearsing critical situations as realistically as possible. Such tests are generally carried out unannounced.

# Information security

As digitalisation advances, the financial sector as a whole continues its technological development, which increases the risks of cyber-attacks. Attacks on company IT systems and on financial infrastructure are increasing worldwide and the Federal Office for IT Security (BSI) estimates the threat is greater than ever. Attacks with malware or distributed denial of service (DDoS) attacks represent major dangers, for instance.

## Combined management report

- Deutsche Börse:
- Fundamental information about the Group Strategy and steering parameters Economic situation
- Non-financial declaration

#### **Risk report**

Risk profile Deutsche Börse Group Regulatory classification Goals and principles of risk management Risk management approach Economic and normative perspective **Risk-bearing capacity from an economic** 

# perspective

- Organisational structure and reporting lines for risk management Centrally coordinated risk management process Overall assessment of the risk situation by the Executive Board Report on opportunities
- Report on expected developments
- Report on post-balance sheet date events
- Corporate governance statement
- Deutsche Börse AG

(disclosures based on HGB) Takeover-related disclosures

## Consolidated financial statements/notes

## Remuneration report

## Further information

Information security has a very high priority for Deutsche Börse Group. As already described in the section on information security in the chapter "Customers and markets", an extensive framework of policies and processes is used, in line with the international security standard ISO/IEC 27001, and is supplemented by specific inspections and technical abilities. Security solutions are continuously refined and monitored by an independent control function with a link to operational risk management.

# Physical security

Physical security is a high priority for us due to continuously changing global security risks and threats. Deutsche Börse AG has developed an integral risk management process to protect the company, its employees and values from internal and external attacks and threats – in a proactive as well as reactive manner. Analysts continuously assess the security situation at our locations and on business trips, and are in close contact with national and international authorities (Federal Criminal Police Office – BKA, Federal Office for the Protection of the Constitution – BfV, etc.), security service providers, and security departments of other companies. Multi-level security processes and controls ensure physical security at our locations. Physical access to buildings and values is monitored permanently; it is based on the access principle of "least privilege" (need-to-have basis).

# Insurance contracts

Operational risks that we do not wish to bear ourselves are transferred to insurance companies, if this is possible at a reasonable price. All insurance contracts are reviewed individually and regularly to identify potential for optimisation.

# Financial risk

We divide financial risk into credit, market price and liquidity risks.

# Financial risk at Deutsche Börse Group

# **Financial risk**

| Credit risk   | Market risk  | Liquidity risk   |
|---|--|--|
| <ul> <li>For collateralised and uncollateralised customer credits</li> <li>For collateralised and uncollateralised cash investments</li> <li>In securities lending</li> <li>Participation in default fund</li> <li>Outstanding liabilities</li> </ul> | <ul> <li>For securities</li> <li>For pension provisions</li> <li>In case of balance-sheet<br/>currency mismatches</li> </ul> | <ul> <li>For collateralised and uncollatoral-<br/>ised customer credits</li> <li>For collateralised and uncollatoral-<br/>ised cash investments</li> <li>For exposures towards other<br/>market infrastructures</li> <li>In securities lending</li> <li>For repayments of customer<br/>deposits</li> </ul> |

## Combined management report

Deutsche Börse:

- Fundamental information about the Group Strategy and steering parameters
- Economic situation
- Non-financial declaration

## Risk report

Risk profile Deutsche Börse Group Regulatory classification Goals and principles of risk management Risk management approach Economic and normative perspective

# Risk-bearing capacity from an economic perspective

Organisational structure and reporting lines for risk management Centrally coordinated risk management process Overall assessment of the risk situation by the Executive Board Report on opportunities Report on opportunities Report on post-balance sheet date events Corporate governance statement Deutsche Börse AG (disclosures based on HGB) Takeover-related disclosures

# Consolidated financial statements/notes

## Remuneration report

Further information

# Credit risk

Credit risk and counterparty default risk describe the danger that one of our counterparties might not settle its liabilities, or not settle them in full. The Group's credit risks result from the specific business models of our subsidiaries and DBAG's treasury investments.

Various risk metrics are used to measure and manage the credit risk of our subsidiaries. To derive the credit risk, the required economic risk capital is measured using Monte Carlo simulations and regulatory capital requirements as well as stress tests are used. Among other things the indicators include the extent to which individual clients make use of their credit facility and the concentration of credit. The measurement criteria also include the credit rating of the counterparties and the collateral provided. Reverse stress tests for banks show how many clients would have to default for the losses to exceed the risk-bearing capacity.

Both Clearstream Banking S.A. and Clearstream Banking AG extend credit to their customers to make securities settlement more efficient. This lending business may give rise to short-term receivables from counterparties of several billion euros, but differs fundamentally from the traditional bank lending business and the associated risk profile. Credit risk can also arise from cash investments, which are the responsibility of the Treasury function. Treasury invests both the company's own funds and those that our customers deposit with Clearstream Banking S.A. and Clearstream Banking AG; the funds are mostly invested on a secured basis.

Finally, there may be short-term unsecured credit balances at correspondence banks in the course of securities settlement. To manage and monitor the counterparty risk in the Group, the credit score of potential customers and counterparties to an investment is assessed before our subsidiaries enter into business relations. Our subsidiaries define safety margins for the collateral depending on the risk involved and review them continuously. We reduce our risk when investing funds belonging to Group companies and client deposits by distributing investments across multiple counterparties, all with a high credit quality, and by investing funds primarily in the short term and in secured form if possible. Investment limits are established for each counterparty on the basis of at least annual credit checks and using ad hoc analyses, as necessary.

In accordance with their terms and conditions, Eurex Clearing AG and European Commodity Clearing AG only enter into transactions with their clearing members. Clearing mainly relates to defined securities, rights and derivatives that are traded on specific stock exchanges. Eurex Clearing AG also offers this service for over-the-counter (OTC) products such as interest rate swaps and forward rate agreements. It acts as a central counterparty between the business parties. It reduces the resulting credit risk by offsetting receivables and by requiring clearing members to post collateral. These processes are part of an EMIR-compliant security system, which the central counterparties in the Group have implemented.

This backup system consists of different levels that prevent one or even several customer defaults from affecting the functioning of the central counterparties. As a first step, each clearing member must demonstrate a minimum amount of liable capital or, in the case of funds, assets under management. The second stage requires the daily provision of collateral in the form of money or credit-worthy and liquid securities (margins), which, at the request of the central counterparties, must be supplemented or even replaced by customers during the day if securities no longer meet the high quality requirements. It should be noted that the underlying risk measurement already factors in changes in prices and positions over the course of the day. In the third stage, all clearing participants are obliged to pay additional collateral into a default fund on a pro rata basis according to their individual risk profile.

## Combined management report

- Deutsche Börse:
- Fundamental information about the Group Strategy and steering parameters Economic situation Non-financial declaration

## Risk report

Risk profile Deutsche Börse Group Regulatory classification Goals and principles of risk management Risk management approach Economic and normative perspective

# Risk-bearing capacity from an economic perspective

Organisational structure and reporting lines for risk management Centrally coordinated risk management process Overall assessment of the risk situation by the Executive Board Report on opportunities Report on opportunities Report on expected developments Report on post-balance sheet date events Corporate governance statement Deutsche Börse AG (disclosures based on HGB) Takeover-related disclosures

## Consolidated financial statements/notes

## Remuneration report

## Further information

In addition to its own funds, Eurex Clearing AG has the option of drawing on a letter of comfort issued by Deutsche Börse AG. A maximum of €600 million is available, from which own equity payments can already be used on a pro rata basis in the security scheme described above. Third parties have no rights under this comfort letter. The contribution from Eurex Clearing AG to the overall payment waterfall in the event of a liquidation is €200 million. Before the collateral in the default fund is used, European Commodity Clearing AG provides prefinanced allocated own funds of €35 million. If all these funds are not sufficient, European Community Clearing AG can call up additional contributions to the default fund from non-defaulting clearing participants up to three times within 90 days. Before doing so, European Commodity Clearing AG must provide additional prefinanced allocated own funds of €15 million.

In addition, Eurex Clearing AG and European Commodity Clearing AG can use the facilities of the Deutsche Bundesbank and so hold most of the customer funds without any default risk. Investment losses on currencies for which Eurex Clearing AG or European Commodity Clearing AG have no access to the respective central banks, and therefore invest with commercial banks, will be borne, on a pro rata basis, by Eurex Clearing AG and European Commodity Clearing AG and by those clearing members active in the currency where losses were incurred. The maximum amount payable by Eurex Clearing AG and European Commodity Clearing AG is capped at €50 million for Eurex Clearing AG and €15 million for European Commodity Clearing AG. As with Clearstream Banking S.A. and Clearstream Banking AG, Treasury also invests its own funds and client deposits for Eurex Clearing AG; here too, most of the investments are secured. To date, no default by one of our customers with a secured credit line has resulted in a financial loss for us.

# Market risk

Market risk include risks of an adverse development of interest rates, exchange rates or other market prices, which may occur when investing own or customer funds, on open risk positions in foreign currencies or on pension liabilities. We measure these risks using Monte Carlo simulations based on historical price data, as well as corresponding stress tests. Clearstream Fund Centre S.A. measures market risks based on historical developments in interest rates, exchange rates and other market prices, and with additional stress tests. To minimise foreign currency risks, we avoid open currency positions whenever possible. Market risk exposure only results from relatively small open foreign currency positions.

Derivative financial instruments are used across the Group solely for hedging purposes. This relates to interest rate or currency swaps, for instance, which are used as part of a conservative investment policy for Clearstream Banking S.A., Clearstream Banking AG and Eurex Clearing AG, or futures to reduce the market risk of existing positions at Crypto Finance AG.

## Combined management report

#### Deutsche Börse:

- Fundamental information about the Group Strategy and steering parameters
- Economic situation
- Non-financial declaration

## Risk report

- Risk profile Deutsche Börse Group Regulatory classification Goals and principles of risk management
- Risk management approach
- Economic and normative perspective

# Risk-bearing capacity from an economic perspective

- Organisational structure and reporting lines for risk management Centrally coordinated risk management
- process
- Overall assessment of the risk situation
- by the Executive Board
- Report on opportunities
- Report on expected developments
- Report on post-balance sheet date events
- Corporate governance statement
- Deutsche Börse AG
- (disclosures based on HGB)
- Takeover-related disclosures

## Consolidated financial statements/notes

## Remuneration report

Further information

Furthermore, market risk could result from ring-fenced pension plan assets for our employees (Contractual Trust Arrangement (CTA), Clearstream's pension fund in Luxembourg). They are actively managed in line with a defined investment policy and so have a limited exposure to market risk. We also reduced the risk of extreme losses by deciding to invest the bulk of the CTA on the basis of a value preservation mechanism.

We did not sustain any significant losses from market price risks in 2023.

# Liquidity risk

Liquidity risk arises if a Group company is unable to meet its upcoming payment obligations in time and in full or if it can only do so at a higher refinancing cost.

Liquidity risks arise primarily at our subsidiaries Eurex Clearing AG, Clearstream Banking S.A., Clearstream Banking AG and Clearstream Fund Centre S.A., since these are credit institutions. Furthermore, liquidity risks arise at European Commodity Clearing AG as it is classified as a credit institution under the German Banking Act.

Short-term operating liquidity is mainly covered internally, by retaining earnings. The aim is to hold sufficient liquidity to be able to meet all our obligations as they fall due. An intra-group cash pool is used to pool surplus cash from our subsidiaries with Deutsche Börse AG, as far as regulatory and legal provisions allow. Liquid funds are invested on a short-term basis to ensure that they are available. Short-term investments are also largely secured by liquid bonds from first-class issuers. In addition, we have access to short-term external sources of financing, such as agreed credit lines with individual commercial banks or consortia, and a commercial paper programme. In recent years, we have used our access to the capital markets to issue corporate bonds in order to meet our structural financing needs.

Deutsche Börse Group's liquidity risk management objective is two-fold: we aim to cover short-term liquidity needs while safeguarding the long-term financing of our Group and thereby reducing liquidity risks.

For the early identification of risk, Clearstream Banking S.A., Clearstream Banking AG, Clearstream Fund Centre S.A., Eurex Clearing AG and European Commodity Clearing AG calculate daily the liquidity requirement using various stress tests that would occur in the event of client defaults. The companies hold sufficient liquidity to cover the requirement as determined by these calculations. Furthermore, potential risks that are identified in the course of stress tests are analysed, and corresponding risk-reduction measures initiated.

Aggregated across all currencies, the companies always had sufficient liquidity to cover their actual liquidity needs in 2023.

Liquidity risks are not quantified in the REC (see note 24 to the consolidated financial statements).

## Combined management report

Deutsche Börse:

- Fundamental information about the Group Strategy and steering parameters Economic situation
- Non-financial declaration

#### Risk report

Risk profile Deutsche Börse Group Regulatory classification Goals and principles of risk management Risk management approach Economic and normative perspective **Risk-bearing capacity from an economic** 

# perspective

Organisational structure and reporting lines for risk management Centrally coordinated risk management process Overall assessment of the risk situation by the Executive Board Report on opportunities Report on expected developments Report on post-balance sheet date events Corporate governance statement Deutsche Börse AG (disclosures based on HGB)

Takeover-related disclosures

## Consolidated financial statements/notes

## Remuneration report

Further information

# Pension risk

Pensions for past and present employees are managed in a variety of pension funds. Pension risk is the risk of rising costs from the current measurement of pension provisions due to higher life expectancies, salary increases and higher inflation rates. It is calculated with the support of actuaries during the first quarter of the financial year. The methods used to measure pension risk were modified in 2023 which led to an increase of €57 million in the pension risk.

# Business risk

Business risk is the unexpected residual loss which arises when the Earnings at Risk exceed the anticipated net income after tax, which can be due to the competitive environment (e.g. customer behaviour, investment failure, industry trend), macro-economic and geopolitical developments or erroneous strategic management decisions. Factors influencing this residual loss could be lower revenues or higher costs than planned. Business risk is reported when the calculated value at risk is higher than the budgeted net income for the next four quarters. This approach is based on the use of historic actuals as well as anticipated data and the expenses and income actually reported. Since historic actuals are not yet available for Clearstream Fund Centre S.A., an approach based on business risk scenarios is used there. Business risks are continuously monitored by the business units. There was no disclosable business risk for the Group on the basis of the simulation model as at 31 December 2023.

The Federal Financial Supervisory Authority (BaFin) regularly considers whether to classify Deutsche Börse AG as a financial holding company. It has currently come to the conclusion that Deutsche Börse AG is not a financial holding company. Classification as a financial holding company could have an impact on our capital requirements.

# Regulatory capital requirements and regulatory capital ratios (normative perspective)

Operational risk, credit risk and market risk are used to determine the capital requirements from a normative perspective. Regulatory capital requirements are not determined for Deutsche Börse Group, but separately for each regulated entity. However, the risk profile from a normative perspective is comparable to the risk profile derived from economic capital. Clearstream Banking S.A. and Clearstream Banking AG, Clearstream Fund Centre S.A., Eurex Clearing AG and European Commodity Clearing AG used the standard approach for analysing and evaluating credit and market risk. The institutions have adopted different approaches regarding operational risk: Clearstream uses the considerably more complex Advanced Measurement Approach (AMA) in all business units, which has been approved and is regularly audited by BaFin. In contrast, Eurex Clearing AG, European Commodity Clearing AG and Clearstream Fund Centre S.A. employ the basic indicator approach in order to calculate regulatory capital requirements.

#### Combined management report

Deutsche Börse:

- Fundamental information about the Group
- Strategy and steering parameters
- Economic situation
- Non-financial declaration

#### Risk report

- Risk profile Deutsche Börse Group
- Regulatory classification
- Goals and principles of risk management
- Risk management approach
- Economic and normative perspective
- Risk-bearing capacity from an economic
- perspective

# Organisational structure and reporting lines for risk management

# Centrally coordinated risk management

process

- Overall assessment of the risk situation
- by the Executive Board
- Report on opportunities
- Report on expected developments
- Report on post-balance sheet date events
- Corporate governance statement
- Deutsche Börse AG
- (disclosures based on HGB)
- Takeover-related disclosures

## Consolidated financial statements/notes

## Remuneration report

Further information

# Overview of regulatory capital ratios

## Regulatory capital ratios according to CRR

|   | Own funds r | equirements | Own         | funds       | Total capital ratio % |             |  |  |
|---|-------------|-------------|-------------|-------------|-----------------------|-------------|--|--|
| in €m                                     | 31 Dec 2023 | 31 Dec 2022 | 31 Dec 2023 | 31 Dec 2022 | 31 Dec 2023           | 31 Dec 2022 |  |  |
| Clearstream Holding<br>Group <sup>1</sup> | 340.9       | 444.2       | 1,477.4     | 1,777.3     | 34.7                  | 32.0        |  |  |
| Clearstream Banking<br>S.A.               | 199.6       | 279.9       | 1,011.7     | 1,008.3     | 40.6                  | 28.8        |  |  |
| Clearstream Banking<br>AG <sup>1</sup>    | 119.1       | 138.5       | 528.3       | 421.6       | 35.5                  | 24.4        |  |  |
| Clearstream Fund<br>Centre S.A.           | 44.7        | 46.2        | 178.8       | 189.8       | 32.0                  | 32.9        |  |  |
| Eurex Clearing AG <sup>2</sup>            | 122.7       | 143.4       | 799.6       | 724.8       | 52.1                  | 40.5        |  |  |

1) Because the separate and consolidated financial statements of Deutsche Börse AG were prepared earlier in 2023, there were slight changes in the figures compared with those in the annual report for 2022.

2) As at 31 December 2022, the profit and loss transfer agreement between Eurex Clearing AG and Eurex Frankfurt AG did not comply with the discretion under Art. 28 (3) (d) CRR. For this reason, the regulatory capital equivalent to the subscribed capital of €25.0 million was not taken into account for regulatory purposes as at 31 December 2022. Eurex Frankfurt AG also contributed capital of €50 million to Eurex Clearing AG as at 25 September 2023.

In February and March 2023, Clearstream Banking AG carried out two capital increases for a total of €110.0 million. The reason for strengthening its capital base was primarily a change in the interpretation of the CRR and CSDR capital requirements by the supervisory authority, resulting in both requirements being applied cumulatively. The reduction in equity at Clearstream Holding AG is due to the new legal entity Clearstream Fund Centre S.A. Own funds decreased mainly due to the carve-out of Clear-stream Fund Centre Holding and its subgroup.

Clearstream Holding AG, Clearstream Banking S.A., Clearstream Banking AG and Clearstream Fund Centre S.A. have Minimum Requirements for Own Funds and Eligible Liabilities, MREL, which were met at all times. The Minimum Requirements for Own Funds and Eligible Liabilities (MREL) result from the recovery and resolution planning for the Clearstream entities as well as Clearstream Fund Centre S.A. on compliance with the Banking Recovery and Resolution Directive (BRRD). Clearstream Banking S.A. and Clearstream Banking AG as central depositories are subject to the capital requirements of CSDR, whereas Eurex Clearing AG and European Commodity Clearing AG as central counterparties are subject to the specific capital requirements of EMIR, which were met at all times in the reporting year. As of April 2023, Clearstream Banking AG and Clearstream Banking S.A. must meet the combined capital requirements (complementary approach ratio) defined in CRR and CSDR. They have satisfied the complementary approach ratio since it came into effect.

# Organisational structure and reporting lines for risk management

# Organisational structure and reporting lines

Our risk management approach applies to the entire Deutsche Börse Group. Risk management functions, processes and responsibilities are binding for all our employees and organisational units. To ensure that all employees are riskaware, risk management is firmly anchored in the Group's organisational structure and workflows, see chart, "Risk management - organisational structure and reporting lines". In addition, regular training sessions are held that were developed to strengthen the risk culture of all employees. The Executive Board is responsible for overall risk management, whereas within the subsidiaries it is the responsibility of the management. The boards and committees listed below receive regular information on the risk situation.

## Combined management report

- Deutsche Börse:
- Fundamental information about the Group
- Strategy and steering parameters
- Economic situation
- Non-financial declaration

## Risk report

- Risk profile Deutsche Börse Group Regulatory classification Goals and principles of risk management
- Risk management approach
- Economic and normative perspective
- Risk-bearing capacity from an economic perspective

# Organisational structure and reporting lines for risk management

- Centrally coordinated risk management process
- Overall assessment of the risk situation
- by the Executive Board
- Report on opportunities
- Report on expected developments
- Report on post-balance sheet date events
- Corporate governance statement
- Deutsche Börse AG
- (disclosures based on HGB)
- Takeover-related disclosures

## Consolidated financial statements/notes

## Remuneration report

Further information

The Supervisory Board of Deutsche Börse AG assesses and monitors the effectiveness of the risk management system and its continuous development. The Supervisory Board has delegated the evaluation to its Audit Committee. Additionally, the Risk Committee is notified annually of the risk appetite framework.

Deutsche Börse AG's Executive Board determines the Group-wide risk management approach as well as the risk appetite and allocates the latter to the company's individual business segments and business units, respectively. It ensures that the Group's risk appetite is and remains compatible with its short and long-term strategy, business and capital planning, risk-bearing capacity and remuneration systems.

# Risk management – organisational structure and reporting lines

| Group-wide   | Financial institutions   |
|--|--|
| <ul> <li>Supervisory Board of Deutsche Börse AG</li> <li>Monitors the effectiveness of the risk management system</li> <li>Evaluates the risk management approach and system</li> <li>Audit Committee of the Supervisory Board</li> <li>Evaluates the effectiveness of the risk</li> </ul>       | e.g. Clearstream, Clearstream Fund Centre S.A.<br>and Eurex Clearing AG  |
| <ul> <li>Risk Committee of the Supervisory Board</li> <li>Monitors the risk management system and<br/>its continuing improvement in light of the risk<br/>management approach</li> <li>Executive Board of Deutsche Börse AG</li> <li>Decides on risk management approach and appetite</li> </ul> | <ul> <li>Supervisory boards</li> <li>Monitor the effectiveness of the risk management systems and evaluate the risk management approach</li> <li>Executive boards</li> <li>Responsible for the risk management of their institution</li> </ul> |
| Chief Risk Officer/<br>Group Risk Management<br>• Continuously monitors and assesses the overall<br>risk profile<br>• Reports to Executive Board and Supervisory Board   | <ul> <li>Chief Risk Officers/<br/>Risk management functions</li> <li>Manage risks in day-to-day operations and<br/>report to their own committees and the Group</li> </ul>   |
| Business segments<br>non-financial institutions<br>Identify, notify and control  | <ul><li>Business segments</li><li>Identify, notify and control</li></ul>   |

## Combined management report

#### Deutsche Börse:

Fundamental information about the Group Strategy and steering parameters Economic situation

Non-financial declaration

## **Risk report**

- Risk profile Deutsche Börse Group Regulatory classification Goals and principles of risk management Risk management approach Economic and normative perspective Risk-bearing capacity from an economic perspective Organisational structure and reporting
  - lines for risk management

## Centrally coordinated risk management process

Overall assessment of the risk situation by the Executive Board Report on opportunities Report on expected developments Report on post-balance sheet date events Corporate governance statement Deutsche Börse AG (disclosures based on HGB)

Takeover-related disclosures

Consolidated financial statements/notes

## Remuneration report

Further information

The Executive Board of Deutsche Börse AG also determines which parameters are used to assess risks and how risk capital is allocated. It ensures that the requirements for the risk management approach and risk appetite are met.

The Chief Risk Officer leads the development of proposals for the risk management framework, risk appetite, approaches and methods for risk monitoring and control, capital allocation and the necessary processes. Risks are continuously analysed, evaluated and reported: once a month or as needed to the Executive Board, four times a year to the Risk Committee of the Supervisory Board and once a year to the Supervisory Board. Likewise, the CRO reports to the Audit Committee on the effectiveness of the risk management system on an annual basis. This system ensures that the responsible bodies can check whether the defined risk limits are complied with.

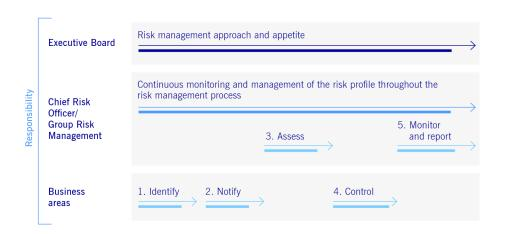
Our subsidiaries act in the same way, always ensuring that they meet the requirements of the Group. In particular, they adhere to the risk appetite framework allocated to them by Deutsche Börse Group. The banks and European Commodity Clearing AG have independent executive boards and supervisory boards. The relevant supervisory boards and their committees are involved in the process. The same applies to the executive boards and the corresponding risk management functions. Clearstream Holding AG, Clearstream Banking S.A., Clearstream Banking AG, Clearstream Fund Centre S.A., European Commodity Clearing AG and Eurex Clearing AG implement the risk management approach with specific features derived for their own businesses. They equally use metrics and reporting formats adjusted to the overarching Group structure. As a rule, the management of the respective subsidiary is responsible for structuring the risk management approach and for compliance with the relevant legal requirements.

Deutsche Börse Group – Annual report 2023

# Centrally coordinated risk management process

Our risk management is implemented in a five-stage, centrally coordinated process. All potential losses should be identified in a timely manner, centrally recorded and, whenever possible quantitatively measured. Measures for managing them are to be recommended as necessary and their implementation ensured (see chart "Five-stage risk management process"). A further component of our risk management approach is the three lines of defence (3LoD) model, which is established at Deutsche Börse AG and at the banks and securities companies in our Group. This model defines a clear segregation of functions and responsibilities between the operating business units (first line of defence), risk management (second line of defence) and internal audit (third line of defence).

# The five-stage risk management system



## Combined management report

- Deutsche Börse:
- Fundamental information about the Group Strategy and steering parameters Economic situation Non-financial declaration

## **Risk report**

Risk profile Deutsche Börse Group Regulatory classification Goals and principles of risk management Risk management approach Economic and normative perspective Risk-bearing capacity from an economic perspective Organisational structure and reporting lines for risk management **Centrally coordinated risk management** 

#### process

- Overall assessment of the risk situation by the Executive Board Report on opportunities Report on expected developments Report on post-balance sheet date events Corporate governance statement Deutsche Börse AG
- (disclosures based on HGB) Takeover-related disclosures

## Consolidated financial statements/notes

## Remuneration report

Further information

The first stage identifies the risks and the possible causes of losses or operational malfunctions. In the second stage, the business areas (first line of defence) regularly – or immediately, in urgent cases – report the risks that they have identified and quantified. The report goes to the risk management function (part of the second line of defence), which evaluates the potential threat in a **third stage**. In **the fourth stage** the business units manage the risks by avoiding, mitigating or transferring them, or by actively accepting them. The fifth and final stage involves monitoring different risk metrics and, where necessary, informing the responsible Executive Board members and committees of significant risks, their assessment and possible emergency measures. In addition to its regular reports, the CRO division compiles ad hoc reports for the Executive and Supervisory Boards. The risk management functions at Clearstream Holding AG, Clearstream Banking S.A., Clearstream Banking AG, Clearstream Funds Centre S.A., Eurex Clearing AG and European Commodity Clearing AG submit reports to the respective executive boards and supervisory boards. The internal audit function (third line of defence) is an independent function and monitors both the business units and the risk management functions.

# Structure of the internal control system

Deutsche Börse has a Group-wide internal control system (ICS) that defines a framework with minimum requirements for all entities in the Group. The framework provides the basis for the risk-based implementation of the ICS. It supports the effective and efficient implementation and operation of the ICS regardless of the degree of regulation, or the size of the entity, for example.

The ICS helps to manage risks and particularly covers risks at the process level. This entails defining rules for the uniform recording and assessment of process risks, in aggregate and at the individual risk level. It should be emphasised that both financial and non-financial effects are taken into account when assessing the materiality of risks. A control cycle carried out at least once a year defines minimum requirements for continuous improvements and ICS reporting. This also includes an assessment of the appropriateness and effectiveness of the measures taken by the business units as the first line of defence.

A particular emphasis in the ICS implementation is on steps to manage material risks in connection with financial and non-financial reporting.

The central unit Financial Accounting and Controlling (FA&C), which reports directly to the CFO, and decentralised units working to standards defined by FA&C are responsible for preparing the financial statements in accordance with the statutory requirements. Group Tax is responsible for determining tax items. The relevant department heads are responsible for the related processes, including effective security and control measures. The aim is to ensure that risks relating to the accounting process are identified early on, so that remedial action can be taken in good time.

FA&C provides the subsidiaries included in the consolidated financial statements with accounting guidelines that are intended to support consistent and correct accounting across the Group. Moreover, we continuously monitor and analyse changes in the accounting environment and adjust our processes accordingly.

## Combined management report

- Deutsche Börse:
- Fundamental information about the Group Strategy and steering parameters Economic situation
- Non-financial declaration

## **Risk report**

Risk profile Deutsche Börse Group Regulatory classification Goals and principles of risk management Risk management approach Economic and normative perspective Risk-bearing capacity from an economic perspective Organisational structure and reporting lines for risk management Centrally coordinated risk management process

# Overall assessment of the risk situation by the Executive Board

Report on opportunities Report on expected developments Report on post-balance sheet date events Corporate governance statement Deutsche Börse AG (disclosures based on HGB) Takeover-related disclosures

## Consolidated financial statements/notes

## Remuneration report

Further information

Another essential component of our ICS is the principle of functional segregation: tasks and competences are clearly assigned and separated from each other in organisational terms. Incompatible tasks – such as modifying master data on the one hand and issuing payment instructions on the other – are strictly segregated at a functional level. An independent control unit grants individual employees access rights to the accounting system and continuously monitors these permissions using a so-called incompatibility matrix.

Subsidiaries of Deutsche Börse Group maintain and consolidate their general ledgers in the same system. Accounting data from other companies is uploaded for inclusion in the consolidated financial statements.

The processes, systems and controls described above aim to provide reasonable assurance that our accounting system complies with the applicable principles and laws. In addition, Compliance and Internal Audit act as a further line of defence, performing risk-based, process-independent controls on whether the ICS is appropriate and effective.

The accounting-based internal control system (ICS) was strengthened and expanded in 2023. A Control Over Financial Reporting (COFR) policy was introduced and adopted by all the subsidiaries included in the consolidated financial statements. The COFR policy is intended to manage the risks associated with financial reporting across the Group, deliver end-to-end transparency in the financial processes and ensure the reliability of financial reporting. FA&C has provided a standardised process catalogue for accounting processes, including standardised risk-control matrices and documentation requirements. Compliance is regularly monitored by FA&C. These measures are to be strengthened and expanded again in 2024.

The Executive Board and the Audit Committee established by the Supervisory Board receive regular reports on the effectiveness of the ICS with respect to the financial reporting process.

# Overall assessment of the risk situation by the Executive Board

# Summary

The risk profile of Deutsche Börse Group did not change significantly in the 2023 financial year. All known impacts of the geopolitical and macroeconomic developments were actively managed within the Group and potential new risks were analysed on an ongoing basis. The aggregate total risk of Deutsche Börse Group comprising all risk types (operational, financial, pension and business risk) was always matched by sufficient covered funds. Group risk management and the internal control system (ICS) were further strengthened and expanded in 2023, as described above. No significant change in the risk situation of the Group has been identified by the Executive Board at the present time.

# Outlook

Deutsche Börse Group continually assesses its risk situation. From stress tests, the economic capital requirements as calculated and based on the risk management system, Deutsche Börse AG's Executive Board concludes that the available risk coverage amount and liquidity are sufficient. There is currently no indication that the risk coverage amount has to be adjusted for 2024. Furthermore, it cannot identify any risk that would endanger the Group's existence as a going concern. Group risk management and the internal control system (ICS) are to be strengthened and expanded further in 2024. SimCorp will also be fully included in the measurement of economic capital. In addition, the implementation of the Corporate Sustainability Reporting Directive (CSRD) across the Group for aspects relevant to risk management will be driven forward.

#### Combined management report

Deutsche Börse:

- Fundamental information about the Group
- Strategy and steering parameters
- Economic situation
- Non-financial declaration
- Risk report

## Report on opportunities

# Organisation of opportunities management

Organic growth opportunities

- Cyclical opportunities
- Technological opportunities
- Report on expected developments
- Report on post-balance sheet date events
- Corporate governance statement
- Deutsche Börse AG
- (disclosures based on HGB)
- Takeover-related disclosures

Consolidated financial statements/notes

Remuneration report

Further information

# **Report on opportunities**

With its broad product and services portfolio, Deutsche Börse Group has an excellent market position from which to profit from a wide range of opportunities. We pursue both organic growth and focused M&A activities.

# Organisation of opportunities management

We evaluate the organic and inorganic growth opportunities in the individual business areas continuously, i.e. over the course of the year. With our opportunity management, we can identify, evaluate and seize opportunities for the Group as early as possible – and turn them into business successes. At Group level these opportunities are systematically assessed as part of the annual budgeting process and strategic reviews. The process begins with a careful analysis of the market environment, which considers both what the customer wants, as well as market developments, competitors and regulatory changes. Ideas for growth initiatives are developed further using uniform, Group-wide templates and subjected to a profitability analysis. On this basis, our Executive Board decides which initiatives are to be implemented.

In the course of preparing our Horizon 2026 strategy we validated our opportunities again and adjusted them accordingly.

# Organic growth opportunities

We have a very broad portfolio of products and services with which we cover all areas of a market infrastructure provider's value chain. In order to maintain and expand this position we are pursuing a growth strategy called Horizon 2026 (see section "Strategy and steering parameters"). We are focusing primarily on organic growth opportunities. These consist largely of secular opportunities that we can influence ourselves. Secular opportunities arise for example as a result of regulatory changes, new client requirements such as the growing demand for exchange-traded solutions to previously over-the-counter (OTC) transactions or from the trend to allocate an increasing portion of assets to passive investment strategies (e.g. ETFs). There are also cyclical opportunities that are beyond our direct control and result from changes in the macroeconomic environment. Apart from that, we see long-term growth opportunities resulting from the technological transformation. With the help of distributed ledger technology, public cloud solutions for operating IT infrastructure and artificial intelligence, we not only want to become efficient in our existing business, but also see opportunities for new products and services related to digital assets, for example.

## Combined management report

Deutsche Börse:

Fundamental information about the Group Strategy and steering parameters Economic situation Non-financial declaration Risk report Report on opportunities

Organisation of opportunities management Organic growth opportunities Cyclical opportunities Technological opportunities Report on expected developments

Report on post-balance sheet date events

Corporate governance statement

Deutsche Börse AG

- (disclosures based on HGB)
- Takeover-related disclosures

Consolidated financial statements/notes

Remuneration report

Further information

These are the main growth opportunities in our four segments:

# Investment Management Solutions

Software as a Service for institutional investors (combination of SimCorp and Axioma): We expect increasing demand from institutional investors for investment management software solutions in the years ahead. With the merger of SimCorp and Axioma we have created an end-to-end offering along the entire process chain for institutional investors. This also enables us to realise revenue and cost synergies. It opens up significant, sustainable and long-term growth opportunities and enables us to diversify our business and further increase the proportion of our recurring revenue.

One-stop shop for global indices and data (combination of ISS and STOXX): Our objective in the index business is to give the already established European index provider STOXX an even more global profile, in order to develop and market other indices worldwide. By combining our index provider STOXX with the ESG and data business of ISS we have created the foundation for offering our customers an integrated range of indices and ESG data. This gives us an advantage over our global competitors and helps us to give new and existing customers the best possible service. In addition, Deutsche Börse's index business will continue to take advantage of the structural trend towards passive investment products (ETFs). An increasing number of private clients and asset managers now follow this trend; not only are the costs lower, but many active investment strategies have been returning under-average performance. We are also realising revenue and cost synergies by merging ISS and STOXX under joint management.

# Trading & Clearing

New interest rate derivatives: Higher interest rates and wider fluctuations in expectations on future rates increase demand for interest rate products as investments and speculative opportunities, and to hedge interest rate risks. To support this, we use our leading position in long-term interest rate derivatives in order to win short-term business in interest rate derivatives for our platforms too. Customers profit from efficiencies in margin requirements if they pool their short-term interest rate business as well as their long-term interest rate business on our platforms. We offer an additional incentive by expanding our partnership programme, which enables market participants to share in our economic success.

Clearing of OTC derivatives: We have used political and regulatory developments, along with our expertise in building liquid markets, and expanded our market share in the clearing of OTC derivatives to around 20 per cent in recent years. In the years ahead we want to profit from overall market growth and increase our market share at the same time. To achieve these goals we use our improved risk model and efficiencies in cross-margining, i.e. offsetting margins for OTC trades with those for exchange-traded business. The current obligation being discussed by the EU supervisory authorities to use an active cross-margining account within the EU could also contribute to gaining additional market share.

**Rising demand for repo products:** The retreat by central banks from the money market and higher interest rates have caused demand for secured money market products to rise. We anticipate that we will profit from overall market growth and win new customers for our products at the same time.

## Combined management report

Deutsche Börse:

Fundamental information about the Group Strategy and steering parameters Economic situation Non-financial declaration Risk report

#### Report on opportunities

Organisation of opportunities management Organic growth opportunities

## Cyclical opportunities

Technological opportunities Report on expected developments Report on post-balance sheet date events Corporate governance statement Deutsche Börse AG (disclosures based on HGB) Takeover-related disclosures

Consolidated financial statements/notes

Remuneration report

Further information

New equities and equity index derivatives: In addition to a broad range of established international benchmark products, we have introduced a large number of new products in recent years, such as MSCI, total return, dividend and ESG derivatives. These new products reflect changes in customer preferences and regulatory requirements, and we therefore expect to see further significant growth here in the years ahead.

**Rising demand for power derivatives:** The increasing share of renewable energies in the energy mix causes wider price fluctuations on European power markets. At the same time, industries with high energy requirements are obliged to include future energy costs in their calculations well in advance when pricing their final products. Their hedging requirement and demand for power derivatives is correspondingly high. Liquidity in the European power markets operated by us is now high, which has attracted new market participants, such as algorithmic and quant traders. They have no physical need, but use power as an asset class for trading. We want to use this momentum to increase liquidity on our platforms even further and open up new customer groups.

**Tokenisation:** We are at the beginning of a new technology and digital assets will increase the range of investable and tradable instruments significantly. With the Digital Asset Business Platform we want to make tokenised assets fungible for institutional customers and profit from this trend over the long term.

## **Fund Services**

## Cross-border settlement and distribution of investment funds:

Our clients can use Clearstream's settlement, custody and distribution services for their entire fund portfolio – covering traditional investment funds, exchange-traded funds (ETFs) as well as hedge funds. Given that supervisory authorities are also calling for more efficient settlement and custody solutions in order to guarantee maximum security for client assets under custody, we expect to acquire additional client portfolios in the future by means of outsourcing agreements. We are also continuously expanding our range of products and services. So, for example, we have significantly expanded our range of fund services to include the management of distribution agreements, as well as data compilation through acquisitions.

## **Securities Services**

**Expand fixed-income securities services:** With new offerings for our customers in the Securities Services segment we intend to use our presence and range in fixed-income securities services in a more normal interest rate environment. This includes expanding the repo and securities lending business. Both products are currently seeing stronger demand due to central banks' withdrawal from the money market and increased demand for high-quality collateral.

**Digital value chain in custody:** Clearstream customers can already issue assets the same-day in a digital value chain via our D7 platform. We want to build on this success and enable our customers to manage and settle positions and accounts digitally in future – and to do so for all their asset classes. In addition to economies of scale and cost savings, we anticipate further long-term growth from a larger number of transactions.

# Cyclical opportunities

In addition to secular growth opportunities, we have cyclical opportunities, for instance as a result of macroeconomic developments or unexpected market events. We do not have any direct control over these cyclical opportunities, but they do have the potential to increase our net revenue significantly. They include high trading volumes on our markets, on the one hand, which could be caused by a change in interest rate expectations or global events. On the other we benefit from rising interest rates, because they increase the net interest income we receive on cash balances.

## Combined management report

- Deutsche Börse:
- Fundamental information about the Group Strategy and steering parameters Economic situation Non-financial declaration Risk report

## Report on opportunities

Organisation of opportunities management Organic growth opportunities Cyclical opportunities

# Technological opportunities

Report on expected developments Report on post-balance sheet date events Corporate governance statement Deutsche Börse AG (disclosures based on HGB) Takeover-related disclosures

Consolidated financial statements/notes

Remuneration report

Further information

# **Technological opportunities**

In addition to secular and cyclical growth opportunities, there are new technologies fundamentally driving change in the financial industry. They include cloud services, artificial intelligence (AI) and distributed ledger technology (DLT). These technologies can help to harmonise markets, open up new business potential, boost efficiency and reduce risks. We continuously and systematically observe and evaluate new technological developments and trends in terms of their impact and importance for our business model and our processes. Together with external partners we deliberately build and extend our expertise in selected technological areas.

# Cloud

We work continuously to migrate our services and processes to the cloud and to optimise them. In addition to the flexible use of computing capacities, this has other advantages for us. For instance, the introduction of new functionalities and updating of existing software might be tested faster and better by clients in the cloud. This makes our processes significantly more agile, as new releases can be introduced at more frequent intervals, allowing us to respond better to clients' requirements. We have been following a hybrid multi-cloud strategy with great success for years. Via agreements with leading international cloud providers we have already positioned ourselves at the summit of cloud use in the European financial services sector. In addition, on 9 February 2023, we announced a new strategic partnership with Google Cloud. It is intended to cover 10 years and allows us to profit from the technical performance and robust security mechanisms of a respected cloud provider.

As part of our partnership with Google Cloud we are concentrating on four areas:

**1. Increase cloud use:** we are planning to move up to 70 per cent of the processes within our Group to the cloud. The migration is planned for completion by late 2026 and will comprise both cloud-to-cloud migrations and on-premise-to-cloud migrations. We are also working with other cloud providers in addition to Google.

**2. Data mesh:** We are developing a data mesh that enables the shared use of data across different data storage devices and companies within the Group. Building on this, the aim is to create a market place where we can make data and analytics products and services available to external customers.

**3. Digital Assets Business Platform:** We are planning to build an ecosystem for digital assets that is operated on the basis of an institutional value chain, using native digital infrastructure components in the cloud. The platform would conform to recognised standards in the finance industry and service a variety of asset classes and use cases on and off the blockchain.

#### Combined management report

- Deutsche Börse:
- Fundamental information about the Group Strategy and steering parameters Economic situation Non-financial declaration
- Risk report

## Report on opportunities

Organisation of opportunities management Organic growth opportunities Cyclical opportunities

## Technological opportunities

Report on expected developments Report on post-balance sheet date events Corporate governance statement Deutsche Börse AG (disclosures based on HGB) Takeover-related disclosures

Consolidated financial statements/notes

Remuneration report

Further information

**4. Digital Securities Platform D7:** D7 is our contribution to a European ecosystem for digital assets. With D7 we want to enable market participants the settlement of their digital assets on an institutionalised platform. This will drive digitisation and efficiency in post-trading and create a next-generation digital securities platform. The aim is to digitise the entire value chain from issuance to administration, repayment and archival. It will make it possible to create, record, settle and manage digital securities and digital assets in centralised and decentralised ledgers.

# Distributed ledger technology (DLT)

The use of distributed ledger technology (DLT) represents another technological opportunity. It is sometimes considered a disruptive technology, and at present, the financial services sector is increasingly exploring its opportunities. Thanks to its decentralised nature, it facilitates direct interaction between participants, thus offering the potential for simplifying complex processes. The challenge in the financial industry is to make use of distributed ledger technology while meeting high security standards and taking risk limitation and cost efficiency aspects into account. As an established provider of market infrastructure with an integrated value chain, we are in a good position to exploit the potential of distributed ledger technology. Our experience of applicable industry standards and legal and regulatory requirements is a decisive advantage here.

# Artificial intelligence (AI)

Well-known use cases have increasingly brought artificial intelligence into the public eye. As a provider of market infrastructure in the financial industry we are particularly evaluating artificial intelligence from the perspective of efficiency gains and scalability across the Group. Artificial intelligence is already being used in initial applications – for our customers (OSCAR collateral management, settlement prediction tool) and for our employees (chatbots). We always keep an eye on technological and regulatory developments, in order to evaluate and implement the best new use cases for artificial intelligence. To do so we make use of both internal and external know-how, in the context of strategic partnerships for instance.

#### Combined management report

#### Deutsche Börse:

Fundamental information about the Group Strategy and steering parameters Economic situation Non-financial declaration Risk report Report on opportunities Report on expected developments Developments in the operating environment Future development of results of operations Development of non-financial performance indicators Future development of the Group's financial position

Overall assessment by the Executive Board Report on post-balance sheet date events Corporate governance statement

Deutsche Börse AG

- (disclosures based on HGB)
- Takeover-related disclosures

#### Consolidated financial statements/notes

#### Remuneration report

Further information

### **Report on expected developments**

With our diversified business model and our new Horizon 2026 strategy we are in an excellent starting position to achieve further sustainable and profitable growth. In the long term we intend to continue consistently on our growth path, in order to make Deutsche Börse Group the preferred global market infrastructure provider.

The forecast describes Deutsche Börse Group's expected performance for the 2024 financial year. It contains statements and information on events in the future and is based on the company's expectations and assumptions at the time of publication of this corporate report. In turn, these are subject to known and unknown opportunities, risks and uncertainties. Numerous factors, many of which are outside the company's control, influence the Group's success, its business strategy and its financial results. Should opportunities, risks or uncertainties materialise, or should one of the assumptions made turn out to be incorrect, the Group's actual performance could deviate either positively or negatively from the expectations and assumptions contained in the forward-looking statements and information contained in this forecast.

#### Developments in the operating environment

#### Macroeconomic environment

Global economic growth slowed again over the course of 2023, as a result of much more restrictive monetary policies by central banks. The escalation of the conflict between Israel and Palestine in the Middle East in the second half-year also caused uncertainty among market participants. We expect the economic situation to remain tense in 2024 due to high interest rates. Interest rate cuts by central banks following further falls in inflation could have a positive impact on the economic environment, on the one hand. On the other, a

sharper decline in economic growth than expected or a recession could lead to uncertainty among market participants.

#### Future development of results of operations

For the year 2024 we are expect revenue to increase again to more than  $\notin 5.6$  billion. In addition to organic growth on the basis of our secular growth opportunities, the consolidation of SimCorp will make a significant contribution. We are also currently anticipating slight secular headwinds if central banks should reduce their base rates. If market volatility goes up or interest rates stay at least at their current level, this would have a positive effect. In terms of operating costs we are planning an increase for investment in our organic growth opportunities, and the additional contribution from SimCorp. On this basis we anticipate earnings before interest, taxes, depreciation and amortisation (EBITDA) of more than  $\notin 3.2$  billion in 2024.

#### Forecast for results of operations 2024

|   | Basis 2023<br>€m | Forecast 2024<br>€bn |
|---|------------------|----------------------|
| Net revenue   | 5,076.6          | >5.6                 |
| Earnings before interest, tax, depreciation and amortisation (EBITDA) | 2,944.3          | >3.2                 |

#### Combined management report

- Deutsche Börse:
- Fundamental information about the Group Strategy and steering parameters
- Economic situation
- Non-financial declaration
- Risk report
- Report on opportunities

#### Report on expected developments

- Developments in the operating environment Future development of results of operations Development of non-financial performance indicators Future development of the Group's financial position Overall assessment by the Executive Board
- Report on post-balance sheet date events Corporate governance statement Deutsche Börse AG (disclosures based on HGB) Takeover-related disclosures

#### Consolidated financial statements/notes

Remuneration report

#### Further information

#### Development of non-financial performance indicators

Initiatives to promote the transparency and security of the markets will continue to be a key focus during the forecast period, ensuring that we add value for society. As far as the forecast development of non-financial performance indicators for 2024 is concerned, system availability was brought back into line with the high targets by means of additional back-up measures, which became part of everyday operations. We therefore expect that the system availability of customer facing IT will remain high in the forecast period.

Being an attractive employer is important for our sustained success. We want to attract top talents and retain them for the long term. The measures described in the chapter "Employees" have put us in a good position and we are confident that we can maintain or improve on our employee satisfaction of more than 71.5 per cent.

Deutsche Börse AG's Executive Board has defined target quotas for women on the two management levels beneath the Executive Board, in accordance with section 76 (4) of the AktG, in each case referring to Deutsche Börse AG. By 31 December 2024, the proportion of women holding positions in the first and second management levels beneath the Executive Board is planned to reach 15 per cent and 27 per cent, respectively. Moreover, on a global Group level the Executive Board has adopted a voluntary commitment to increase the share of women holding upper management positions to 24 per cent by the end of 2024, and of women holding lower management positions to 33 per cent during the same period. We have extended the scope of our voluntary commitment over and above the legal requirements.

The assessment of independent ESG rating agencies is an important benchmark for our ESG efforts. We continuously analyse our performance and take action accordingly. Over the forecast period we expect that we will be able to maintain our good position above the 90th percentile of the ESG ratings.

#### Targets of non-financial KPI for 2024

|   | Based on 2023   | Target for 2024  |
|---|-----------------|------------------|
| System availability of customer-facing IT           | >99.9 %         | >99.5 %          |
| Employee satisfaction                               | 73 %            | >71.5 %          |
| Share of women in leadership positions <sup>1</sup> | 23 %            | >24 %            |
| ESG ratings   | 98th percentile | >90th percentile |

1) Group target for senior management.

#### Future development of the Group's financial position

We expect that cash flow from operating activities, which is our primary source of financing, will remain significantly positive in future. We expect that three significant factors will influence changes in liquidity in the forecast period: firstly, we plan to invest around €350 million in intangible assets and property, plant and equipment at Group level. These investments will serve primarily to develop new products and services in our growth areas and to enhance existing ones. We also launched a share buy-back programme with a volume of €300 million in January 2024. In May 2024 we will propose a dividend of €3.80 per share to the Annual General Meeting. This would represent a cash outflow of about €703.4 million. Apart from the above, we did not expect any other material factors to impact the Group's liquidity at the time the combined management report was prepared. As in previous years, we assume that we will have a sound liquidity base in the forecast period due to positive cash flow from operating activities, adequate credit lines (for details see note 24 to the consolidated financial statements), and our flexible management and planning systems.

#### Combined management report

- Deutsche Börse:
- Fundamental information about the Group Strategy and steering parameters Economic situation Non-financial declaration Risk report Report on opportunities Report on expected developments

#### Developments in the operating environment Future development of results of

- operations Development of non-financial performance indicators
- Future development of the Group's financial

#### position

#### Overall assessment by the Executive Board

#### Report on post-balance sheet date events

- Corporate governance statement
- Deutsche Börse AG
- (disclosures based on HGB)
- Takeover-related disclosures

#### Consolidated financial statements/notes

#### Remuneration report

Further information

Based on the successful implementation of our previous strategy and in expectation of further growth, we have refined our capital management. In future we will aim to distribute dividends equivalent to 30-40 per cent of the net profit for the period attributable to the shareholders of Deutsche Börse AG. The dividend per share is planned to increase going forward. In addition, available liquidity can be invested in the Group's further inorganic development, as in the past. In the event of any surplus liquidity, the company intends to supplement the dividend with share buy-backs.

To maintain its strong credit ratings at Group level, we aim for a ratio of net debt to EBITDA of no more than 2.25, and a ratio of free funds from operations to net debt of at least 40 per cent. Financing the takeover of SimCorp temporarily caused the ratio of free funds from operations to net debt to not fulfil the target at year-end 2023. We expect to be within the limit for this indicator again in 2024 thanks to positive cash flow from operating activities.

### Overall assessment by the Executive Board

We believe the Group remains very well positioned in terms of international competition, thanks to its broadly diversified offering along the securities trading value chain and its innovative strength. This being the case, we expect to see a positive trend in the results of operations over the long term. Our new corporate strategy and the resulting measures should further accelerate this growth. In this context the Group aims to become more agile and effective and sharpen its client focus, in order to become the global market infrastructure provider of choice, with a top ranking in all its business areas. Taking the conditions for organic growth into account, the Executive Board is planning an increase in net revenue to more than €5.6 billion in the forecast period. The Executive Board expects EBITDA to go up to more than €3.2 billion in the forecast period. Overall, on this basis the Executive Board that, as in previous years, the liquidity base will be sound. The overall assessment by the Executive Board is valid as at the publication date for this combined management report.

# Report on post-balance sheet date events

There were no significant events after the end of the reporting period.

#### Combined management report

#### Deutsche Börse:

Fundamental information about the Group Strategy and steering parameters Economic situation Non-financial declaration Risk report Report on opportunities Report on opportunities Report on expected developments Report on post-balance sheet date events **Corporate governance statement** 

Deutsche Börse AG

(disclosures based on HGB)

Takeover-related disclosures

#### Consolidated financial statements/notes

Remuneration report

Further information

### **Corporate governance statement**

Deutsche Börse Group attaches great importance to the principles of good corporate governance and control. In this statement, we report on corporate governance at Deutsche Börse AG in accordance with principle 23 of the Deutscher Corporate Governance Kodex (German Corporate Governance Code). The statement contains the corporate governance statement pursuant to section 315d in conjunction with section 289f Handelsgesetzbuch (HGB, German Commercial Code).

#### Declaration of Conformity pursuant to section 161 Aktiengesetz (AktG, German Stock Corporation Act)

On 7 December 2023, the Executive Board and Supervisory Board of Deutsche Börse AG issued the following Declaration of Conformity:

"Declaration of the Executive Board and the Supervisory Board of Deutsche Börse AG pursuant to section 161 Aktiengesetz (AktG - German Stock Corporation Act)

All recommendations of the German Corporate Governance Code (GCGC) in the current version dated 28 April 2022, which was published in the Federal Gazette on 27 June 2022 are currently complied with and will continue to be complied with in the future.

Further, since the last declaration of conformity was issued on 7 December 2022, all recommendations of the GCGC have also been complied with."

The annual declaration of conformity pursuant to section 161 Aktiengesetz (AktG, German Stock Corporation Act) can also be found online at <u>www.deutsche-boerse.com</u> > Investor Relations > Corporate Governance > Declaration of Conformity. The declarations of conformity for the past five years are also available there.

#### Disclosures on overriding statutory provisions

The Executive Board and Supervisory Board of Deutsche Börse AG declare, in accordance with recommendation F.4 GCGC, that recommendation D.4 GCGC was not applicable to the company in 2023 because of the overriding statutory requirement of section 4 b of the German Stock Exchange Act (Börsengesetz, BörsG). Recommendation D.4 GCGC states that the Supervisory Board shall form a Nomination Committee composed exclusively of shareholder represent-atives. In accordance with section 4 b of the German Stock Exchange Act, however, the Nomination Committee also assists the Supervisory Board of Deutsche Börse AG in selecting candidates for the Executive Board. As this task shall not be performed exclusively by shareholder representatives of the Supervisory Board, and in line with the practice to date, the Nomination Committee also includes employee representatives.

#### Disclosures on suggestions of the GCGC

The GCGC consists of both recommendations (denoted in the text by the use of the word "shall"), which are reported in the Declaration of Conformity in accordance with section 161 AktG, and suggestions (denoted in the text by the use of the word "should"). Deutsche Börse AG fully complies with them.

#### Combined management report

Deutsche Börse:

- Fundamental information about the Group Strategy and steering parameters Economic situation Non-financial declaration Risk report Report on opportunities Report on opportunities Report on expected developments Report on post-balance sheet date events **Corporate governance statement** Deutsche Börse AG
- (disclosures based on HGB)
- Takeover-related disclosures

#### Consolidated financial statements/notes

Remuneration report

Further information

# Publicly available information in accordance with section 289f (2) no. 1a HGB

The current remuneration report and the auditors' statement pursuant to section 162 AktG, the current remuneration system pursuant to section 87a (1) and (2) sentence 1 AktG and the latest resolution on remuneration pursuant to section 113 (3) AktG are available at <u>www.deutsche-boerse.com</u> > Investor Relations > Corporate Governance > Remuneration.

#### Information on corporate governance practices

#### Conduct policies

Deutsche Börse Group's global orientation means that binding policies and standards of conduct must apply at all of the Group's locations around the world. Specifically, the main objectives of these principles for collaboration are to ensure responsibility, respect and mutual esteem. The Group also adheres to these principles when implementing its business model. Communications with clients, investors, employees and the general public are based on timely information and transparency. In addition to focusing on generating profit, Deutsche Börse Group's business is managed sustainably in accordance with recognised legal, social and ethical standards.

#### Code of business conduct

Acting responsibly means having values that are shared by all employees throughout the Group. Deutsche Börse AG therefore has a code of business conduct that is reviewed every year. This document, which is adopted by the Executive Board and applies throughout the Group, defines the foundations of key ethical and legal standards, including – but not limited to – the following topics:

- Compliance with legislation and regulations; whistleblower system
- Confidentiality and the handling of sensitive information
- Conflicts of interest
- Prevention of insider trading and market manipulation; personal account dealings
- Prevention of corruption
- Risk management
- Environmental awareness
- Equal opportunities and protection against undesirable behaviour
- Corporate responsibility; human rights; ethical conduct

The code of business conduct applies to members of the Executive Board, all other executives and all employees of Deutsche Börse Group. In addition to specifying concrete rules, the code of business conduct provides general guidance as to how employees can contribute to implementing the defined values in their everyday working life. The goals of the code of business conduct are to provide guidance on working together in the company on a day-to-day basis, to help resolve any conflicts and to resolve ethical and legal challenges. All newly hired employees receive the code of business conduct is an integral part of the relationship between employer and employees at Deutsche Börse Group. Breaches may lead to disciplinary action. The document is available at www.deutsche-boerse.com > Responsibility > Sustainability > Our policies and guidelines.

#### Combined management report

- Deutsche Börse: Fundamental information about the Group Strategy and steering parameters Economic situation Non-financial declaration Risk report Report on opportunities Report on opportunities Report on expected developments Report on post-balance sheet date events **Corporate governance statement** Deutsche Börse AG (disclosures based on HGB)
- Takeover-related disclosures

#### Consolidated financial statements/notes

Remuneration report

Further information

#### Code of conduct for suppliers

Deutsche Börse Group not only requires its management and staff to adhere to high standards – it demands the same from its suppliers and service providers. The code of conduct for suppliers as applicable to Deutsche Börse AG and the central purchasing department requires suppliers, among other things, to respect human rights and environmental regulations and to comply with minimum standards in these areas. The minimum standards also incorporate the requirements of the German Lieferkettensorgfaltspflichtengesetz (Supply Chain Due Diligence Act) and the UK Modern Slavery Act. Service providers and suppliers must sign this code of conduct or enter into an equivalent voluntary commitment before they can do business with Deutsche Börse AG and the Group companies represented by the central purchasing department. The code of conduct for suppliers is reviewed regularly in the light of current developments and amended if necessary. It can be found online at www.deutsche-boerse.com > Responsibility > Sustainability > Our policies and guidelines.

#### Sustainability and values

Deutsche Börse Group's business activities are based on the legal frameworks and ethical standards of the different countries in which the Group operates. A key way in which we underscore the values we consider important for the Deutsche Börse Group is by joining initiatives and organisations that advocate generally accepted ethical standards. Relevant memberships are as follows:

**UN Global Compact** <u>www.unglobalcompact.org</u>: this voluntary business initiative established by the United Nations aims to achieve a more sustainable and more equitable global economy. At the heart of the compact are ten principles covering the areas of human rights, labour, environment protection and anticorruption. Deutsche Börse Group has submitted annual communications on progress (COPs) on its implementation of the UN Global Compact since 2009. **Charta der Vielfalt** <u>www.charta-der-vielfalt.de</u>: as a signatory to the Diversity Charter, the company has committed to acknowledging, respecting and promoting the diversity of its workforce, customers and business associates – irrespective of their age, gender, disability, race, religion, nationality, ethnic background, sexual orientation or identity.

**International Labour Organization** www.ilo.org: this UN agency is the international organisation responsible for drawing up and overseeing international labour standards. It brings together representatives of governments, employees and employers to promote the joint development of policies and programmes. Deutsche Börse Group has signed up to the ILO's labour standards and hence has agreed to abide by them.

#### Sustainability in corporate governance

Sustainability is of significant importance for the corporate strategy of Deutsche Börse Group. It is therefore an essential element of corporate governance at the level of both the Executive Board and the Supervisory Board. The Executive Board of Deutsche Börse AG takes all strategic decisions concerning sustainability matters at Deutsche Börse Group. It was supported in the reporting year by the interdisciplinary Group Sustainability Board, which is chaired by the CFO. The Group Sustainability Board is the central management board for sustainability topics in Deutsche Börse Group. It deals with company initiatives relating to environmental, social and governance topics (ESG). This includes advising on and monitoring the integration of sustainability into corporate planning and controlling. The Group Sustainability Board has been replaced by the Group Sustainability Committee as of 1 January 2024. The Group Sustainability Committee is the new central management unit for sustainability topics in Deutsche Börse Group. It is chaired by the Chief Sustainability Officer and supports and advises the Executive Board on all aspects of sustainability. The Group Sustainability Committee is intended to ensure the implementation of effective ESG practices in accordance with applicable policies and guidelines.

#### Combined management report

#### Deutsche Börse:

- Fundamental information about the Group Strategy and steering parameters Economic situation Non-financial declaration Risk report Report on opportunities Report on opportunities Report on expected developments Report on post-balance sheet date events **Corporate governance statement** Deutsche Börse AG (disclosures based on HGB)
- Takeover-related disclosures

#### Consolidated financial statements/notes

Remuneration report

Further information

The Group ESG Strategy department, which reports to the CEO, primarily provides support by continuously monitoring the ESG profile and climate strategy of Deutsche Börse Group. Responsibility for ESG reporting was transferred from Group ESG Strategy to the section Sustainability Reporting, which is part of the CFO function, on 1 October 2023.

At the Supervisory Board level, the Strategy and Sustainability Committee has dealt, in particular, with sustainable corporate governance and activities in the field of ESG at Deutsche Börse Group since 2021. In addition to embedding ESG in the work of the Supervisory Board in this way, it is particularly important for the board as a whole and in the other Supervisory Board committees, especially the Audit Committee, the Risk Committee and the Nomination Committee. Current, relevant sustainability aspects also form part of the training programme for the Executive Board and Supervisory Board and are dealt with in workshops and seminars.

To promote the sustainable development of the Deutsche Börse Group, ESG targets are an integral part of the remuneration system for the Executive Board. Details of the Executive Board remuneration system can be found in the "Remuneration report".

Further information on this subject can be found online at www.deutsche-boerse.com > Responsibility > Sustainability. More information about the Supervisory Board committee, Strategy and Sustainability, can be found in the chapter Supervisory Board committees. Details of the work carried out by the Strategy and Sustainability Committee are included in the "Supervisory Board Report".

#### Control and risk management systems

Deutsche Börse Group's pivotal role in the financial sector requires that it handles information and risks responsibly. The Group has a number of rules and processes for this purpose. They comprise both statutory and internal rules that can be adapted specifically to individual industry segments. They include policies on whistleblowing, risk management and the internal control system.

#### Whistleblower system

Deutsche Börse Group plays an active role in the fight against breaches of rules and regulations. One example is Deutsche Börse Group's whistleblowing system, which provides a channel to report non-compliant behaviour. Deutsche Börse Group uses the Business Keeper Monitoring System (BKMS®), an online application that enables employees, clients and third parties to report matters that could be criminal offences and incidents of non-compliance by employees or third parties concerning the business of Deutsche Börse Group. Reports can be made in their own name or anonymously and can be made around the clock.

Further information regarding the whistleblower system can be found at <u>www.deutsche-boerse.com</u> > Our Company > Contact > Whistleblower system.

#### Combined management report

- Deutsche Börse: Fundamental information about the Group Strategy and steering parameters Economic situation Non-financial declaration Risk report Report on opportunities Report on opportunities Report on expected developments Report on post-balance sheet date events **Corporate governance statement** Deutsche Börse AG (disclosures based on HGB)
- Takeover-related disclosures

#### Consolidated financial statements/notes

Remuneration report

Further information

#### Policies and guidelines on control and risk management system

Functioning control systems are important parts of stable and sustainable business processes. Deutsche Börse Group's enterprise-wide control systems are embedded in an overarching framework. This comprises, among other things, the legal requirements, the recommendations of the German Corporate Governance Code, international regulations and recommendations and other company-specific policies. The executives responsible for the different elements of the control system are in close contact with each other and with the Executive Board. Key aspects of its design and implementation are also reported regularly to the Supervisory Board or its committees. Equally, the Group has an enterprise-wide risk management system that covers and provides mandatory rules for functions, processes and responsibilities. The internal control system and risk management system also cover sustainability-related targets. Details of the internal control system and risk management at Deutsche Börse Group can be found in the "Risk report" section.

From its examination of the internal control and risk management system and the reports of the Internal Audit function regarding its risk-oriented and process-independent controls conducted, the Executive Board does not have any indications which would result in reservations regarding the appropriateness and efficacy of the systems.

# Working practices of the Executive Board and the Supervisory Board

An important fundamental principle of the German Stock Corporation Act is the dual board system – which assigns separate, independent responsibilities to the Executive Board and the Supervisory Board. These responsibilities and their implementation at Deutsche Börse AG are set out in detail in the following paragraphs.

Both boards perform their duties in the interests of the company and with the aim of achieving a sustainable, long-term increase in value. Their actions are based on the principle of responsible corporate governance. The Executive Board and Supervisory Board of Deutsche Börse AG therefore work closely together in a spirit of mutual trust. The Executive Board provides the Supervisory Board with comprehensive information on the company's and the Group's position and the course of business in a regular and timely manner. In addition, the Executive Board informs the Supervisory Board regularly concerning issues relating to corporate planning, the risk situation and risk management, compliance and the company's control systems. The strategic orientation of the company is examined in detail and agreed upon with the Supervisory Board. Implementation of the relevant measures is discussed at regular intervals. The Chief Executive Officer reports to the Supervisory Board without undue delay, orally or in writing, on matters that are of special importance to the company.

In addition, the CEO keeps the Chair of the Supervisory Board continuously and regularly informed of the current developments affecting the company's business, significant transactions, upcoming decisions and the long-term outlook and discusses these issues with him or her. The Supervisory Board may also request reports from the Executive Board at any time, especially on matters and business transactions at Deutsche Börse AG and subsidiaries that have a significant impact on Deutsche Börse AG's position. The Rules of Procedures for the Executive Board and Supervisory Board contain provisions on

#### Combined management report

Deutsche Börse: Fundamental information about the Group

Strategy and steering parameters Economic situation Non-financial declaration Risk report Report on opportunities Report on expected developments Report on post-balance sheet date events **Corporate governance statement** 

#### Deutsche Börse AG

(disclosures based on HGB) Takeover-related disclosures

#### Consolidated financial statements/notes

Remuneration report

Further information

the corresponding information rights and obligations of the Executive Board and Supervisory Board exceeding statutory regulations.

#### Deutsche Börse AG's Executive Board

The Executive Board manages Deutsche Börse AG and the Deutsche Börse Group. The Executive Board had six members in the reporting year. The main duties of the Executive Board include defining the Group's corporate goals and sustainable strategic orientation, managing and monitoring the operating units, as well as establishing and monitoring an efficient risk management system. The Executive Board is responsible for preparing the annual and consolidated financial statements of Deutsche Börse AG, as well as for producing financial information during the course of the year. In addition, it must ensure the company's compliance with legal requirements and official regulations.

The members of the Executive Board are jointly responsible for all aspects of management. Irrespective of this collective responsibility, the individual members manage the company's business areas assigned to them in the Executive Board's schedule of responsibilities independently and are personally responsible for them. In addition to the business areas, the functional areas of responsibility are that of the Chief Executive Officer (CEO), the Chief Financial Officer (CFO), the Chief Information Officer/Chief Operating Officer (CIO/COO) and Governance, People & Culture. The business areas cover the operating business units, such as the company's cash market activities, the derivatives business, the market data business, securities settlement and custody, collateral and liquidity management, fund distribution services as well as the Investment Management Solutions segment with offerings in the areas of indices, analytics, sustainability information (ESG) and software. For details, see "Deutsche Börse: Fundamental information about the Group" section and www.deutsche-boerse.com > Company > Deutsche Börse Group > Business areas.

Further details of the Executive Board's work are set out in the bylaws that the Supervisory Board has adopted for the Executive Board. Among other things, these list issues that are reserved for the entire Executive Board, special measures requiring the approval of the Supervisory Board, other procedural details and the arrangements for passing resolutions. The Executive Board holds regular meetings. They are convened by the CEO, who coordinates the work of the Executive Board. Any Executive Board member can require a meeting to be convened. In accordance with its bylaws, the entire Executive Board normally takes decisions on the basis of resolutions passed by a simple majority of the members voting on them in each case. If a vote is tied, the CEO has the casting vote.

More information on the Executive Board, its composition, members' individual appointments and biographies can be found at <u>www.deutsche-boerse.com</u> > Investor Relations > Corporate Governance > Executive Board.

#### Deutsche Börse AG's Supervisory Board

The Supervisory Board supervises and advises the Executive Board in its management of the company. This also covers sustainability matters. The Supervisory Board supports the Executive Board in significant business decisions and provides advice on strategically important issues. In the Rules of Procedures for the Executive Board, the Supervisory Board has defined transactions of fundamental importance which require its approval. In addition, the Supervisory Board is responsible for appointing the members of the Executive Board, deciding on their total remuneration and examining Deutsche Börse AG's annual and consolidated financial statements and the combined management report. Details of the Supervisory Board's work during the 2023 financial year can be found in the "Report of the Supervisory Board".

#### Combined management report

Deutsche Börse: Fundamental information about the Group Strategy and steering parameters Economic situation Non-financial declaration Risk report Report on opportunities Report on expected developments Report on post-balance sheet date events **Corporate governance statement** Deutsche Börse AG (disclosures based on HGB)

Takeover-related disclosures

#### Consolidated financial statements/notes

Remuneration report

Further information

The Supervisory Board consists of 16 members, made up of an equal number of shareholder representatives and employee representatives in line with the German Mitbestimmungsgesetz (MitbestG, German Co-determination Act). The term of office of the current members ends at the Annual General Meeting in 2024.

The Supervisory Board holds at least six regular meetings every year. In addition, extraordinary meetings are held as required. Executive Board members attend the meetings unless the Supervisory Board decides otherwise in any particular case. The Supervisory Board also meets regularly without the Executive Board. Exchanges also take place as necessary with the annual auditors. The committees also hold regular meetings. Unless mandatory statutory provisions or the articles of incorporation call for a different procedure, the Supervisory Board passes its resolutions by a simple majority. If a vote is tied, the Chair has the casting vote. Further details of how the Supervisory Board and its committees work are defined in particular in the Rules of Procedure for the Supervisory Board, which can be downloaded at <u>www.deutsche-boerse.com</u> > Investor Relations > Corporate Governance > Supervisory Board > Rules of procedure.

The Supervisory Board reviews both the knowledge, skill and experience of the Executive Board and Supervisory Board as a whole and of their members regularly, at least once a year, and examines the structure, size, composition and performance of the Executive Board and Supervisory Board. Its review is based on a catalogue of specific targets, including qualification requirements, which, in turn, are reviewed regularly by the Supervisory Board. As a result of this review the qualification matrix was amended in the reporting year to show the competences "Strategy" and "Sustainability" separately. In this way, the Supervisory Board has made the qualification matrix even more transparent. The Supervisory Board also regularly, at least once a year, reviews the effectiveness of its work, discusses opportunities for improvement and decides on suitable measures if necessary. The concrete targets are described in the chapter Targets for composition and qualification requirements of the Supervisory Board

and the annual effectiveness review is described in the chapter Examination of the effectiveness of Supervisory Board work.

The Chair of the Supervisory Board consults, on a regular basis, with the shareholder and employee representatives on the Supervisory Board, also outside the meetings, and arranges talks to prepare for the Supervisory Board meetings as necessary. Separate pre-meetings of shareholder and employee representatives also take place regularly before the ordinary meetings of the full Supervisory Board.

#### Combined management report

Deutsche Börse: Fundamental information about the Group Strategy and steering parameters Economic situation Non-financial declaration Risk report Report on opportunities Report on opportunities Report on expected developments Report on post-balance sheet date events **Corporate governance statement** Deutsche Börse AG (disclosures based on HGB)

#### Consolidated financial statements/notes

Takeover-related disclosures

Remuneration report

Further information

#### Supervisory Board committees

The Supervisory Board's goal in establishing committees is to improve the efficiency of its work by examining complex matters in smaller groups that prepare them for the plenary meeting of the Supervisory Board. Additionally, the Supervisory Board has delegated individual decision-making powers to the committees, to the extent that this is legally permissible. The Supervisory Board had seven committees in the reporting period. For details of the committees, please refer to the tables Supervisory Board committees in the reporting year: composition and responsibilities. Their individual responsibilities are governed by the Supervisory Board's bylaws. The committees' rules of procedure correspond to those for the plenary meeting of the Supervisory Board. Details of the current duties and members of the individual committees can be found online at <u>www.deutsche-boerse.com</u> > Corporate Governance > Investor Relations> Supervisory Board > Committees. The chairs of the individual committees report to the plenary meeting about the subjects addressed and resolutions passed in the committee meetings. Outside the meetings the Chair of the Audit Committee also reports regularly to the Audit Committee and the full Supervisory Board on her regular exchanges with the annual auditor. Information on the Supervisory Board's concrete work and meetings during the reporting period can be found in the Report of the Supervisory Board.

More information on the Supervisory Board and its committees, the individual members and their appointments and biographies, can be found at: <u>www.deutsche-boerse.com</u> > Corporate Governance> Investor Relations > Supervisory Board.

#### Combined management report

Deutsche Börse:

- Fundamental information about the Group
- Strategy and steering parameters
- Economic situation
- Non-financial declaration
- Risk report
- Report on opportunities
- Report on expected developments
- Report on post-balance sheet date events

#### Corporate governance statement

- Deutsche Börse AG
- (disclosures based on HGB)
- Takeover-related disclosures

#### Consolidated financial statements/notes

Remuneration report

Further information

Supervisory Board committees in the reporting year: composition and responsibilities

| Members  | Provisions for the composition   |  |  |  |  |  |
|--|--|--|--|--|--|--|
| <ul> <li>Barbara Lambert (Chair)</li> </ul>  | <ul> <li>At least four members who are elected by the Supervisory Board</li> </ul>   |  |  |  |  |  |
| <ul> <li>Andreas Gottschling</li> </ul>  | <ul> <li>At least one member with financial reporting expertise and one other member with auditing expertise<sup>2</sup></li> </ul>  |  |  |  |  |  |
| <ul> <li>Oliver Greie<sup>1</sup></li> </ul>   | <ul> <li>All members familiar with the financial sector</li> </ul>   |  |  |  |  |  |
| <ul> <li>Susann Just-Marx<sup>1</sup></li> <li>Achim Karle<sup>1</sup></li> <li>Michael Rüdiger</li> </ul> | <ul> <li>Prerequisites for the chair of the committee: the person concerned must be independent, and must have specialist knowledge and experience either (i) in the application of accounting principles and internal control and risk management systems or (ii) in auditing, whereby accounting and auditing also include sustaina bility reporting and its auditing</li> </ul>   |  |  |  |  |  |
|  | Persons who cannot chair the committee: the Chair of the Supervisory Board; former members of the company's Executive Board whose appointment ended less   |  |  |  |  |  |
|  | than two years ago   |  |  |  |  |  |
|  | Responsibilities   |  |  |  |  |  |
|  | Deals with issues relating to the preparation of the annual budget and financial topics, particularly capital management   |  |  |  |  |  |
|  | • Deals with issues relating to the adequacy and effectiveness of the company's control systems – in particular, to risk management, compliance and internal aud   |  |  |  |  |  |
|  | <ul> <li>Deals with audit reports and financial reporting issues, including oversight of the financial reporting process</li> </ul>  |  |  |  |  |  |
|  | <ul> <li>Half-yearly financial reports, plus any quarterly financial reports, discusses the results of the reviews with the auditors</li> </ul>  |  |  |  |  |  |
|  | <ul> <li>Examines the annual financial statements and the management report, the consolidated financial statements and the Group management report, discusses the audit report with the external auditors and prepares the Supervisory Board's resolutions adopting the annual financial statements and approving the consolidate financial statements, as well as the resolution on the Executive Board's proposal on the appropriation of profit</li> </ul>    |  |  |  |  |  |
|  | <ul> <li>Prepares the Supervisory Board's recommendation to the Annual General Meeting on the election of the external auditors of the annual financial statements, the consolidated financial statements and the half-yearly financial report (to the extent that the latter is audited or reviewed by external auditors) and makes corre- sponding recommendations to the Supervisory Board</li> </ul>   |  |  |  |  |  |
|  | <ul> <li>Reviews the non-financial reporting (sections 289b, 315b HGB)</li> </ul>  |  |  |  |  |  |
|  | <ul> <li>Monitors the audit, particularly the selection and the independence of the external auditors, the quality of the audit and the additional services provided by the<br/>auditors</li> </ul>  |  |  |  |  |  |
|  | <ul> <li>Issues the engagement letter to the external auditor of the annual financial statements and the consolidated financial statements – including, in particular, the decision on and the commissioning of assigning the auditor (i) to review or audit the half-yearly financial reports, (ii) to review the non-financial reporting and (i to audit the remuneration report, as well as determining focal areas of the audit and the audit fee</li> </ul> |  |  |  |  |  |
|  | <ul> <li>Prepares the Supervisory Board's resolution approving the statement on the German Corporate Governance Code pursuant to section 161 of the AktG and the<br/>corporate governance statement in accordance with section 289f of the HGB</li> </ul>  |  |  |  |  |  |
|  | <ul> <li>Control procedures on related-party transactions pursuant to section 111a (2) sentence 2 AktG</li> </ul>  |  |  |  |  |  |
|  | <ul> <li>Every member of the Audit Committee has the right to obtain information via the Chair of the Audit Committee from the heads of the company's main central de partments; the Chair of the Audit Committee notifies all the committee members of the information obtained</li> </ul>  |  |  |  |  |  |

#### Nomination Committee

|  | Nonimation Committee                           |  |
|--|--|--|
| Combined management report               | Members  | Provisions for the composition   |
| Deutsche Börse:                          | <ul> <li>Martin Jetter (Chair)</li> </ul>      | Chaired by the Chair of the Supervisory Board  |
| Fundamental information about the Group  | <ul> <li>Markus Beck<sup>1</sup></li> </ul>    | At least five other members who are elected by the Supervisory Board   |
| Strategy and steering parameters         | <ul> <li>Nadine Brandl<sup>1</sup></li> </ul>  | Responsibilities   |
| Economic situation                       | <ul> <li>Anja Greenwood<sup>1</sup></li> </ul> | Develops a diversity concept for the Supervisory Board   |
| Non-financial declaration                | <ul> <li>Michael Rüdiger</li> </ul>            | • Deals with the regular, at least annual assessment of the structure, size, composition and performance of the Executive Board and Supervisory Board, as well as  |
| Risk report                              | <ul> <li>Clara-Christina Streit</li> </ul>     | possible improvements  |
| Report on opportunities                  |  | • Deals with the regular, at least annual assessment of the qualification requirements of individual members of the Executive Board and Supervisory Board, and the   |
| Report on expected developments          |  | Executive Board and Supervisory Board as a whole   |
| Report on post-balance sheet date events |  | Presentation of competencies in the qualification matrix and preparation of the resolution by the Supervisory Board  |
| Corporate governance statement           |  | Proposes suitable candidates to the Supervisory Board for inclusion in the Supervisory Board's election proposal to the Annual General Meeting (the proposal is  |
| Deutsche Börse AG                        |  | submitted by shareholder representatives), including the regular review of the concrete targets and qualification requirements on which proposals are based  |
| (disclosures based on HGB)               |  | Reviews the principles for the selection and appointment of Executive Board members and making recommendations to the Supervisory Board in this regard   |
| Takeover-related disclosures             |  | <ul> <li>Addresses succession planning for the Executive Board, identifies suitable candidates to fill a position on the Executive Board and preparing the resolution to be passed by the Supervisory Board</li> </ul>   |
| Consolidated financial statements/notes  |  | Enters into, amends or terminates service agreements within the framework defined by the Supervisory Board   |
| Consolidated infancial statements/notes  |  | Prepares resolutions of the Supervisory Board on the remuneration system for Executive Board   |
| Remuneration report                      |  | <ul> <li>Prepares resolutions of the Supervisory Board on aggregate remuneration and retirement benefits of individual Executive Board members and determines payments to<br/>surviving dependants and any other similar payments; regularly reviews the reasonableness of Executive Board remuneration and develops proposals for any adjust-<br/>ments when required</li> </ul>                  |
| Further information                      |  | ments where required <ul> <li>Prepares the reporting on the remuneration of the Executive Board and Supervisory Board</li> </ul>   |
|  |  | <ul> <li>Prepares the reporting on the remaineration of the Executive Board and Supervisory Board</li> <li>Approves appointments of members of Deutsche Börse AG's Executive Board to other executive boards, supervisory boards, advisory boards and similar boards, as well as other part-time work and honorary appointments, including any exemptions from the approval requirement</li> </ul> |
|  |  | <ul> <li>Approves the granting or revocation of general powers of attorney</li> </ul>  |
|  |  | <ul> <li>Approves cases in which the Executive Board grants employee's retirement pensions or other individually negotiated retirement benefits, or proposes to enter into</li> </ul>  |
|  |  | employer/works council agreements establishing pension plans   |
|  |  | <ul> <li>Decides on deferring publication of insider information and on drafting ad hoc notifications on information for which the Supervisory Board is responsible</li> </ul>   |
|  |  | <ul> <li>Other tasks and duties set forth in section 4b (5) of the BörsG</li> </ul>  |

1) Employee representatives

#### Combined management report

Deutsche Börse:

Fundamental information about the Group

Strategy and steering parameters

Economic situation

Non-financial declaration

Risk report

Report on opportunities

Report on expected developments

Report on post-balance sheet date events

#### Corporate governance statement

| D        | D.::  |    |  |
|----------|-------|----|--|
| Deutsche | Borse | AG |  |

(disclosures based on HGB)

Takeover-related disclosures

Consolidated financial statements/notes

Remuneration report

Further information

# Provisions for the composition Members Provisions for the composition • Andreas Gottschling (Chair) • At least four members who are elected by the Supervisory Board • Susann Just-Marx<sup>1</sup> • Reviews the risk management framework, including the risk appetite and the risk management roadmap • Barbara Lambert • Reviews the risk management framework, including the risk appetite and the risk management roadmap • Daniel Vollstedt<sup>1</sup> • Oversees monitoring of the Group's operational, financial and business risks • Takes note of and discusses the annual reports on significant risks and the risk management systems at regulated Group entities, to the extent legally permissible

#### Strategy and Sustainability Committee

| Members  | Provisions for the composition  |
|--|---|
| <ul> <li>Martin Jetter (Chair)</li> </ul>      | <ul> <li>Chaired by the Chair of the Supervisory Board</li> </ul>   |
| <ul> <li>Anja Greenwood<sup>1</sup></li> </ul> | At least five other members who are elected by the Supervisory Board  |
| <ul> <li>Achim Karle<sup>1</sup></li> </ul>    | Responsibilities  |
| <ul> <li>Peter Sack<sup>1</sup></li> </ul>     | <ul> <li>Advises the Executive Board on matters of strategic importance to the company and its affiliates</li> </ul>  |
| <ul> <li>Charles Stonehill</li> </ul>          | Addresses fundamental strategic and business issues and deals with the group's purpose  |
| <ul> <li>Chong Lee Tan</li> </ul>              | • Deals with sustainable corporate governance and business activities of Deutsche Börse Group in the areas environmental, social and governance (ESG) criteria (un-<br>less another committee is responsible) |
|  | Deals with significant projects for Deutsche Börse Group  |

1) Employee representatives

#### Technology Committee

| Combined | management | report |
|----------|------------|--------|
|----------|------------|--------|

Deutsche Börse:

- Fundamental information about the Group
- Strategy and steering parameters
- Economic situation
- Non-financial declaration
- Risk report
- Report on opportunities
- Report on expected developments
- Report on post-balance sheet date events

#### Corporate governance statement

Deutsche Börse AG

- (disclosures based on HGB)
- Takeover-related disclosures

Consolidated financial statements/notes

Remuneration report

#### Further information

| Members  | Provisions for the composition  |
|--|---|
| <ul> <li>Shannon A. Johnston<br/>(Chair)</li> </ul>  | <ul> <li>At least four members who are elected by the Supervisory Board</li> <li>Responsibilities</li> </ul>  |
| <ul> <li>Markus Beck<sup>1</sup></li> <li>Andreas Gottschling</li> <li>Peter Sack<sup>1</sup></li> </ul> | <ul> <li>Supports the Supervisory Board in meeting its supervisory duties with respect to the information technology used to execute the Group's business strategy and with respect to information security</li> <li>Advises on IT strategy and architecture</li> </ul> |
| <ul> <li>Charles Stonehill</li> <li>Daniel Vollstedt<sup>1</sup></li> </ul>                              | <ul> <li>Oversees monitoring of technological innovations, the provision of IT services, the technical performance and stability of IT systems, operational IT risks, and information security services and risks</li> </ul>  |
|  |   |
| Chairman's Committee   |   |
| Members  | Provisions for the composition  |

| <ul> <li>Martin Jetter (Chair)</li> </ul>     | <ul> <li>Chaired by the Chair of the Supervisory Board</li> </ul>  |
|---|--|
| <ul> <li>Markus Beck<sup>1</sup></li> </ul>   | Deputy Chair of the Supervisory Board as well as one shareholder representative and one employee representative who are elected by the Supervisory Board |
| <ul> <li>Nadine Brandl<sup>1</sup></li> </ul> | Responsibilities   |
| <ul> <li>Clara-Christina Streit</li> </ul>    | <ul> <li>Time-sensitive affairs</li> </ul>   |

#### Mediation Committee

.

.

. .

| Members                                      | Provisions for the composition   |
|--|--|
| <ul> <li>Martin Jetter (Chair)</li> </ul>    | <ul> <li>Chaired by the Chair of the Supervisory Board</li> </ul>  |
| <ul> <li>Markus Beck<sup>1</sup></li> </ul>  | Deputy Chairperson of the Supervisory Board as well as one shareholder representative and one employee representative each |
| <ul> <li>Oliver Greie<sup>1</sup></li> </ul> | Responsibilities   |
| <ul> <li>Barbara Lambert</li> </ul>          | <ul> <li>Tasks and duties pursuant to section 31 (3) MitbestG</li> </ul>   |

1) Employee representatives

#### Combined management report

#### Deutsche Börse:

- Fundamental information about the Group Strategy and steering parameters Economic situation Non-financial declaration Risk report Report on opportunities Report on opportunities Report on expected developments Report on post-balance sheet date events **Corporate governance statement** Deutsche Börse AG (disclosures based on HGB)
- Takeover-related disclosures

#### Consolidated financial statements/notes

Remuneration report

Further information

# Targets for composition and qualification requirements of the Supervisory Board

In accordance with recommendation C.1 GCGC, the Supervisory Board has adopted a catalogue of specific targets concerning its composition that should serve, above all, as a basis for the nomination of future members. The targets include qualification requirements as well as diversity targets. Furthermore, members shall have sufficient time, as well as the personal integrity and suitability of character, to exercise their office. In addition, more than half the shareholder representatives on the Supervisory Board shall be independent. The targets, including the qualification requirements, are reviewed by the Supervisory Board regularly, at least annually, and modified as necessary. The status of implementation can be seen in the qualification matrix at the end of this statement.

In the reporting year, the Supervisory Board reviewed the specific targets at the recommendation of the Nomination Committee and refined them, so that the competences "Strategy" and "Sustainability" are shown separately in the qualification matrix from this reporting year onwards. In this way, the Supervisory Board has made the qualification matrix even more transparent, and in particular it also shows in which ESG areas the respective Supervisory Board members have sustainability experience. The Supervisory Board, supported by the Nomination Committee, also examined the targets for the overall board and for the individual members and confirmed that they had been met.

#### Qualification requirements

Given their knowledge, skills and professional experience, members of the Supervisory Board shall have the ability to perform the duties of a supervisory board member in a company with international business activities. The Supervisory Board has determined necessary basic competencies and particular competencies. The particular competences are derived from the business model, the corporate targets, as well as from specific regulations applicable to Deutsche Börse Group.

#### **Basic competencies**

Ideally, each Supervisory Board member has the following basic competencies:

- Understanding of business issues
- Analytical and strategic skills
- Understanding of the corporate governance system
- Knowledge of the financial sector
- Understanding of Deutsche Börse AG's activities
- Understanding of Deutsche Börse Group's structure
- Understanding of sustainability matters as relevant to Deutsche Börse AG
- Understanding of the member's own position and responsibilities

#### Combined management report

#### Deutsche Börse:

- Fundamental information about the Group
- Strategy and steering parameters
- Economic situation
- Non-financial declaration
- Risk report
- Report on opportunities
- Report on expected developments
- Report on post-balance sheet date events

#### Corporate governance statement

- Deutsche Börse AG
- (disclosures based on HGB)
- Takeover-related disclosures

#### Consolidated financial statements/notes

#### Remuneration report

Further information

#### Particular competencies

The requirements for particular competences refer to the Supervisory Board in its entirety. At least two of its members should have sound knowledge, especially concerning the following topics:

- Capital markets, business models of stock exchanges and data business
- Clearing, settlement and custody business
- Information technology and security, digitalisation
- Strategy
- Sustainability
- Accounting, finance and audit
- Risk management and compliance
- Regulatory requirements, law

The current composition of the Supervisory Board fulfils these criteria concerning the qualification of its members. The requirements of the German Stock Corporation Act and the GCGC for professional knowledge of accounting and auditing in the Audit Committee are also met. Barbara Lambert, the Chair of the Audit Committee, has the necessary professional knowledge of both auditing and accounting. The same applies to Michael Rüdiger, a member of the Audit Committee, who also has the necessary specialist knowledge of both auditing and accounting.

Barbara Lambert studied economics in Switzerland, where she also obtained her diploma as an auditor. As an active auditor of financial statements and banks over many years, she can draw on extensive experience of conducting and managing audit activities, particularly in the financial sector. She continues to update her auditing knowledge on a regular basis to this day. In addition to chairing the Audit Committee of Deutsche Börse AG, Barbara Lambert is a member or chair of the following audit and risk committees of boards of directors and supervisory boards: Implenia AG (since 2019), Synlab AG (since 2021, mandate will be resigned as of 31 March 2024), Merck KGaA (since 2023) and of the two companies UBS Switzerland AG (since 2022) and Credit Suisse (Switzerland) AG (since 2023), which belong to the same group of companies. In these functions, she regularly attends the training sessions offered by the respective companies. Alongside her work on boards of directors and supervisory boards, Barbara Lambert is a member of many relevant professional associations and networks, such as the Swiss expert association for auditing, tax and trusts (EXPERTsuisse), where in 2007 she was also a member of the expert group for bank auditing, and the German Audit Committee Chair Network of the Audit Committee Institute e.V. Her membership of these associations and networks serves not only the professional exchange but also her further professional training. Her full curriculum vitae is available at www.deutsche-boerse.com > Investor Relations > Corporate Governance > Supervisory Board > Barbara Lambert.

Michael Rüdiger has a degree in business studies and specialised in finance and controlling. He has many years of experience in the finance industry and until 2019 was CEO of DekaBank Deutsche Girozentrale. In addition to his work on the Supervisory Board of Deutsche Börse AG, where he has also been a member of the Audit Committee since 2020, Michael Rüdiger chairs the Audit Committee at Evonik Industries AG and chairs the Supervisory Board of BlackRock Asset Management Deutschland AG (2023) and the Board of Directors of BlackRock Asset Management Schweiz AG (since 2023). In these functions he regularly attends the training sessions offered by the respective companies. Michael Rüdiger is a member of relevant networks, such as the German Audit Committee Chair Network of the Audit Committee Institute e.V., where he discusses professional issues and receives ongoing training. He also regularly attends individual training courses on aspects of auditing and accounting, where he makes use of the expertise offered by large auditing firms. His full curriculum vitae is available at www.deutsche-boerse.com > Investor Relations > Corporate Governance > Supervisory Board > Michael Rüdiger.

#### Combined management report

Deutsche Börse: Fundamental information about the Group Strategy and steering parameters Economic situation Non-financial declaration Risk report Report on opportunities Report on opportunities Report on expected developments Report on post-balance sheet date events **Corporate governance statement** Deutsche Börse AG (disclosures based on HGB)

Takeover-related disclosures

#### Consolidated financial statements/notes

Remuneration report

Further information

#### Independence of Supervisory Board members

In accordance with recommendation C.6 GCGC, the Supervisory Board shall be comprised of what it considers to be an appropriate number of independent shareholder representatives. The shareholder representatives on the Supervisory Board therefore decided that at least half the shareholder representatives on the Supervisory Board shall be independent. Supervisory Board members are considered to be independent within the meaning of C.6 GCGC if they are independent of the company and its Executive Board and independent of any controlling shareholder. In particular, Supervisory Board members are no longer to be considered independent if they have a personal or business relationship with the company or its Executive Board that may cause a substantial (and not merely temporary) conflict of interest. According to recommendation C.7 GCGC, more than half the shareholder representatives shall be independent.

In the opinion of the shareholder representatives on the Supervisory Board, all of them are independent.

### Diversity concept for the Executive Board and the Supervisory Board

The diversity concept for the Executive Board and the Supervisory Board, as adopted by the Supervisory Board in accordance with section 289f (2) no. 6 HGB, has the objective of ensuring a wide range of perspectives and experience through the composition of both bodies. The concept is implemented within the scope of selecting and appointing new Executive Board members or regarding proposals for election of new Supervisory Board members.

#### Flexible age limit and term of office

The Supervisory Board considers the flexible age limit stipulated in its bylaws (generally 70 years) when nominating candidates for election by the Annual General Meeting. Furthermore, the Supervisory Board's bylaws provide for a general limitation to members' maximum term of office to twelve years, which the Supervisory Board shall also consider in its nominations of candidates to the Annual General Meeting.

The flexible age limit for members of the Executive Board provides for the term of office to expire at the end of the month during which a member reaches the age of 60 years. An Executive Board member may be reappointed for one year at a time from the month in which they reach the age of 60. The last period of office should, nevertheless, end at the close of the month in which the Executive Board member turns 65. When appointing members of the Executive Board, the Supervisory Board pursues the objective of achieving an optimal composition of the Executive Board from the company's perspective. In this context, experience and industry knowledge, as well as professional and personal qualifications, play a major role. Depending on the Executive Board position to be filled, it is not just the scope and depth of skills that is decisive, but also whether the specific skills are up to date. The flexible age limit has been deliberately worded to preserve the Supervisory Board's flexibility in taking decisions on appointments.

At present, no Executive Board member has passed the age limit of 65 years.

Theodor Weimer's term of office as Chairman of Deutsche Börse AG's Executive Board runs until 31 December 2024. Theodor Weimer will reach the age of 65 in 2024. Gregor Pottmeyer's term of office as CFO of Deutsche Börse AG runs until 30 September 2025. Gregor Pottmeyer will reach the age of 63 in 2025. While maintaining the general rule on a flexible age limit, the Supervisory Board decided, in view of their long-standing experience and knowledge of the sector and professional and personal qualifications, not to renew

#### Combined management report

Deutsche Börse:

- Fundamental information about the Group Strategy and steering parameters Economic situation Non-financial declaration Risk report Report on opportunities Report on expected developments Report on post-balance sheet date events **Corporate governance statement** Deutsche Börse AG (disclosures based on HGB)
- Takeover-related disclosures

#### Consolidated financial statements/notes

Remuneration report

Further information

Theodor Weimer's and Gregor Pottmeyer's term of office solely on an annual basis once they reached the age of 60.

#### Share of women holding management positions

Deutsche Börse Group is an international company. Working at our company means collaborating with colleagues across over 56 locations from 131 nations. We are proud of the diverse cultural, professional and personal backgrounds of our colleagues around the globe. We are committed to maintaining, supporting and fostering the diverse and inclusive culture of Deutsche Börse AG across all diversity dimensions.

Regulations require us to consider one aspect of this diversity in particular detail in this report: the share of women holding management positions.

Deutsche Börse AG meets the statutory requirements for the proportion of women on the Executive Board and the Supervisory Board. This applies particularly to the diversity requirements for the Executive Board that have been in force since 2021.

Some 37.5 per cent of the shareholder representatives of the Supervisory Board are women and the Supervisory Board is determined to further increase this share.

The Supervisory Board is also determined to increase the proportion of women on the Executive Board, taking the current appointments into consideration. Currently, there is one female member on the board. Future personnel decisions will take this into account.

In detail: with regard to the Supervisory Board, the legally binding gender quota of 30 per cent in accordance with section 96 (2) AktG applies. In order to prevent any discrimination of either shareholder representatives or employee representatives, and in order to increase the planning security in the relevant election procedures, the shareholder representatives on the Supervisory Board have opposed the overall fulfilment of the quota in accordance with section 96 (2) sentence 2 AktG. Thus, the minimum quota of 30 per cent is to be complied with for each gender both with regard to the shareholder representatives and to the employee representatives. Based on the statutory calculation method, this means that at least two women and two men from both the shareholder representatives and the employee representatives must be on the Supervisory Board. There are currently six women on the Supervisory Board: three women among the shareholder representatives and three women among the employee representatives. The statutory gender quota is therefore fulfilled.

A statutory minimum quota for the Executive Board was introduced in the Act to Extend and Amend the Act on Equal Participation of Women and Men in Management Positions in the Private and Public Sectors (FüPoG II) of 10 June 2021. Executive Boards of listed companies with more than three members must include at least one woman and one man (section 76 (3a) AktG). This statutory minimum participation requirement replaces the obligation of companies to set a legally non-binding target quota. Deutsche Börse AG meets these statutory requirements and reports on them in accordance with section 289f (2) No. 5a HGB.

#### Combined management report

- Deutsche Börse: Fundamental information about the Group
- Strategy and steering parameters
- Economic situation
- Non-financial declaration
- Risk report
- Report on opportunities
- Report on expected developments
- Report on post-balance sheet date events

#### Corporate governance statement

- Deutsche Börse AG
- (disclosures based on HGB)
- Takeover-related disclosures

#### Consolidated financial statements/notes

Remuneration report

Further information

#### International profile

The composition of the Executive Board and the Supervisory Board shall reflect the company's international activities. With Dr Andreas Gottschling, Shannon A. Johnston, Barbara Lambert, Charles Stonehill, Clara-Christina Streit and Chong Lee Tan, there are six shareholder representatives on the Supervisory Board who are not, or not exclusively, German citizens. In addition, many of the members of the Supervisory Board have long-term professional experience in the international field or are working abroad on a permanent basis. The Supervisory Board will therefore continue to meet the objectives concerning its international composition.

The same applies to the Executive Board, where Stephan Leithner holds non-German citizenship, and whose members have gained long-standing international working experience as well.

#### Educational and professional background

The Supervisory Board has set itself the objective of considering an appropriate range of educational and professional backgrounds regarding its own composition, as well as regarding the composition of the Executive Board. In addition to possessing professional experience in the financial services industry, members of the Executive Board and the Supervisory Board also have a professional background in consultancy, the IT sector, auditing, administration and regulation. In terms of professional education, most members have business, economics or legal degrees, in addition to backgrounds in IT, engineering and other areas. Education and professional experience thus also contribute to fulfilling the previously mentioned qualification requirements for Supervisory Board members.

The composition of both Deutsche Börse AG's Supervisory Board and Executive Board is in line with the objectives stated above.

The following qualification matrix provides an overview of how the main targets for the composition of the Supervisory Board are met, and of the extent to which the particular competencies defined in the qualification requirements are present.

#### Qualification matrix: Profile and particular competencies of Supervisory Board members

| Combined management report<br>Deutsche Börse:  |   | Martin Jetter<br>(Chair) | Markus Beck                  | Nadine Brandl                | Andreas<br>Gottschling    | Anja<br>Greenwood            | Oliver Greie                 | Shannon A.<br>Johnston | Susann Just-Marx             |
|--|---|--------------------------|------------------------------|------------------------------|---------------------------|------------------------------|------------------------------|------------------------|------------------------------|
| Fundamental information about the Group  | Member since  | 2018                     | 2018                         | 2018                         | 2020                      | 2021                         | 2022                         | 2022                   | 2018                         |
| Strategy and steering parameters<br>Economic situation   | Independence  | Independent              | Employee repre-<br>sentative | Employee repre-<br>sentative | Independent               | Employee repre-<br>sentative | Employee repre-<br>sentative | Independent            | Employee repre-<br>sentative |
| Non-financial declaration  | Gender  | Male                     | Male                         | Female                       | Male                      | Female                       | Male                         | Female                 | Female                       |
| Risk report  | Year of birth   | 1959                     | 1964                         | 1975                         | 1967                      | 1974                         | 1976                         | 1971                   | 1988                         |
| Report on opportunities  | Nationality   | German                   | German                       | German                       | German, Swiss             | German                       | German                       | USA                    | German                       |
| Report on expected developments  | International experience  | Yes                      | No                           | No                           | Yes                       | Yes                          | No                           | Yes                    | Yes                          |
| Report on post-balance sheet date events<br><b>Corporate governance statement</b><br>Deutsche Börse AG<br>(disclosures based on HGB)<br>Takeover-related disclosures | Educational and professional background <sup>1</sup>                        | Engineering              | Law                          | Law                          | Economics and mathematics | Law                          | Nursing                      | General studies        | Administration,<br>economics |
|  | Particular competencies   |                          |                              |                              |                           |                              |                              |                        |                              |
|  | Capital markets, business<br>models of stock exchanges<br>and data business | ✓                        | $\checkmark$                 |                              |                           |                              |                              |                        |                              |
| Consolidated financial statements/notes  | Clearing, settlement and custody business                                   |                          |                              |                              |                           | √                            |                              |                        | ✓                            |
| Remuneration report  | Information technology and security, digitalisation                         | $\checkmark$             |                              |                              | ✓                         |                              |                              | ✓                      |                              |
| Further information  | Strategy  | ✓                        | ✓                            |                              |                           | ✓                            |                              |                        |                              |
|  | Sustainability <sup>2</sup>   | √                        | $\checkmark$                 | ✓                            |                           |                              |                              |                        |                              |
|  | Accounting, finance and audit   |                          | ✓                            | ✓                            | ✓                         |                              |                              |                        |                              |
|  | Risk management and compliance  | $\checkmark$             |                              | ~                            | √                         |                              | ~                            |                        | ✓                            |
|  | Regulatory requirements, law  | √                        | ✓                            | ✓                            |                           | √                            |                              |                        |                              |

1) The curricula vitae of the Supervisory Board members can be found at <u>www.deutsche-boerse.com</u> > Investor Relations > Corporate Governance > Supervisory Board 2) Sustainability expertise is described in more detail below

#### Qualification matrix: Profile and particular competencies of Supervisory Board members

| Combined management report  |   | Achim Karle                  | Barbara Lambert                  | Michael Rüdiger           | Peter Sack                   | Charles Stonehill | Clara-C. Streit  | Chong Lee Tan                     | Daniel Vollstedt             |
|---|---|------------------------------|----------------------------------|---------------------------|------------------------------|-------------------|------------------|-----------------------------------|------------------------------|
| Deutsche Börse:   | Member since  | 2018                         | 2018                             | 2020                      | 2021                         | 2019              | 2019             | 2021                              | 2021                         |
| Fundamental information about the Group<br>Strategy and steering parameters | Independence  | Employee repre-<br>sentative | Independent                      | Independent               | Employee repre-<br>sentative | Independent       | Independent      | Independent                       | Employee repre-<br>sentative |
| Economic situation  | Gender  | Male                         | Female                           | Male                      | Male                         | Male              | Female           | Male                              | Male                         |
| Non-financial declaration   | Year of birth   | 1973                         | 1962                             | 1964                      | 1962                         | 1958              | 1968             | 1962                              | 1976                         |
| Risk report   | Nationality   | German                       | German, Swiss                    | German                    | German                       | British, USA      | German, USA      | Singapore                         | German                       |
| Report on opportunities   | International experience  | Yes                          | Yes                              | Yes                       | No                           | Yes               | Yes              | Yes                               | No                           |
| Report on expected developments<br>Report on post-balance sheet date events | Educational and professional background <sup>1</sup>                        | Finance                      | Banking, econom-<br>ics, auditor | Banking, business studies | Economist, politics          | History           | Business studies | Economics and ad-<br>ministration | IT and business studies      |
| Corporate governance statement<br>Deutsche Börse AG                         | Particular competencies   |                              |                                  |                           |                              |                   |                  |                                   |                              |
| (disclosures based on HGB)<br>Takeover-related disclosures                  | Capital markets, business<br>models of stock exchanges<br>and data business | $\checkmark$                 |                                  | $\checkmark$              | $\checkmark$                 | √                 | $\checkmark$     | $\checkmark$                      |                              |
| Consolidated financial statements/notes                                     | Clearing, settlement and custody business                                   |                              |                                  | ~                         | ✓                            | ✓                 | ✓                |                                   |                              |
| Remuneration report   | Information technology and security, digitalisation                         |                              | <b>√</b>                         |                           |                              | ✓                 |                  |                                   | $\checkmark$                 |
|   | Strategy  |                              |                                  | ✓                         |                              | ✓                 | ✓                | ✓                                 |                              |
| Further information   | Sustainability <sup>2</sup>   | ✓                            | ✓                                | ✓                         |                              | ✓                 | √                |                                   |                              |
|   | Accounting, finance and audit   |                              |                                  | ✓                         |                              |                   | ✓                | √                                 |                              |
|   | Risk management and compliance  |                              | $\checkmark$                     | ✓                         |                              | $\checkmark$      |                  |                                   | ✓                            |
|   | Regulatory requirements, law  |                              |                                  | ✓                         |                              | ✓                 |                  |                                   |                              |

1) The curricula vitae of the Supervisory Board members can be found at <u>www.deutsche-boerse.com</u> > Investor Relations > Corporate Governance > Supervisory Board 2) Sustainability expertise is described in more detail below

#### Combined management report

- Deutsche Börse:
- Fundamental information about the Group
- Strategy and steering parameters
- Economic situation
- Non-financial declaration
- Risk report
- Report on opportunities
- Report on expected developments
- Report on post-balance sheet date events

#### Corporate governance statement

- Deutsche Börse AG
- (disclosures based on HGB)
- Takeover-related disclosures

#### Consolidated financial statements/notes

Remuneration report

#### Further information

Please refer to <u>www.deutsche-boerse.com</u> > Investor Relations > Corporate Governance > Supervisory Board for further information concerning the members of the Supervisory Board and its committees. For further information concerning the members of the Executive Board, please see www.deutsche-boerse.com > Investor Relations > Corporate Governance > Executive Board. In addition to the basic knowledge of sustainability topics acquired partly from training sessions for the whole Supervisory Board, 8 of the 16 Supervisory Board members have more in-depth experience and knowledge of sustainability-related topics.

| Martin Jetter  | Markus Beck   | Nadine Brandl  | Achim Karle   | Barbara Lambert   | Michael Rüdiger   | Charles Stonehill   | Clara-C. Streit  |
|--|---|--|---|---|---|---|--|
| E/S/G  | S/G   | S/G  | E/S/G   | E/S/G   | E/S/G   | E/S/G   | S/G  |
| Sustainable corporate<br>governance focusing on<br>environment, diversity,<br>equity and inclusion;<br>winner of the IBM Chair-<br>man's Environmental<br>Award (2018) | Long-standing legal<br>adviser on corporate<br>governance and<br>sustainability-related<br>regulation | Expert in social sustaina-<br>bility topics and regula-<br>tion from prior profes-<br>sional activities (aca-<br>demia and research,<br>trade union and legal<br>work) | Expert for ESG indices;<br>member of the works<br>council's Sustainability<br>working group | Expert in sustainability<br>reporting and auditing<br>and the underlying<br>standards | Expert in sustainability<br>reporting and auditing<br>and the underlying<br>standards; expert on<br>sustainability standards<br>in asset management | Independent adviser to<br>companies with a sus-<br>tainable purpose | Chair of the Government<br>Commission Corporate<br>Governance (GCCG);<br>long-standing involve-<br>ment with leadership<br>and staff development |

## Preparing the election of shareholder representatives to the Supervisory Board

The term of office of all the Supervisory Board members ends at the close of the Annual General Meeting 2024. The Supervisory Board's Nomination Committee, whose responsibility it is to put forward suitable candidates to the Supervisory Board for its proposals for election to the Annual General Meeting, has therefore dealt in detail with the election by the Annual General Meeting of the shareholder representatives to the Supervisory Board in 2024. Michael Rüdiger has decided not to stand again for election to the Supervisory Board. In a resolution dated 6 February 2024, the shareholder representatives on the Nomination Committee proposed eight candidates for election as shareholder representatives by the Annual General Meeting. Seven of the eight proposed candidates are currently Supervisory Board members; one candidate has not been a member to date. The targets for the composition of the Supervisory Board and the qualification requirements were taken into account when selecting this candidate. To this end, the shareholder representatives on the Nomination Committee began by drawing up a long list of suitable individuals. After interviewing the candidates on the long list, the shareholder representatives on the Nomination Committee agreed on a new candidate for the Supervisory Board elections in 2024. Information about all the candidates, including their CVs, will be sent with the invitation to the Annual General Meeting of Deutsche Börse AG to be held on 14 May 2024, and can also be viewed before the Annual General Meeting at <u>www.deutsche-boerse.com/agm</u>.

#### Combined management report

Deutsche Börse: Fundamental information about the Group Strategy and steering parameters Economic situation Non-financial declaration Risk report Report on opportunities Report on opportunities Report on expected developments Report on post-balance sheet date events **Corporate governance statement** Deutsche Börse AG (disclosures based on HGB)

#### Consolidated financial statements/notes

Takeover-related disclosures

Remuneration report

Further information

# Training and professional development measures for members of the Supervisory Board

As a matter of principle, Supervisory Board members are responsible for their continuing professional development. Deutsche Börse AG follows recommendation D.11 GCGC and the guidelines of the European Securities and Markets Authority (ESMA) on management bodies of market operators and data reporting services providers, and supports Supervisory Board members in this endeavour. For example, it organises targeted introductory events for new Supervisory Board members and workshops on selected strategy, sustainability and current issues or on topics of fundamental importance. In addition to a specific workshop on the Horizon 2026 strategy process, two technology workshops on artificial intelligence and cybersecurity were held in the reporting year. Another two workshops were held on sustainability topics, which dealt with sustainability regulation and the future world of work in sectors relevant to Deutsche Börse AG. One workshop took place on the role of Deutsche Börse Group in the capital markets. Deutsche Börse AG covers the costs of workshops and basic training organised by itself for new Supervisory Board members. They also comprise training events from the Qualified Supervisory Board educational programme that the company designed itself. Deutsche Börse AG also covers the costs of third-party training activities in individual cases. Further information about the Supervisory Board workshops can be found in the Report of the Supervisory Board.

## Examination of the effectiveness of Supervisory Board work

Deutsche Börse AG regards regular reviews of the effectiveness of Supervisory Board work – in accordance with recommendation D.12 GCGC – as a key component of good corporate governance. The annual effectiveness review is supported by an external service provider every third year, most recently in 2022. The effectiveness review in 2023 took place internally in the third quarter by means of a structured questionnaire and covered the tasks and composition of the Supervisory Board, collaboration within the Supervisory Board and with the Executive Board, as well as Supervisory Board and committee meetings. In addition, topics relating to the discussion and working culture and how current matters are dealt with by the Supervisory Board were addressed. The review yielded positive results, both in terms of overall effectiveness as well as regarding the audited subject areas. The Supervisory Board discussed the suggestions for improvement that were made, such as giving greater weight to the perspectives of external stakeholders of Deutsche Börse Group and developing the opportunities for exchange within the Supervisory Board, and initiated steps to implement them.

#### Long-term succession planning for the Executive Board

Together with the Executive Board, the Supervisory Board ensures that longterm succession planning takes place. For this purpose the Supervisory Board, or its Nomination Committee, regularly – at least once a year – concerns itself with potential candidates for the Executive Board. The Chair of the Executive Board is involved in these considerations, provided that the discussions do not refer to their own succession. The Supervisory Board prepares an applicant profile for vacant Executive Board positions. It takes care to ensure that the knowledge, expertise and experience of all Executive Board members is diverse and well balanced and adheres to the adopted diversity concept. Moreover, the Supervisory Board ensures it is informed regularly about the succession planning at the first level beneath the Executive Board, and provides advice to the Executive Board in this regard.

#### Combined management report

Deutsche Börse: Fundamental information about the Group

- Strategy and steering parameters
- Economic situation
- Non-financial declaration
- Risk report
- Report on opportunities
- Report on expected developments
- Report on post-balance sheet date events

#### Corporate governance statement

- Deutsche Börse AG (disclosures based on HGB)
- Takeover-related disclosures

#### Consolidated financial statements/notes

Remuneration report

Further information

# Target figures for the proportion of female executives beneath the Executive Board

Deutsche Börse AG's Executive Board has defined target quotas for women on the two management levels beneath the Executive Board, in accordance with section 76 (4) AktG, in each case referring to Deutsche Börse AG. By 31 December 2023, the proportion of women holding positions in the first and second management levels beneath the Executive Board was planned to reach 15 per cent and 27 per cent, respectively. As of 31 December 2023, the share of women holding positions on the first and second management levels beneath the Executive Board at Deutsche Börse AG in Germany was 15 per cent and 24 per cent, respectively.

Changes at the second management level had an impact on the number of female executives and the achievement of the target percentage at this level.

The Deutsche Börse Group is highly international, which means that for the development of female managers and appointments to management positions the consideration of a cross-company and cross-country perspective plays an important role. In this context, the Executive Board had set a Group-wide target share of women holding upper management positions (first three management levels below the Executive Board) of 23 per cent by 31 December 2023, and of women holding lower management positions of 30 per cent during the same period. In fact, this voluntary commitment went further than the statutory obligation. Firstly, the target figures determined in this context relate to Deutsche Börse Group worldwide. Secondly, the definition of management levels/positions was expanded to include heads of teams, for example. On a global level, as at 31 December 2023, these quotas stood at 23 per cent for upper management levels and 33 per cent for lower management positions.

# Shareholder representation, transparent reporting and communication

Shareholders exercise their rights at the Annual General Meeting (AGM). Among other things, the AGM elects the shareholder representatives to the Supervisory Board and decides on formal approval for the actions of the Executive Board and the Supervisory Board. It also passes resolutions on the appropriation of the unappropriated surplus, capital measures, approval of intercompany agreements, amendments to the company's articles of incorporation, Supervisory Board remuneration, approval of the remuneration system for the Executive Board and the remuneration report, and the appointment of the auditors for the financial statements. Ordinary AGMs – at which the Executive Board and the Supervisory Board give an account for the past financial year – take place once a year.

In the spirit of good corporate governance, Deutsche Börse AG aims to make it as easy as possible for shareholders to exercise their shareholder rights and exchange views directly with one another.

For instance, Deutsche Börse AG shareholders may follow the AGM live over the internet and can be represented at the AGM by proxies nominated by Deutsche Börse AG, also by means of electronic communication. The proxies exercise voting rights solely in accordance with shareholders' instructions and can also be reached during the AGM. There is also a postal voting option, which includes electronic communication. When casting their vote, the shareholders have the choice of approving individual agenda items, rejecting them or abstaining.

#### Combined management report

- Deutsche Börse:
- Fundamental information about the Group Strategy and steering parameters Economic situation Non-financial declaration Risk report Report on opportunities Report on opportunities Report on expected developments Report on post-balance sheet date events

#### Corporate governance statement

Deutsche Börse AG (disclosures based on HGB) Takeover-related disclosures

#### Consolidated financial statements/notes

Remuneration report

Further information

The Supervisory Board discusses the results of voting at the AGM on a regular basis. A more in-depth discussion takes place particularly if the results are not within the range expected by the Supervisory Board, so for example if the voting differs significantly from that of comparable companies on fundamentally comparable topics. This was not the case in the reporting year for the resolutions taken at the AGM, including the temporary authorisation to hold virtual AGMs.

Section 118a (1) AktG establishes that a company's articles of incorporations may stipulate that the Annual General Meeting is to be held online, without the physical presence of shareholders or their proxies, or may authorise the Executive Board to adopt the corresponding resolutions.

In the reporting year the Executive Board decided, with the approval of the Supervisory Board, on the basis of the transitional provisions of section 26n (1) of the Introductory Act to AktG that the AGM should take place online, without the physical presence of shareholders or their proxies. Shareholders were able to follow the entire Annual General Meeting live online and exercise their voting rights, also via electronic communications, by means of postal voting or appointing the company proxies. They also had the opportunity to exercise their rights to speak and obtain information during the AGM by means of a video link, and to submit comments beforehand. Additionally, the company voluntarily published the speeches by the Chairs of the Executive Board and Supervisory Board ahead of the Annual General Meeting.

In the reporting year, the AGM of Deutsche Börse AG also decided to amend the company's articles of incorporation and authorise the Executive Board for a limited period of two years to hold the AGM virtually, without the physical presence of shareholders or their proxies. For future AGMs, a decision will be taken individually, and taking the particular circumstances as well as the interests of the company and its shareholders into account, as to whether the AGM should be held virtually, and use made of the authorisation. Past experience, as well as the time and expense involved, may also be taken into consideration. The Executive Board decided on this basis to hold the AGM virtually again in 2024.

The company currently intends to structure future virtual AGMs in a similar way to the ordinary Annual General Meeting in the reporting year. In particular, it intends to refrain from accepting and answering questions ahead of the AGM. Furthermore, the Supervisory Board members will attend the venue in person for the virtual AGM 2024.

To maximise transparency and ensure equal access to information, Deutsche Börse AG's corporate communications generally follow the rule that all target groups should receive all relevant information simultaneously. Deutsche Börse AG's financial calendar informs shareholders, analysts, shareholders' associations, the media and interested members of the public of key events such as the date of the AGM, or publication dates for financial performance indicators.

Ad hoc disclosures, information on directors' dealings and voting rights notifications, corporate reports and interim reports, and company news can all be found on Deutsche Börse's website <u>www.deutsche-boerse.com</u>. Deutsche Börse AG provides information about its annual and consolidated financial statements as well as interim reports in conference calls for analysts and investors. Furthermore, a regular investor day is held and Deutsche Börse continuously outlines its strategy and business developments to everyone who is interested, abiding by the principle that all target groups worldwide must be informed at the same time.

#### Combined management report

Deutsche Börse: Fundamental information about the Group Strategy and steering parameters Economic situation Non-financial declaration Risk report Report on opportunities Report on opportunities Report on expected developments Report on post-balance sheet date events **Corporate governance statement** Deutsche Börse AG (disclosures based on HGB)

#### Consolidated financial statements/notes

Takeover-related disclosures

Remuneration report

Further information

#### Accounting and auditing

Deutsche Börse AG's annual report provides shareholders and interested members of the public with detailed information on Deutsche Börse Group's business performance during the reporting period. Additional information is published in its half-yearly financial report and two quarterly statements. The annual financial statement documents and the annual report are published within 90 days of the end of the financial year (31 December); intra-year financial information (half-yearly financial report and quarterly statements) is made available within 45 days of the end of the relevant quarter or six-month period. Following preparations by the Audit Committee, the annual and consolidated financial statements are discussed by the entire Supervisory Board and with the external auditors, examined and then approved. The Executive Board discusses the half-yearly report and the quarterly statements for the first and third quarters with the Supervisory Board's Audit Committee prior to their publication. The half-yearly financial report is reviewed by the external auditors.

Following the recommendation by the Supervisory Board, the Annual General Meeting 2023 again elected PricewaterhouseCoopers GmbH

Wirtschaftsprüfungsgesellschaft, Frankfurt am Main, (PwC) as the auditors for the annual and consolidated financial statements 2023 and for the auditor's review of the half-yearly financial report in the reporting year. PwC was also engaged to perform a review of the form and contents of the remuneration report during the 2023 financial year. The auditors responsible are Marc Billeb and Michael Rönnberg. They have both been responsible for the audit since 2021. The Supervisory Board's proposal was based on a corresponding recommendation by the Audit Committee, which had obtained the necessary statement of independence from PwC before the election. This states that there are no personal, business, financial or other relationships between the auditor, its governing bodies and audit managers, on the one hand, and the company and the members of its Executive and Supervisory Boards, on the other, that could give cause to doubt the auditor's independence. The Audit Committee checked that this continued to be the case during the reporting period. It also oversaw the financial reporting process in 2023. The Supervisory Board was informed in a timely manner of the committee's work and the insights gained; there were no material findings. Information on audit services and fees is provided in note 6 to the consolidated financial statements.

#### Combined management report

Deutsche Börse:

Fundamental information about the Group Strategy and steering parameters Economic situation Non-financial declaration Risk report Report on opportunities Report on expected developments Report on post-balance sheet date events Corporate governance statement Deutsche Börse AG (notes based on HGB) Business and operating environment Results of operations of Deutsche Börse AG Financial position of Deutsche Börse AG Assets of Deutsche Börse AG Deutsche Börse AG employees Remuneration report of Deutsche Börse AG Corporate governance statement in accordance with section 289f HGB Opportunities and risks facing Deutsche Börse AG Report on expected developments for Deutsche Börse AG Takeover-related disclosures

#### Consolidated financial statements/notes

#### Remuneration report

Further information

### Deutsche Börse AG (notes based on HGB)

The annual financial statements of Deutsche Börse AG are prepared in accordance with the provisions of the German Commercial Code (Handelsgesetzbuch, HGB) and the supplementary provisions of the German Stock Corporation Act (Aktiengesetz, AktG). They are the underlying basis for the notes that follow.

#### Business and operating environment

#### Business model and general position of the company

Deutsche Börse AG is the parent company of Deutsche Börse Group. The parent company's business activities include, first and foremost, the cash and derivatives markets, which are reflected in the Trading & Clearing segment. Deutsche Börse AG also operates essential parts of the Group's information technology. The performance of the Securities Services segment (formerly Clearstream) is primarily reflected in Deutsche Börse AG's business performance via the profit and loss transfer agreement with Clearstream Holding AG. The business and the operating environment of Deutsche Börse AG are largely the same as for the Group. They are described in the section "Macroeconomic and sector-specific environment".

#### Deutsche Börse AG's course of business in the reporting period

Deutsche Börse AG's sales revenue increased by 3.0 per cent in the 2023 financial year, which was in line with the company's expectations. By contrast, total costs (staff costs, amortisation of intangible assets and depreciation of property, plant and equipment and other operating expenses) rose by 6.7 per cent. EBITDA was €2.7 billion in the 2023 financial year and so was significantly above the forecast for the 2023 financial year of €1.4 billion. Net profit was up by 142.1 per cent compared with the previous year. The financial year was mainly defined by the ongoing geopolitical situation and the resulting market risks, rising inflation and interest rate increases by the central banks. Volatility on stock markets was lower overall than in the previous year, however. The increase in net income is primarily due to non-recurring effects within the result from equity investments. This stems partly from the fact that for the first time profits were recognised at Clearstream Holding AG in the period in which they originated, and partly from reorganisation of Deutsche Börse AG's shareholdings. On the basis of these developments, the Executive Board of Deutsche Börse AG considers its performance in 2023 to be positive in context.

#### Combined management report

Deutsche Börse:

Fundamental information about the Group

Strategy and steering parameters

Economic situation

Non-financial declaration

Risk report

Report on opportunities

Report on expected developments

Report on post-balance sheet date events

Corporate governance statement

Deutsche Börse AG

#### (notes based on HGB)

Business and operating environment

#### Results of operations of

Deutsche Börse AG

Financial position of Deutsche Börse AG Assets of Deutsche Börse AG Deutsche Börse AG employees Remuneration report of Deutsche Börse AG Corporate governance statement in accordance with section 289f HGB Opportunities and risks facing Deutsche Börse AG Report on expected developments for

Deutsche Börse AG

Takeover-related disclosures

Consolidated financial statements/notes

Remuneration report

Further information

#### Performance figures for Deutsche Börse AG

| in € m                              | 2023    | 2022    | Change  |
|-------------------------------------|---------|---------|---------|
| Sales revenue                       | 1,697.4 | 1,647.9 | 3.0 %   |
| Total costs                         | 1,280.7 | 1,199.8 | 6.7 %   |
| Net income from equity investments  | 1,764.0 | 524.2   | 236.5 % |
| EBITDA                              | 2,698.8 | 1,215.1 | 122.1 % |
| Net profit for the period           | 2,118.4 | 875.1   | 142.1 % |
| Earnings per share (€) <sup>1</sup> | 11.44   | 4.76    | 140.3 % |

1) Calculation based on weighted average of shares outstanding

#### Results of operations of Deutsche Börse AG

Deutsche Börse AG's sales revenue rose by 3.0 per cent in 2023. This is largely due to an increase in sales revenue of €22.9 million in the Trading & Clearing Segment. For more information on the development of the Trading & Clearing segment, please refer to the "Trading & Clearing segment" section. The other segments mainly relate to the provision of central functions. By contrast, these segments have a material impact on the company's investment income. The breakdown of income by the company's individual segments is shown in the table "Sales revenue by segment".

The company's total costs were up 6.7 per cent year on year. For a breakdown, please refer to the table "Overview of total costs". Staff costs rose by 16.2 per cent year on year during the year under review, to €341.4 million. The increase in staff costs is mainly due to the larger number of employees following the opening of new offices in Czech Republic and Ireland. Amortisation of intangible assets and depreciation of property, plant and equipment increased by 0.4 per cent in the year under review. Other operating expenses were up 4.0 per cent year on year. This stems from the opening of new offices and general price increases. The result of equity investments at Deutsche Börse AG rose year on year by 236.5 per cent in 2023. It consisted partly of dividend income of €261.7 million (2022: €161.6 million) and income from the transfer of profits of €1,474.1 million (2022: €412.2 million). The higher income from profit transfers is due to the fact that for the first time profits were recognised in the year in which they originated at the level of Clearstream Holding AG and its net income for the year increased as a result. An internal reorganisation within Deutsche Börse Group, which included the contribution and the sale of the investment in ISS HoldCo Inc. to ISS STOXX GmbH and the transfer of the investment in Axioma Inc. to SimCorp A/S as a capital contribution, resulted in an overall positive effect of €26.8 million in financial year 2023. Impairment losses of €35.9 million were recognised on financial assets, along with write-ups of €37.3 million.

Earnings before interest, taxes, depreciation and amortisation (EBITDA) went up by 122.1 per cent due to the effects mentioned above. Net income for the period amounted to  $\notin 2,118.4$  million, an increase of 142.1 per cent.

#### Combined management report

Deutsche Börse:

Fundamental information about the Group

Strategy and steering parameters

Economic situation

Non-financial declaration

Risk report

Report on opportunities

Report on expected developments

Report on post-balance sheet date events

Corporate governance statement

#### Deutsche Börse AG

(notes based on HGB)

Business and operating environment

Results of operations of

#### Deutsche Börse AG

#### Financial position of Deutsche Börse AG

Assets of Deutsche Börse AG Deutsche Börse AG employees Remuneration report of Deutsche Börse AG Corporate governance statement in accordance with section 289f HGB Opportunities and risks facing Deutsche Börse AG

Report on expected developments for

Deutsche Börse AG

Takeover-related disclosures

#### Consolidated financial statements/notes

#### Remuneration report

Further information

#### Sales revenue by segment

| in €m                           | 2023    | 2022    | Change  |
|---------------------------------|---------|---------|---------|
| Trading & Clearing              | 1,523.9 | 1,501.0 | 1.5 %   |
| Securities Services             | 107.8   | 116.3   | - 7.3 % |
| Fund Services                   | 54.6    | 25.9    | 110.8 % |
| Investment Management Solutions | 11.1    | 4,7     | 136.2 % |
| Total                           | 1,697.4 | 1,647.9 | 3.0 %   |

#### Overview of total costs

| in €m                         | 2023    | 2022    | Change |
|-------------------------------|---------|---------|--------|
| Staff costs                   | 341.4   | 293.9   | 16.2 % |
| Depreciation and amortisation | 73.9    | 73.6    | 0.4 %  |
| Other operating expenses      | 865.4   | 832.3   | 4.0 %  |
| Total                         | 1,280.7 | 1,199.8 | 6.7 %  |

#### Development of profitability

Deutsche Börse AG's return on equity expresses the ratio of net income after taxes to average equity available to the company during the course of 2023. Return on equity rose from 21.9 per cent in 2022 to 49.1 per cent in the year under review. The increase is particularly due to the one-off effect of recognising profits in the year in which they originated at the level of Clearstream Holding AG for the first time.

#### Financial position of Deutsche Börse AG

As at 31 December 2023, cash and cash equivalents amounted to €150.4 million (2022: €442.0 million). This includes balances on current accounts, fixed-term deposits and other short-term investments, whereby the majority is held in cash.

Deutsche Börse AG has external credit lines available of  $\notin$ 600.0 million (2022:  $\notin$ 600.0 million), which were unused as at 31 December 2023. Moreover, the company has a commercial paper programme in place, which allows for flexible and short-term financings of up to  $\notin$ 2.5 billion, in various currencies. Commercial paper with a nominal value of  $\notin$ 590.0 million (2022:  $\notin$ 60.0 million) was in circulation at year-end.

Through a Group-wide cash-pooling system, Deutsche Börse AG ensures an optimum allocation of liquidity throughout Deutsche Börse Group; in this way, the parent entity makes sure that all subsidiaries are in a position to honour their payment obligations at all times.

Deutsche Börse AG has issued ten corporate loans with a total nominal volume of €6.8 billion. For more details concerning these bonds, please refer to the "Financial position" section.

In the 2023 financial year, Deutsche Börse AG generated cash flow from operating activities of €832.1 million (2022: €1,209.4 million).

Cash flow from investing activities amounted to  $\in$ -3,819.5 million (2022:  $\notin$ -392.5 million). The change is primarily due to the acquisition costs of  $\notin$ 3.9 billion for SimCorp A/S.

#### Combined management report

Deutsche Börse:

- Fundamental information about the Group Strategy and steering parameters Economic situation
- Non-financial declaration
- Risk report
- Report on opportunities
- Report on expected developments
- Report on post-balance sheet date events
- Corporate governance statement

#### Deutsche Börse AG

#### (notes based on HGB)

Business and operating environment Results of operations of

```
Results of operations of
```

```
Deutsche Börse AG
```

Financial position of Deutsche Börse AG

#### Assets of Deutsche Börse AG

#### Deutsche Börse AG employees

Remuneration report of Deutsche Börse AG Corporate governance statement in accordance with section 289f HGB Opportunities and risks facing Deutsche Börse AG

- Report on expected developments for
- Deutsche Börse AG
- Takeover-related disclosures

#### Consolidated financial statements/notes

#### Remuneration report

Further information

Cash flow from financing activities amounted to €3,097.0 million in the year under review (2022: €-812.2 million). A dividend of €661.5 million was paid for the 2022 financial year. Bonds were issued for a total of €3 billion to finance the acquisition of SimCorp A/S. Commercial papers were also issued in the reporting year with a nominal value of €530.0 million. Cash and cash equivalents amounted to €-866.1 million as at the reporting date 31 December 2023 (2022: €-756.5 million). It is made up of liquid funds of €150.4 million (2022: €442.0 million), less cash-pooling liabilities of €1,016.6 million (2022: €1,198.5 million).

#### Cash flow statement (condensed)

| in €m                                       | 2023      | 2022    |
|---|-----------|---------|
| Cash flow from operating activities         | 832.1     | 1,209.4 |
| Cash flow from investing activities         | - 3,819.5 | - 392.5 |
| Cash flow from financing activities         | 3,097.0   | - 812.2 |
| Cash and cash equivalents as at 31 December | - 866.1   | - 756.5 |

### Assets of Deutsche Börse AG

As at 31 December 2023, the non-current assets of Deutsche Börse AG amounted to  $\leq 12,780.5$  million (2022:  $\leq 8,805.5$  million). At  $\leq 12,522.3$  million, most of the non-current assets consisted of shares in affiliated companies (2022:  $\leq 8,024.7$  million). The increase in financial year 2023 is primarily due to the acquisition of SimCorp A/S for  $\leq 3.9$  billion.

Deutsche Börse AG's investments in intangible assets and property, plant and equipment totalled  $\in$ 37.6 million during the year under review (2022:  $\in$ 128.2 million) and were thus lower than in the previous year. Depreciation and amortisation in 2023 amounted to  $\in$ 73.9 million (2022:  $\in$ 73.6 million).

Receivables from and liabilities to affiliated companies include invoices for intra-Group services and amounts invested by Deutsche Börse AG within the scope of cash-pooling arrangements. The receivables from affiliated companies relate to invoices for intra-Group services, but primarily to Clearstream Holding AG for the company's profit transfer of €1,474.1 million. Liabilities to affiliated companies resulted mainly from cash-pooling amounting to €1,025.0 million (2022: €1,199.6 million) and trade liabilities of €80.8 million (2022: €84.8million).

Concerning the change in treasury shares we refer to the more detailed comments in the notes to the financial statements of Deutsche Börse AG in accordance with Section 315 (2) sentence 2 HGB.

#### Deutsche Börse AG employees

The number of employees (as defined by HGB)<sup>1</sup> at Deutsche Börse AG rose by 860 in the reporting year and totalled 2,570 as at 31 December 2023 (31 December 2022: 1,710). The average number of employees at Deutsche Börse AG in the 2023 financial year was 2,158 (2022: 1,701).

Deutsche Börse AG has employees at eight locations around the world. Two offices were opened – in Czech Republic and Ireland – in 2023. During the 2023 financial year, 138 employees left Deutsche Börse AG, resulting in a staff turnover rate of 6 per cent. Deutsche Börse AG employees are 41 years old on average and have been with the company for an average of 8 years.

<sup>1</sup> Employees do not include the company's legal representatives, apprentices and employees on parental leave.

#### Combined management report

Deutsche Börse:

- Fundamental information about the Group
- Strategy and steering parameters
- Economic situation
- Non-financial declaration
- Risk report
- Report on opportunities
- Report on expected developments
- Report on post-balance sheet date events
- Corporate governance statement

#### Deutsche Börse AG

- (notes based on HGB)
- Business and operating environment Results of operations of Deutsche Börse AG Financial position of Deutsche Börse AG Assets of Deutsche Börse AG Deutsche Börse AG employees Remuneration report of Deutsche Börse AG Corporate governance statement in accordance with section 289f HGB Opportunities and risks facing Deutsche Börse AG Report on expected developments for Deutsche Börse AG
- Takeover-related disclosures

Consolidated financial statements/notes

#### Remuneration report

Further information

#### Remuneration report of Deutsche Börse AG

The principles governing the structure and design of the remuneration system at Deutsche Börse AG are the same as those for Deutsche Börse Group, so reference is made to the "Remuneration report" which is published alongside the annual report.

# Corporate governance statement in accordance with section 289f HGB

The corporate governance statement in accordance with section 289f HGB is the same as that for Deutsche Börse Group. Reference is therefore made to the section "Corporate governance statement".

#### Opportunities and risks facing Deutsche Börse AG

The opportunities and risks of Deutsche Börse AG and the activities and processes to manage these are largely the same as for Deutsche Börse Group, so reference is made to the "Risk report" and the "Report on opportunities". As a rule, Deutsche Börse AG shares the opportunities and risks of its equity investments and subsidiaries in accordance with its equity interest. Risks that could potentially threaten the existence of the Eurex Clearing AG subsidiary would also have a direct influence on Deutsche Börse AG based on a letter of comfort issued by Deutsche Börse AG. As at the reporting date, there were no risks jeopardising the company's existence. Further information on the letter of comfort issued to Eurex Clearing AG is available in the section Other financial obligations and off-balance sheet transactions in the notes to the annual financial statements of Deutsche Börse AG. The description of the internal control system (ICS), required by section 289 (4) HGB, is provided in the Risk report section.

#### Report on expected developments for Deutsche Börse AG

The expected developments in Deutsche Börse AG's business are largely subject to the same factors as those influencing Deutsche Börse Group. However, the revenue of Deutsche Börse AG is largely determined by the Trading & Clearing segment, whereby this is mostly generated via Eurex Frankfurt AG (EFAG) and Eurex Clearing AG (ECAG) in the form of revenue transfers (operational management structure).

Additional factors affecting future earnings at Deutsche Börse AG are the investment income from affiliated companies and income from profit transfer agreements.

Deutsche Börse AG expects sales of more than €1.7 billion and EBITDA of more than €1.6 billion for 2024.

Further comments on Deutsche Börse AG can be found in the "Report on expected developments" section.

#### Combined management report

Deutsche Börse:

- Fundamental information about the Group Strategy and steering parameters Economic situation Risk report Report on opportunities Report on expected developments Report on post-balance sheet date events Corporate governance statement Deutsche Börse AG
- (notes based on HGB)
- Takeover-related disclosures

Consolidated financial statements/notes

Remuneration report

Further information

### **Takeover-related disclosures**

Disclosures in accordance with sections 289a sentence 1 and 315a sentence 1 of the German Commercial Code (HGB) and explanatory notes

Deutsche Börse AG makes the following disclosure in accordance with sections 289a sentence 1 and 315a sentence 1 of the German Commercial Code (HGB) as at 31 December 2023:

The share capital of Deutsche Börse AG amounted to  $\in$ 190.0 million on the above-mentioned reporting date and was composed of 190 million no-par value registered shares. There are no other classes of shares besides these ordinary shares.

The share capital has been contingently increased by up to  $\in 17.8$  million by issuing up to 17.8 million no-par value registered shares (contingent capital 2019). The contingent capital increase will only be implemented to the extent that holders of convertible bonds or of warrants attaching to bonds with warrants issued by the company or by a Group company in the period until 7 May 2024 on the basis of the authorisation granted to the Executive Board by resolution of the Annual General Meeting of 8 May 2019 on Item 8 (b) of the agenda exercise their conversion or option rights, that they meet their conversion or option obligations, or that shares are tendered, and no other means are used to settle such rights or obligations. More details can be found in Article 4 (7) of the Articles of Association of Deutsche Börse AG.

The Executive Board is only aware of those restrictions on voting rights that arise from Aktiengesetz (AktG, German Stock Corporation Act). Those shares affected by section 136 AktG are therefore excluded from voting rights. Furthermore, shares held by Deutsche Börse AG as treasury shares are exempted from the exercise of any rights according to section 71b AktG.

Under the Wertpapierhandelsgesetz (WpHG, German Securities Trading Act), any investor whose shareholding reaches, exceeds or falls below specified voting right thresholds as a result of purchase, sale or any other transaction is required to notify the company and Bundesanstalt für Finanzdienstleistungsaufsicht (BaFin, German Federal Financial Supervisory Authority). The lowest threshold for this disclosure requirement is 3 per cent. Deutsche Börse AG is not aware of any direct or indirect equity interests in its capital exceeding 10 per cent of the voting rights.

There are no shares with special provisions granting the holder control rights.

Employees holding shares in Deutsche Börse AG exercise their rights in the same way as other shareholders in accordance with the statutory provisions and the Articles of Association.

Members of the Executive Board are appointed and dismissed in accordance with sections 84 and 85 AktG and with Article 6 of the Articles of Association of Deutsche Börse AG. Amendments to the Articles of Association of Deutsche Börse AG are adopted by resolution of the Annual General Meeting in accordance with section 119 (1) No. 6 AktG. Under Article 12 (4) of the Articles of Association of Deutsche Börse AG, the Supervisory Board has the power to make changes to the Articles of Association that relate to the wording only. In accordance with Article 18 (1) of the Articles of Association of Deutsche Börse AG, resolutions of the Annual General Meeting are passed by a simple majority of the votes cast, unless otherwise required by the Aktiengesetz. Insofar as AktG additionally prescribes a majority of the share capital represented at the time of a resolution, a simple majority of the share capital represented is sufficient where this is legally permissible.

#### Combined management report

- Deutsche Börse: Fundamental information about the Group Strategy and steering parameters Economic situation Risk report Report on opportunities Report on expected developments Report on post-balance sheet date events Corporate governance statement Deutsche Börse AG
- (notes based on HGB)
- Takeover-related disclosures

#### Consolidated financial statements/notes

Remuneration report

Further information

Subject to the approval of the Supervisory Board, the Executive Board is authorised to increase the share capital by up to a total of  $\in$ 19.0 million on one or more occasions in the period up to 18 May 2026 by issuing new no-par value registered shares in exchange for cash and/or non-cash contributions (authorised capital I). Shareholders must be granted pre-emptive rights. However, subject to approval by the Supervisory Board, the Executive Board may exclude shareholders' pre-emptive rights with respect to fractional amounts. However, according to the authorisation, the Executive Board may only exclude shareholders' pre-emptive rights if the total number of shares that are issued during the term of authorisation and that exclude shareholders' pre-emptive rights does not exceed 10 per cent of the share capital. Full authorisation, and particularly the conditions under which shareholders' pre-emptive rights can be excluded, is derived from Article 4 (3) of the Articles of Association of Deutsche Börse AG.

The Executive Board is also authorised to increase the share capital by up to a total of €19.0 million on one or more occasions in the period up to 18 May 2025. subject to the approval of the Supervisory Board, by issuing new no-par value registered shares against cash and/or non-cash contributions (authorised capital II). Shareholders must be granted pre-emptive rights, which the Executive Board can exclude in certain cases, subject to the approval of the Supervisory Board in each case. The Executive Board is authorised to exclude shareholders' pre-emptive rights: (1) in the case of cash capital increases, provided that the issue price of the new shares is not significantly lower than the quoted price, and the total number of shares issued under exclusion of shareholders' pre-emptive rights does not exceed 10 per cent of the share capital; (2) in the case of physical capital increases in exchange for non-cash contributions for the purpose of acquiring companies, parts of companies, interests in companies or other assets; or (3) with respect to fractional amounts. However, according to the authorisation, the Executive Board may only exclude shareholders' pre-emptive rights if the total number of shares that are issued during the term of authorisation and that exclude shareholders' pre-emptive rights does not exceed 10 per cent of the share capital. Full authorisation, and particularly the conditions under which shareholders' pre-emptive rights can be excluded, is derived from Article 4 (4) of the Articles of Association of Deutsche Börse AG.

In addition, the Executive Board is authorised to increase the share capital by up to a total of  $\notin$ 19.0 million on one or more occasions in the period up to 18 May 2024, subject to the approval of the Supervisory Board, by issuing new no-par value registered shares in exchange for cash contributions (authorised capital III). Shareholders must be granted pre-emptive rights, which the Executive Board can exclude, subject to the approval of the Supervisory Board, only for fractional amounts. However, according to the authorisation, the Executive Board may only exclude shareholders' pre-emptive rights if the total number of shares that are issued during the term of authorisation and that exclude shareholders' pre-emptive rights does not exceed 10 per cent of the share capital. The exact content of this authorisation is derived from Article 4 (5) of the Articles of Association of Deutsche Börse AG.

Subject to the approval of the Supervisory Board, the Executive Board is also authorised to increase the share capital by up to a total of  $\in$ 19.0 million on one or more occasions in the period up to 17 May 2027 by issuing new nopar value registered shares in exchange for cash and/or non-cash contributions (authorised capital IV). Shareholders must be granted pre-emptive rights unless the Executive Board makes use of the authorisation granted to it to exclude such rights, subject to the approval of the Supervisory Board. The Executive Board is authorised to exclude shareholders' pre-emptive rights for fractional amounts with the approval of the Supervisory Board. According to the authorisation, the Executive Board may only exclude shareholders' pre-emptive rights if the total number of shares that are issued during the term of authorisation and that exclude shareholders' pre-emptive rights does not exceed 10 per cent of the share capital. The full authorisation is derived from Article 4 (6) of the Articles of Association of Deutsche Börse AG.

#### Combined management report

Deutsche Börse: Fundamental information about the Group Strategy and steering parameters Economic situation Risk report Report on opportunities Report on opportunities Report on post-balance sheet date events Corporate governance statement Deutsche Börse AG (notes based on HGB) Takeover-related disclosures

Remuneration report

Consolidated financial statements/notes

Further information

The Executive Board is authorised to purchase treasury shares up to 10 per cent of the share capital. However, the acquired shares, together with any treasury shares acquired for other reasons that are held by the company or attributed to it in accordance with sections 71a et seq. AktG, may at no time exceed 10 per cent of the company's share capital. The authorisation to acquire treasury shares is valid until 7 May 2024 and may be exercised by the company in full or in part on one or more occasions. However, it may also be exercised by dependent companies, by companies in which Deutsche Börse AG holds a majority interest or by third parties on its or their behalf. The Executive Board may elect to acquire the shares: (1) on the stock exchange; (2) via a public tender offer addressed to all shareholders or via a public request for offers of sale addressed to the company's shareholders; (3) by issuing tender rights to shareholders; or (4) using derivatives (put options, call options, forward purchases or a combination of put options, call options and forward purchases). The full and exact wording of the authorisation to acquire treasury shares, and particularly the permissible uses to which the shares may be put, can be found in items 6 and 7 of the agenda for the Annual General Meeting held on 8 May 2019.

The following material agreements of the company are subject to a change-ofcontrol clause following a takeover bid:

• On 21 March 2023, Deutsche Börse AG and its subsidiary Clearstream Banking S.A. entered into a facility agreement with a banking syndicate for a working capital credit totalling up to €750.0 million. If there is a change of control, the credit relationship between Deutsche Börse AG and the lenders can be reviewed in negotiations within a period of no more than 60 days. In this process, each lender has the right, at its own discretion, to terminate its credit commitment and demand partial or full repayment of the amounts owing to it. A change of control occurs if Deutsche Börse AG no longer directly or indirectly holds the majority of Clearstream Banking S.A. or if a person or a group of persons acting in concert acquires more than 50 per cent of the voting shares of Deutsche Börse AG.

- Under the terms of Deutsche Börse AG's €600.0 million fixed-rate bond issue 2020/2047 (hybrid bond), and the terms of Deutsche Börse AG's €500.0 million fixed-rated bond issue 2022/2048, Deutsche Börse AG has a termination right in the event of a change of control (as defined in the terms of the bond), which, if exercised, entitles Deutsche Börse AG to redeem the bonds at par, plus accrued interest. If Deutsche Börse AG does not exercise this termination right, the affected bonds' coupon will increase by an additional 500 basis points per annum. A change of control occurs if a person or a group of persons acting in concert, or third parties acting on their behalf, has or have acquired more than 50 per cent of the shares of Deutsche Börse AG or the number of Deutsche Börse AG shares required to exercise more than 50 per cent of the voting rights at Annual General Meetings of Deutsche Börse AG. In addition, the relevant bond terms require that the change of control must adversely affect the long-term rating given to Deutsche Börse AG by Moody's Investors Services, Inc., S&P Global Ratings or Fitch Ratings Limited. Further details can be found in the applicable bond terms.
- According to the terms of Deutsche Börse AG's €500.0 million fixed-rate bond issue 2015/2025, the terms of Deutsche Börse AG's €600.0 million fixed-rate bond issue 2018/2028, the terms of Deutsche Börse AG's €500.0 million fixed-rate bond issue 2021/2026, the terms of Deutsche Börse AG's €500.0 million fixed-rate bond issue 2021/2031, the terms of Deutsche Börse AG's €600.0 million fixed-rate bond issue 2022/2032, the terms of Deutsche Börse AG's €1.000.0 million fixed-rate bond issue 2023/2026. the terms of Deutsche Börse AG's €750.0 million fixed-rate bond issue 2023/2029 and the terms of Deutsche Börse AG's €1.250.0 million fixedrate bond issue 2023/2033, the holders of the respective bonds have a termination right in the event of a change of control (as defined in the terms of the bond). If these termination rights are exercised, the bonds are repayable at par plus any accrued interest. A change of control occurs if a person or a group of persons acting in concert, or third parties acting on their behalf, has or have acquired more than 50 per cent of the shares of Deutsche Börse AG or the number of Deutsche Börse AG shares required to exercise more than

#### Combined management report

Deutsche Börse:

- Fundamental information about the Group
- Strategy and steering parameters
- Economic situation

Risk report

- Report on opportunities
- Report on expected developments
- Report on post-balance sheet date events
- Corporate governance statement
- Deutsche Börse AG

(notes based on HGB)

Takeover-related disclosures

Consolidated financial statements/notes

Remuneration report

Further information

50 per cent of the voting rights at Annual General Meetings of Deutsche Börse AG. In addition, the respective bond terms require that the change of control must adversely affect the rating given to one of the preferential unsecured debt instruments of Deutsche Börse AG by Moody's Investors Services, Inc., S&P Global Ratings or Fitch Ratings Limited. Further details can be found in the applicable bond terms.

Combined management report

Consolidated financial statements/notes

Remuneration report

Further information Acknowledgements/Contact/ Registered trademarks Financial calendar

### Acknowledgements

Published by Deutsche Börse AG 60485 Frankfurt am Main Germany www.deutsche-boerse.com

**Concept and layout** Deutsche Börse AG, Frankfurt am Main Kirchhoff Consult AG, Hamburg

**Cover** Deutsche Börse AG, Frankfurt am Main

Publication date 15 March 2024

The German version of this report is legally binding. The company cannot be held responsible for any misunder-standing or misinterpretation arising from this translation.

Reproduction – in total or in part – only with the written permission of the publisher We would like to thank all colleagues and service providers who participated in the compilation of this report for their friendly support.

#### Publications service

The annual report 2023 is both available in German and English.

The annual report 2023 of Deutsche Börse Group is available as pdf on the internet: www.deutsche-boerse.com/annual \_ report

### Contact

Investor Relations E-Mail ir@deutsche-boerse.com Phone +49 69 21111670 www.deutsche-boerse.com/ir e

Group ESG Strategy E-Mail group-sustainability@deutsche-boerse.com www.deutsche-boerse.com/dbg-en/responsibility/sustainability

Financial Accounting & ControllingE-Mailcorporate.report@deutsche-boerse.com

### **Registered trademarks**

www.deutsche-boerse.com/dbg-en/meta/disclaimer